# ARIES [HOMEGROW | SINGLE TIER]

### YOU ASKED, FOHSE DELIVERED.

Our A3i model is the most powerful commercial LED grow light the world has ever seen ...now scaled down for the home grow as The Aries. The demand among the home grow community for Fohse fixtures has been tremendous. We're pleased to offer a powerful and efficient solution to all those who grow on their own.

#### <u>ARIES</u>

640W PPE\* 2.55-2.63 μmol/J <sup>\*Lense On</sup> PPF\* 1755 μmol/s



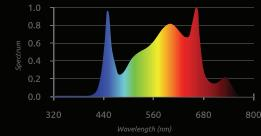
# ARIES [640W]

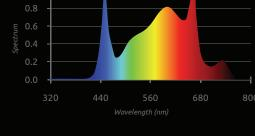
PPE\* **2.55-2.63** µmol/J PPF\* **IP RATING** 1755 IP67 µmol/s

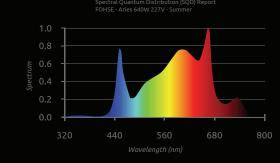
FIXTURE SPECS	
LED Type	Samsung 301D+San'an 3535 660nm+San'an 730nm
Consumption Wattage at 100% Power	640
Maximum BTU Output	2182
Input Voltage Options	Low Voltage 120 - 277
	High Voltage 250 - 480
Max Ambient Air Operating Temp	104°F
Dimensions	32" x 33" x 4"
Weight	44 lbs.

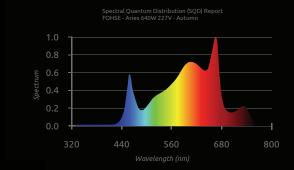


Spectral Quantum Distribution (SQD) Report FOHSE - Aries 640W 227V - Spring









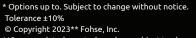
## SCAN TO RECEIVE A CUSTOM LIGHT PLAN



SPRING

SUMMER

UTUMN



\*\*Specs updated quarterly and are subject to change

