

Codesmith Los Angeles Full-Stack Software Development

CIRR Outcomes Report H2 2019 Graduates Included in Report: **62**

How many students graduated on-time? 91.2%

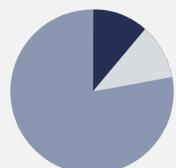
How many students graduated within 150% of program length? 94.1%

What were the employment results for graduates?

180 Days After Completion







8.1% Not Seeking In-Field Employment

0.0% Employed out-of-field0.0% Continuing to higher education8.2% Not Seeking a Job

11.3% Still Seeking a Job In-Field

What median pay rate do graduates earn? \$115,000

180 Days After Completion

Under	\$100K -	\$110K -	\$120K -	\$130K -	Over
\$100K	\$110K	\$120K	\$130K	\$140K	\$140K
21.4%	19.0%	11.9%	21.4%	11.9%	

What percentage of job obtainers reported salaries?

98.3%

What were the most frequent job titles for graduates?

53.2% Software Engineer

10.6% Front-End Developer

8.5% Senior Software Engineer

6.4% Software Developer

2.1% Associate Software Engineer



Codesmith Los Angeles

Full-Stack Software Development CIRR Outcomes Report H2 2019

Report Information				
School Name		Codesmith		
Campus Location		Los Angeles		
Program Name		Full-Stack Software Development		
Reporting Period		7/1/2019	12/31/2019	
Published Course Length (in days, including weekends and holidays)		100		
Graduates Included in Report		62		
One direction Dominion with				

Graduation Requirements

- * Complete all course modules
- * Complete final project
- * Meet with career services counselor

* Attend 2 school-sponsored career events during course		
Graduation Data How many students graduate within 100% of published program length (on-time)?	01	20/_
How many students graduate within 150% of published program length	91.2% 94.1%	
Job Seekers	94.	1 70
How many students intended to seek in-field employment within 180 days of graduating?	96	.9%
How many students find not intend to seek in-field employment (returning to previous employer,		
no work authorization, continuing to further education, or self-enrichment)?	3.1%	
Employment Results	90 days	180 days
1. Employed in-field	39.3%	80.6%
1A. Full-time employee (30+ hours/week, 6+ months)	34.4%	75.8%
1B. Full-time apprenticeship, internship, or contract position (30+ hours/week, 3-6 months)	0.0%	0.0%
1C. Short-term contract, part-time position, freelance, or unknown length	3.3%	3.2%
1D. Started a new company or venture after graduation	1.6%	1.6%
2. Not seeking in-field employment	8.2%	8.1%
2A. Employed out-of-field	0.0%	0.0%
2B. Continuing to higher education	0.0%	0.0%
2C. Not seeking a job for health, family, or personal reasons	8.2%	8.1%
3. Still seeking a job in-field	52.5%	11.3%
4. Could not contact	0.0%	0.0%
Hired by School	0.0%	0.0%
What is the median annual base salary of graduates?	\$120,000	\$115,000
Under \$100,000	5.0%	21.4%
\$100,000-\$110,000	15.0%	19.0%
\$110,000-\$120,000	15.0%	11.9%
\$120,000-\$130,000	30.0%	21.4%
\$130,000-\$140,000	15.0%	11.9%
Over \$140,000	20.0%	14.3%
Percentage of job obtainers who reported salaries	98.3%	98.3%
What were the most frequent job titles for graduates?		
Software Engineer	53.2%	
Frontend Developer	10.6%	
Senior Software Engineer	8.5%	
Software Developer	6.4%	
Associate Software Engineer	2.1%	
The pink boxes represent the "canonical" number, which must be the most prominent number a school uses	in its advertising.	



INDEPENDENT ACCOUNTANT'S REPORT

To the Management of Codesmith, LLC

We have examined management of Codesmith, LLC's ("Codesmith") assertion that the accompanying schedule of Codesmith's data (LA campus) as related to the accompanying schedule Student Organization and Post-Graduation Employment Outcomes for the period between July 1, 2019 and December 31, 2019 is accurate and complete. Codesmith, LLC's management is responsible for its assertion. Our responsibility is to express an opinion on management's assertion based on our examination.

Our examination was conducted in accordance with attestation standards established by the American Institute of Certified Public Accountants. Those standards require that we plan and perform the examination to obtain reasonable assurance about whether management's assertion is fairly stated, in all material respects. An examination involves performing procedures to obtain evidence about management's assertion. The nature, timing, and extent of the procedures selected depend on our judgment, including an assessment of the risks of material misstatement of management's assertion, whether due to fraud or error. We believe that the evidence we obtained is sufficient and appropriate to provide a reasonable basis for our opinion.

- Inquiries of Codesmith's Management about the existence of any changes which could modify the understanding made last reporting period (July 1, 2019 - December 31, 2019) regarding the Program itself and Student Graduation and Post-Graduation Employment outcomes.
- 2) Obtaining student and course related data (Enrollment in cohorts based on the Published Course Length, graduation dates, rates, and post-graduation employment outcomes).
- 3) Examination and analysis of the aforementioned data through various means including but not limited to:
 - a) Testing reported numbers and other data types for reasonableness.
 - b) Ensuring that reported figures on spreadsheets used to build the CIRR report conform to books and Financial Statements which were subject to a CPA review. For example, matching the number of students reported on CIRR related spreadsheets to the number of students derived from tuition earned on books (split by cohort number) through which the completeness and existence assertions are satisfied.
 - c) Verifying that the number of graduates included in the report relate to the reporting period (July 1, 2019 December 31, 2019).
 - d) Verifying the number of graduates who reported salary and employer information.



To the Management of Codesmith, LLC Page 2

- e) Direct request of confirmation from Graduates regarding Employment outcomes and observation of LinkedIn profiles (the population was divided based on reported Salary quartiles, parameters were linked to stats which make up the report and students with salaries falling in a range determined to significantly affect stats whether directly or indirectly were included in sample).
- f) Calculation of the rate of graduates who completed the Course within 100% or 150% of the published course length of 92 days.
- g) Calculating Employment rates based on the number of students who accepted offers of employment within 90 and 180 days of graduation.

Bank, Finley White & Co.

h) Verifying student employment classification with respect to category and salary range.

In our opinion, management's assertion that the accompanying schedule of Codesmith's data (LA campus) as related to the accompanying schedule of Student Organization and Post-Graduation Employment Outcomes for the period between July 1, 2019 and December 31, 2019 is accurate, complete, and is fairly stated, in all material respects.

College Park, Georgia August 31, 2020



Codesmith New York City Full-Stack Software Development

CIRR Outcomes Report H2 2019

Graduates Included in Report: 68

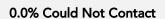
How many students graduated on-time? 92.1%

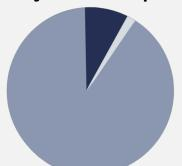
How many students graduated within 150% of program length? 93.4%

What were the employment results for graduates?

180 Days After Completion







1.5% Not Seeking In-Field Employment

0.0% Employed out-of-field 0.0% Continuing to higher education

1.5% Not Seeking a Job

11.8% Still Seeking a Job In-Field

What median pay rate do graduates earn? \$120,000

180 Days After Completion

Under	\$110K -	\$120K -	\$130K -	\$140K -	Over
\$110K	\$120K	\$130K	\$140K	\$150K	\$150K
24.6%	15.8%	15.8%	12.3%	14.0%	

What percentage of job obtainers reported salaries?

98.3%

What were the most frequent job titles for graduates?

43.1% Software Engineer

17.2% Front-End Engineer

13.8% Senior Software Engineer

10.3% Full-Stack Developer

1.7% Render Tier Engineer



Codesmith New York City

Full-Stack Software Development CIRR Outcomes Report H2 2019

Report Information			
School Name	Code	smith	
Campus Location	New York City		
Program Name	Full-Stack Software Developme		
Reporting Period	7/1/2019	12/31/2019	
Published Course Length (in days, including weekends and holidays)		00	
Graduates Included in Report	6	i8	
Graduation Requirements			
* Complete all course modules			
* Complete final project			
* Meet with career services counselor			
* Attend 2 school-sponsored career events during course			
Graduation Data			
How many students graduate within 100% of published program length (on-time)?	92.	.1%	
How many students graduate within 150% of published program length	93.	4%	
Job Seekers			
How many students intended to seek in-field employment within 180 days of graduating?	95.	8%	
How many students did not intend to seek in-field employment (returning to previous employer, no work authorization, continuing to further education, or self-enrichment)?	4.2%		
Employment Results	90 days	180 days	
1. Employed in-field	61.8%	86.8%	
1A. Full-time employee (30+ hours/week, 6+ months)	57.4%	82.4%	
1B. Full-time apprenticeship, internship, or contract position (30+ hours/week, 3-6 months)	0.0%	0.0%	
1C. Short-term contract, part-time position, freelance, or unknown length	2.9%	2.9%	
1D. Started a new company or venture after graduation	1.5%	1.5%	
2. Not seeking in-field employment	1.5%	1.5%	
2A. Employed out-of-field	0.0%	0.0%	
2B. Continuing to higher education	0.0%	0.0%	
2C. Not seeking a job for health, family, or personal reasons	1.5%	1.5%	
3. Still seeking a job in-field	36.8%	11.8%	
4. Could not contact	0.0%	0.0%	
Hired by School	2.9%	4.4%	
What is the median annual base salary of graduates?	\$120,000	\$120,000	
Under \$110,000	23.7%	24.6%	
\$110,000-\$120,000	18.4%	15.8%	
\$120,000-\$130,000	10.5%	15.8%	
\$130,000-\$140,000	15.8%	12.3%	
\$140,000-\$150,000	18.4%	14.0%	
Over \$150,000	13.2%	17.5%	
Percentage of job obtainers who reported salaries	97.4%	98.3%	
What were the most frequent job titles for graduates?			
Software Engineer		.1%	
Front-End Engineer	17.2%		
Senior Software Engineer	13.8%		
Full-Stack Developer		.3%	
		7%	

The pink boxes represent the "canonical" number, which must be the most prominent number a school uses in its advertising.



INDEPENDENT ACCOUNTANT'S REPORT

To the Management of Codesmith, LLC

We have examined management of Codesmith, LLC's ("Codesmith") assertion that the accompanying schedule of Codesmith's data (NY campus) as related to the accompanying schedule Student Organization and Post-Graduation Employment Outcomes for the period between July 1, 2019 and December 31, 2019 is accurate and complete. Codesmith, LLC's management is responsible for its assertion. Our responsibility is to express an opinion on management's assertion based on our examination.

Our examination was conducted in accordance with attestation standards established by the American Institute of Certified Public Accountants. Those standards require that we plan and perform the examination to obtain reasonable assurance about whether management's assertion is fairly stated, in all material respects. An examination involves performing procedures to obtain evidence about management's assertion. The nature, timing, and extent of the procedures selected depend on our judgment, including an assessment of the risks of material misstatement of management's assertion, whether due to fraud or error. We believe that the evidence we obtained is sufficient and appropriate to provide a reasonable basis for our opinion.

- Inquiries of Codesmith's Management about the existence of any changes which could modify the understanding made last reporting period (July 1, 2019 - December 31, 2019) regarding the Program itself and Student Graduation and Post-Graduation Employment outcomes.
- 2) Obtaining student and course related data (Enrollment in cohorts based on the Published Course Length, graduation dates, rates, and post-graduation employment outcomes).
- 3) Examination and analysis of the aforementioned data through various means including but not limited to:
 - a) Testing reported numbers and other data types for reasonableness.
 - b) Ensuring that reported figures on spreadsheets used to build the CIRR report conform to books and Financial Statements which were subject to a CPA review. For example, matching the number of students reported on CIRR related spreadsheets to the number of students derived from tuition earned on books (split by cohort number) through which the completeness and existence assertions are satisfied.
 - c) Verifying that the number of graduates included in the report relate to the reporting period (July 1, 2019 December 31, 2019).
 - d) Verifying the number of graduates who reported salary and employer information.



To the Management of Codesmith, LLC Page 2

- e) Direct request of confirmation from Graduates regarding Employment outcomes and observation of LinkedIn profiles (the population was divided based on reported Salary quartiles, parameters were linked to stats which make up the report and students with salaries falling in a range determined to significantly affect stats whether directly or indirectly were included in sample).
- f) Calculation of the rate of graduates who completed the Course within 100% or 150% of the published course length of 92 days.
- g) Calculating Employment rates based on the number of students who accepted offers of employment within 90 and 180 days of graduation.

Bank, Finley White & Co.

h) Verifying student employment classification with respect to category and salary range.

In our opinion, management's assertion that the accompanying schedule of Codesmith's data (NY campus) as related to the accompanying schedule of Student Organization and Post-Graduation Employment Outcomes for the period between July 1, 2019 and December 31, 2019 is accurate, complete, and is fairly stated, in all material respects.

College Park, Georgia August 31, 2020