# iBoxx iTraxx Europe Bond Index roll commentary

#### September 2021

### Summary

- The iBoxx iTraxx Europe Bond Index rolled on Monday 20 September 2021
- The index rolls twice a year in March and September, mirroring the roll of the iTraxx Europe CDS index
- The roll increased the maturity, duration, yield and spread of both the index and the Tabula iTraxx IG Bond UCITS ETF ("TTRX"), which tracks the index
- TTRX has performed well over the last 30 days relative to broad IG ETFs, outperforming during the recent volatility and delivering a smaller discount to NAV versus its peers

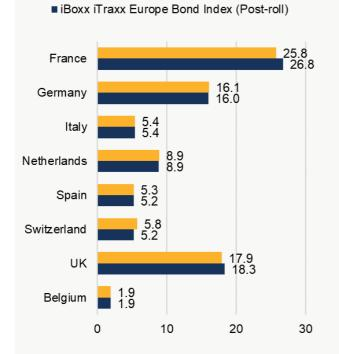
## S36 iTraxx Europe (Main) constituent changes

| ADDITIONS |                     | REMOVALS       |                    |
|-----------|---------------------|----------------|--------------------|
| EnBW      | Energy              | Wolters Kluwer | TMT                |
| Philips   | Consumers           | Telia Company  | TMT                |
| Thales    | Autos & Industrials | Deutsche Post  | Auto & Industrials |
|           |                     |                |                    |

Source: IHS Markit.

Country of risk (%)

## iBoxx iTraxx Europe Bond Index comparison

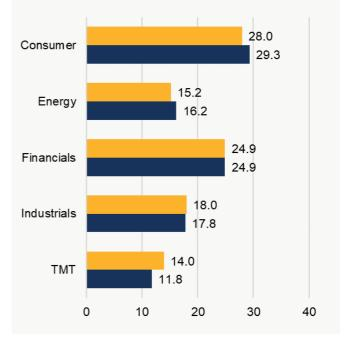


iBoxx iTraxx Europe Bond Index (Pre-roll)

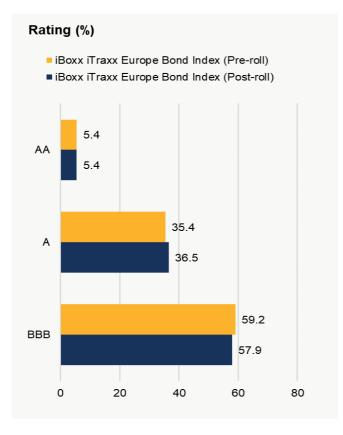
#### Sector of risk (%)

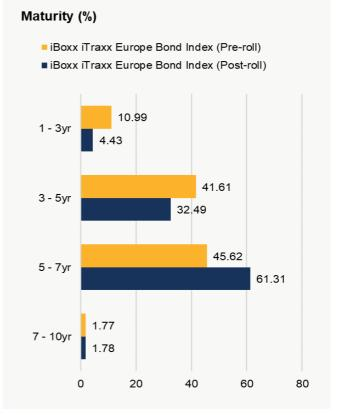
iBoxx iTraxx Europe Bond Index (Pre-roll)

■ iBoxx iTraxx Europe Bond Index (Post-roll)



TABULA





Source: Tabula, Bloomberg as at 22 September 2021

## **Key statistics**

|  | Number of | Number   | Average  | Average  | Yield to |
|--|-----------|----------|----------|----------|----------|
|  | issuers   | of bonds | maturity | duration | maturity |
| iBoxx iTraxx Europe Bond Index (pre-roll)  | 112       | 274      | 4.75yrs  | 4.51yrs  | 0.09%    |
| TTRX (pre-roll)                            | 104       | 145      | 4.73yrs  | 4.48yrs  | 0.10%    |
| iBoxx iTraxx Europe Bond Index (post-roll) | 112       | 277      | 5.24yrs  | 4.98yrs  | 0.12%    |
| TTRX (post-roll)                           | 110       | 148      | 5.14yrs  | 4.86yrs  | 0.12%    |

The iTraxx Europe indices are represented by the iBoxx iTraxx European Bond Index. Pre-roll values are calculated as at 17 of September 2021. Post-roll values are calculated as at 22 September 2021.

## The index

The difference in the index composition between S35 and S36 has increased the number of bonds by 3.

There was a decrease in exposure to:

- TMT fell to 11.8% from 14.0%
- Industrials fell to 17.8% from 18.0%

There was an increase in exposure to:

- Consumer that rose to 29.3% from 28.0%
- Energy that rose to 16.2% from 15.2%

## The fund

The "Roll" was executed accurately and with minimal tracking vs the iBoxx index.

The fund exhibited 2.5bps of tracking difference vs the index. This was within the expected levels of tracking difference for the Roll.

3 issuers were added and 3 were removed, as well as a number of short dated bonds being sold that didn't meet the benchmark criteria.

Source: Tabula, as of 30 September 2021

## About Tabula

Tabula is an ETF provider focused on passive fixed income. Tabula is based in London and offers Irish domiciled UCITS funds to European investors, mainly in the form of ETFs. Tabula recognises that the trend toward passive investing, which has transformed equity investing in the past two decades, has only just begun in fixed income.

### **Contact us**

#### **Tabula Investment Management**

55 Strand, London WC2N 5LR

 Phone
 +44 20 3909 4700

 Email
 IR@tabulaim.com

tabulaim.com

## Important information

This document is issued by Tabula Investment Management Limited ("Tabula"), authorised and regulated by the Financial Conduct Authority ("FCA"). Tabula is a private limited company registered in England and Wales (Registered no. 11286661). Registered address: 10 Norwich Street, London, EC4A 1BD. Business address: 55 Strand, London WC2N 5LR. The Tabula Tabula funds referenced in this document are open-ended investment funds with variable capital having segregated liability between their funds organised under the laws of Ireland and authorised by the Central Bank of Ireland. This material is for distribution to Professional Clients (as defined by the FCA or MiFID Rules) and Qualified Investors only and should not be relied upon by any other persons. Tabula has not considered the suitability of this investment against your individual needs and risk tolerance. The data displayed provides summary information, any decision to invest must be based solely on the information contained in the Fund's Prospectus, Key Investor Information Document and the latest half-yearly report and unaudited accounts and/or annual report and audited accounts, when available, free from your broker, financial adviser or Tabula. It is the responsibility of every person reading this document to satisfy himself as to the full observance of the laws of any relevant country, including obtaining any government or other consent which may be required or observing any other formality which needs to be observed in that country and which might be relevant to the subscription, purchase, holding, exchange, redemption or disposal of any investments. No provider of information presented here, including index and ratings information is liable for damages or losses of any type arising from use of their information nor breach of such legislation or for any losses relating to the accuracy, completeness or use of information in this communication, including consequential loss. No warranty of accuracy is given and no liability in respect of any error or omission is accepted. No sale will be made in any jurisdiction in which the offer, solicitation, or sale is not authorised or to any person to whom it is unlawful to make the offer, solicitation or sale. This document does not constitute an offer to sell or solicitation of an offer to buy interests in any product and may not be used to make such an offer. The information contained in this document, especially as regards portfolio construction/parameter-type information, reflects the current thinking of Tabula and may be changed or modified in response to its perception of changing market conditions, or otherwise, without further notice to you. Accordingly, the information herein, in respect of investment products and services, should be considered indicative of Tabula's current opinion and should not be relied on in making any investment decisions. This document is not, and under no circumstances is to be construed as an advertisement or any other step in furtherance of a public offering of shares in the United States or Canada. This document is not aimed at persons who are resident in the United States, Canada or any province or territory thereof, where the Fund/securities are not authorised or registered for distribution and where no prospectus has been filed with any securities commission or regulatory authority. The Funds/securities may not be acquired or owned by, or acquired with the assets of, an ERISA Plan. Investment in the products mentioned in this document may not be suitable for all investors. Past performance is not a guide to future performance and should not be the sole factor of consideration when selecting a product. The price of the investments may go up or down and the investor may not get back the amount invested. Your income is not fixed and may fluctuate. The value of investments involving exposure to foreign currencies can be affected by exchange rate movements. We remind you that the levels and bases of, and reliefs from, taxation can change. In respect of the products mentioned this document is intended for information purposes only and does not constitute investment advice or an offer to sell or a solicitation of an offer to buy the securities described within.

Benchmark source: the iBoxx iTraxx Europe Bond Index referenced herein is the property of Markit Indices Limited and used under license.

© 2021 Tabula Investment Management Limited®