

Tabula Global IG Credit Curve Steepener UCITS ETF (EUR) - Accumulating | TCRS

Passive exposure to investment grade credit curve steepness in the US and Europe

NAV: EUR106.495
Fund assets: EUR19.9m
Group assets: US\$870.2m

Index information

| Index: | iTraxx-CDX IG Global Credit Steepener Index |
|-------------------------|--|
| Index provider: | S&P Global (IHS Markit) |
| Bloomberg index ticker: | ITXCDXST Index |

Fund information

| Ongoing charge: | 0.40% | | | |
|--------------------------------------|---|--|--|--|
| | 0.40% | | | |
| Replication: | Direct | | | |
| Issuer: | Tabula ICAV | | | |
| Investment manager: | Tabula Investment Management Ltd | | | |
| Administration: | HSBC Securities Services (Ireland) DAC | | | |
| Custody: | HSBC Continental Europe, Dublin Branch | | | |
| Fund inception: | 18 August 2020 | | | |
| Share class inception: | 18 August 2020 | | | |
| Income treatment: | Accumulating | | | |
| Domicile: | Ireland | | | |
| Base currency: | EUR | | | |
| Share class currency: | EUR | | | |
| ISIN: | IE00BMQ5Y557 | | | |
| SFDR Classification: | Article 6 | | | |
| UK distributor/ reporting status: | Yes | | | |
| ISA & SIPP eligible: | Yes | | | |
| Registered countries: | AT, CH, DE, DK, ES, FI, FR, IT, IE, LU, NL, NO, PT, SE, UK | | | |



Capital is at risk. The value of your investment may go down as well as up and you may not get back the amount you invested. Investors should read the key risks section of this document, Key Investor Information Document and Prospectus prior to investing.

Investment objective

The Tabula Global IG Credit Curve Steepener UCITS ETF (EUR) - Accumulating aims to track the iTraxx-CDX IG Global Credit Steepener Index (ITXCDXST Index), less fees and expenses.

About the index

The ITXCDXST Index provides exposure to credit curve steepness in North American and European Investment Grade CDS markets. The index tracks the return of taking equal positions on CDS indices by selling 5y protection and buying 10y protection:

- 50% iTraxx Europe 5y and 10y (125 investment grade entities, equally weighted)
- 50% CDX IG 5y and 10y (125 investment grade entities, equally weighted)

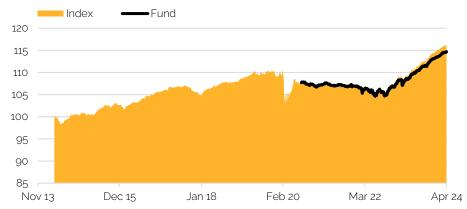
The Index is rebalanced monthly to maintain an approximate 3:1 market exposure to the short Onthe-Run 10 Year Index CDS position where the weight of the long On-the-Run 5 Year Index CDS position is determined to offset the credit sensitivity of the 10 Year position. Interest accrued on the notional cash amount makes up the remainder of the index value. Interest accrues at a rate equal to €STR - 0.07% (subject to change).

A detailed methodology is available in the documents section of tabulaim.com

Investment process

The ETF aims to directly replicate the index composition via CDS index positions and cash collateral (typically investment grade European sovereign bonds with maturity <12 months). To minimise counterparty risk, CDS trades are executed through regulated brokers and centrally cleared.

Performance



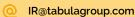
| | Mar 19 - Mar 20 | Mar 20 - Mar 21 | Mar 21 - Mar 22 | Mar 22 - Mar 23 | Mar 23 - Mar 24 |
|--------------------|-----------------|-----------------|-----------------|-----------------|-----------------|
| Fund (after fees): | n/a | n/a | -1.4% | 1.7% | 6.0% |
| ITXCDXST Index: | -3.8% | 2.7% | -1.2% | 2.1% | 6.6% |

| | YTD | 1m | 19 | 3y (ann.) | 5y (ann.) | Since share class inception | Vol | Sharpe ratio |
|---------------------------|------|------|------|-----------|-----------|-----------------------------|------|-----------------|
| Share class (after fees): | 1.4% | 0.2% | 5.7% | 2.2% | n/a | 1.7% | n/a | n/a |
| ITXCDXST Index: | 1.6% | 0.3% | 6.4% | 2.7% | 1.2% | 8.0% | 3.0% | 0.18 |

Data: Tabula IM/S&P Global, 30 April 2024. Volatility and Sharpe ratio are calculated over five years and includes Parent Index data if historic Fund Index data is not available. Fund represents the base currency Share Class. Performance is shown where more than 12-months track record is available net of fees and on a total returns basis.

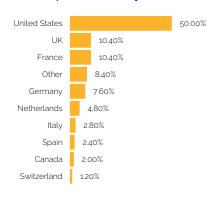
The figures shown relate to past performance. Past performance is not a reliable indicator of future results.



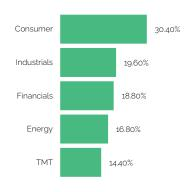


Fund composition

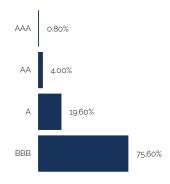
Credit exposure - country



Credit exposure - sector



Credit exposure - rating



For fund holdings, please visit tabulaim.com

Data: Tabula IM/Bloomberg, 01 May 2024.

There is no guarantee that the yield stated will be achieved

Key metrics

| iTraxx Europe ratio: | 50% |
|--------------------------------|----------|
| CDX IG ratio: | 50% |
| CDS component carry: | 0.88% |
| Spread steepening sensitivity: | 23.98bps |
| Yield to maturity (EUR): | 4.67% |

Share class information

| Exchange: | Xetra | BX Swiss |
|-------------------|--------------------------|-----------------------|
| Trading hours: | 0800 to 1730 (Frankfurt) | 0900 to 1730 (Zurich) |
| Trading currency: | EUR | EUR |
| Exchange ticker: | TCRS | TCRS |
| Bloomberg ticker: | TCRS GY | TCRS SW |
| RIC: | TCRS.DE | TCRS.S |
| SEDOL/VALOR: | BMQ5Y55 | 56748164 |
| WKN: | A2P58Y | A2P58Y |

Key risks

- No capital protection: The value may go down as well as up and you may not get back the amount invested.
- Market risk: The fund is primarily exposed to long and short credit risk. Returns will increase if there is a default, or higher perceived risk of default, among the entities referenced by the CDS indices, or a write-down ("bail in") of an entity's debt by financial authorities. The Sub-Fund may also be impacted by other factors affecting the value of debt securities issued by those entities, including changes in interest rates and exchange rates. When buying and selling CDS on subordinate debt, such debt may be subordinate to senior debt.
- Risk of financial derivatives and techniques: The Fund invests in financial derivative instruments to gain both long and short market exposure to the underlying market with rebalancing on a monthly basis. The performance of the Sub-Fund over periods longer than one month may not be inversely proportional or symmetrical with the returns of the reverse positions in the underlying instruments.
- Foreign exchange risk: The Fund invests in EUR and USD denominated assets and does not provide a hedge to currency exposure in the base class. Strengthening or weakening of currencies may impact performance.
- · Leverage: The Fund may use leverage, so losses may be magnified.
- Liquidity risk: If there are insufficient buyers or sellers of CDS indices, the fund may not be able to match index exposure exactly and the fund may not be able to buy or sell investments readily. Neither the index provider nor the Issuer make any representation or forecast on the Liquidity of CDS transactions.
- Counterparty risk: The Fund may incur losses if an institution providing services or acting as a derivative counterparty becomes insolvent.
- Credit risk: The issuer of a financial asset held within the Fund may not pay income or repay capital to the Fund when due.

A differentiated ETF issuer

Tabula is the leading independent fixed income ETF provider in Europe, with a strong focus on sustainability and ESG. We offer a growing range of differentiated fixed income strategies, with a unique approach and deep ETF expertise.

We were founded to address the underserved market in passive fixed income and credit. We have a track record of growth with large blue-chip partners.

To find out more, please contact us:

Tabula Investment Management Limited 55 Strand, London, WC2N 5LR

Phone: +44 20 3909 4700 Email: IR@tabulagroup.com

Important information

This document is issued by Tabula Investment Management Limited ("Tabula"), on behalf of Tabula ICAV, an umbrella Irish collective asset-management vehicle incorporated in Ireland, authorised and regulated by the Financial Conduct Authority ("FCA"). Tabula is a private limited company registered in England and Wales (Registered no. 11286661). Registered address: 10 Norwich Street, London EC4A 1BD. Business address: 6th Floor, 55 Strand, London WC2N 5LR. The ETFs referenced in this document (each a "Fund") are open-ended investment sub-funds of Tabula ICAV, which has variable capital, having segregated liability between its funds, and is organised under the laws of Ireland and authorised by the Central Bank of Ireland.

Waystone Investment Management (IE) Limited is the European investment distributor and is authorised in Ireland as an investment firm under the Markets in Financial Instruments Directive. Waystone Investment Management (IE) Limited is regulated by the Central Bank of Ireland and acts as a distributor in the European Union under reference number C1011. Waystone Investment Management (IE) Limited does not provide investment advice on an independent basis. For further details please contact IR@tabulagroup.com.

This is a marketing communication. It is not investment advice and is not an offer to sell or solicitation of an offer to buy any investment. Any decision to invest should be based solely on the Prospectus, Key Investor Information Document (KIID) and the latest half-yearly and/or annual report, available from your broker, financial advisor or at tabulagroup.com. This document is for Professional Clients (as defined by the FCA or MiFID Rules) and Qualified Investors only and should not be relied upon by any other persons. It is not for persons who are resident in the United States, Canada or any province or territory thereof, or in any other jurisdiction where the Fund is not authorised or registered for distribution. This document is for Professional Clients (as defined by the FCA or MiFID Rules) and Qualified Investors only and should not be relied upon by any other persons. It is not for persons who are resident in the United States, Canada or any province or territory thereof, or in any other jurisdiction where the Fund is not authorised or registered for distribution. You should satisfy yourself as to the full observance of the laws of any country that might be relevant to the subscription, purchase, holding, exchange, redemption or disposal of any investment. Tabula has not considered the suitability of this investment against your individual needs and risk tolerance. No provider of information presented here, including index and ratings information, is liable for damages or losses arising from use of their information or for any losses relating to the accuracy, or completeness of such information. No warranty of accuracy is given and no liability in respect of any error or omission is accepted. The information in this document, especially as regards portfolio construction and parameter, reflects the current thinking of Tabula. and may be changed without further notice to you and should not be relied on for investment decisions. Investment in the products mentioned in this document may not be suitable for all investors. Past performance is not a guide to future performance and should not be the sole factor of consideration when selecting a product. The price of the investments may go up or down and the investor you may not get back the amount invested. Your income is not fixed and may fluctuate. The value of investments involving exposure to foreign currencies can be affected by exchange rate movements. We remind you that the levels and bases of, and reliefs from, taxation may change. In respect of the products mentioned this document is intended for information purposes only and does not constitute investment advice or an offer to sell or a solicitation of an offer to buy the securities described within.

The Fund has appointed as Swiss representative Waystone Services (Switzerland) SA, Av. Villamont 17, 1005 Lausanne, Switzerland, Tel: +41 21 311 17 77, email: switzerland@waystone.com. The Fund's Swiss paying agent is Banque Cantonale de Genève. The Prospectus, the Key Investor Information Documents, the Instrument of Incorporation as well as the annual and semi-annual reports may be obtained free of charge from the Swiss Representative in Lausanne. In respect of the Shares distributed in or from Switzerland, the place of performance and jurisdiction is at the registered office of the Swiss Representative. The issue and redemption prices are published at each issue and redemption on www.swissfunddata.ch.

Benchmark source: the iTraxx-CDX IG Global Credit Steepener Index referenced herein is the property of Markit Indices Limited and is used under licence.

© 2024 Tabula Investment Management Limited®