
#### \_\_\_\_ 2021 \_\_\_\_\_ MID YEAR REPORT

## **ADA DIGITAL ACCESSIBILITY LAWSUITS**

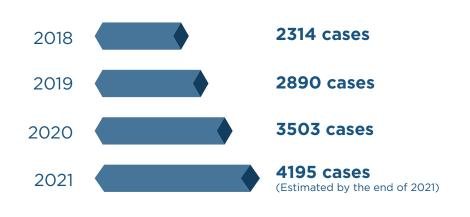
Websites, Mobile, and Video



The UsableNet research team monitors and documents all digital accessibility-related lawsuits where a website, mobile app, or video content is the subject of a claim in federal court under the ADA or in California state court under the Unruh Civil Rights Act. The following report outlines trends found as of midyear 2021. Data and images can be shared when referencing UsableNet as a source and linking to www.usablenet.com.

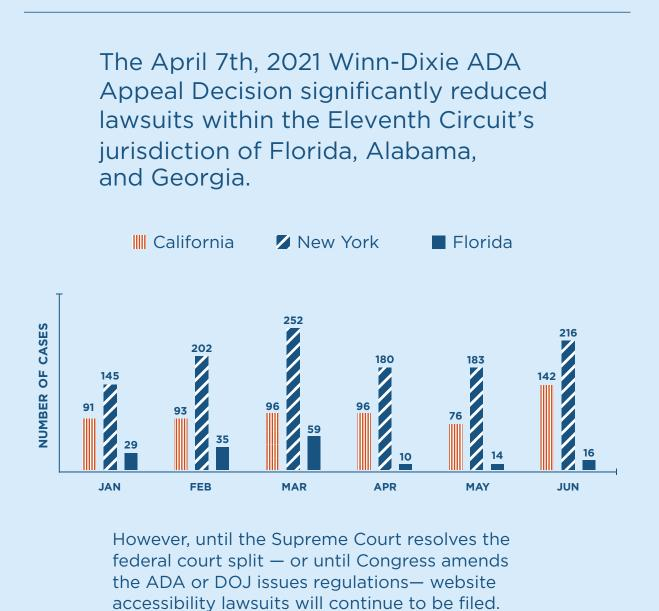
## **DIGITAL LAWSUITS ON TRACK FOR RECORD**

#### Over one lawsuit is filed every hour.

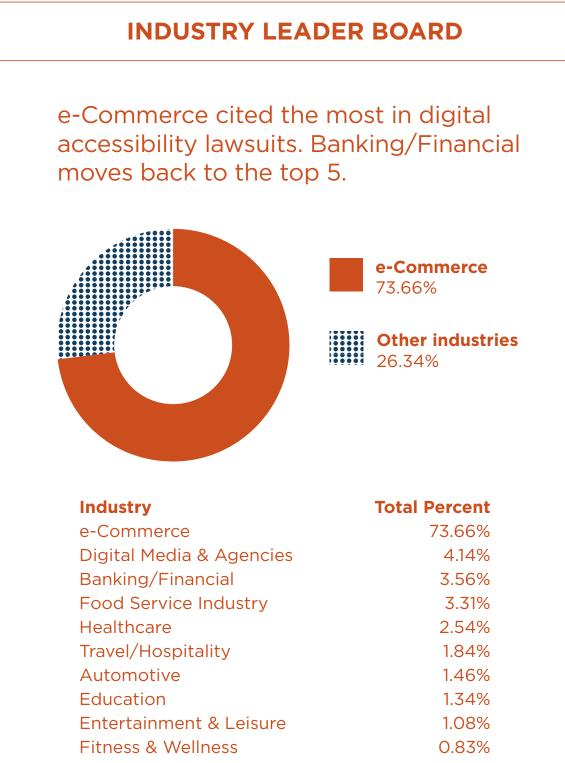


ADA-based cases so far in 2021 plot a path to 4,000 lawsuits in 2021. This includes cases filed in federal court and those filed in California under the Unruh Act with a direct reference to violation of the ADA.

#### THE WINN-DIXIE EFFECT



They are still being filed in large numbers in NY,



Digital Media & Agencies	4.14%
Banking/Financial	3.56%
Food Service Industry	3.31%
Healthcare	2.54%
Travel/Hospitality	1.84%
Automotive	1.46%
Education	1.34%
Entertainment & Leisure	1.08%
Fitness & Wellness	0.83%
Real Estate Agencies & Properties	0.45%
Insurance	0.32%
Telecommunications	0.06%
Other	5.41%
Grand Total	100.00%

e-Commerce provides a reliable source for plaintiffs as the websites are complicated, change often, and are hard to be maintained for accessibility unless a company has a clear ongoing plan for testing and remediation.

## NO COMPANY IS TOO SMALL



The percentage of companies sued with revenue below 50 Million per year is growing.

> More than 50 Million Revenue Less than 50 Million Revenue



This could be a natural progression or due to changing consumer trends. Many of the largest companies have already been sued and have accessibility programs, which would make for a natural progression to smaller companies. The increase in eCommerce sales due to the pandemic has also brought more attention to smaller, up-and-coming eCommerce brands.

## BIG E-COMMERCE BRANDS IN THE SPOTLIGHT




# 74% of the e-tail 500 sued in the last 3 years. 369 of the top 500 received ADA-based digital lawsuits since 2018.

# 14%

of the top 500 e-commerce retailers received a lawsuit so far in 2021. There are already 68 cases against the Top 500 e-commerce retailers in 2021.

## **DIGITAL TARGETS EXPANDING**

Lawsuits in 2021 reflect the importance of considering accessibility for all digital channels and content.



laims
aims
aims
ims
ı

Accessibility on desktop websites dominates the number of lawsuits. Mobile Apps continue to rise along with a new trend in video-related claims. Video claims demand that all videos have closed caption and audio descriptions.

## **IMPORTANCE OF APPS**



App usage has risen, and lawsuits have followed. Over 100 companies received a claim across different industries.


Industry

**Total Percent** 

e-Commerce	19.46%
Digital Media & Agencies	18.12%
Food Service Industry	11.41%
Fitness & Wellness	6.04%
Banking/Financial	5.37%
Healthcare	5.37%
Entertainment & Leisure	3.36%
Travel/Hospitality	3.36%
Real Estate Agencies & Properties	2.68%
Education	1.34%
Automotive	1.34%
Insurance	0.67%
Telecommunications	0.67%
Other	20.81%
Grand Total	100.00%

More than 26% of companies that received an app accessibility lawsuit this year were previously sued for their website being inaccessible.

### WIDGETS AND OVERLAYS **OFFER NO GUARANTEES**



Lawsuits filed against companies using overlays or widgets for accessibility are growing.



2021 is on track to have over 350 lawsuits filed against companies using accessibility widgets or overlays. Many 2021 lawsuits list the widget features as a barrier to equal access. Widgets are adding litigation risk, not removing it.

#### Methodology

The UsableNet research team reviews all lawsuits filed in federal courts under the ADA and in California state court under Unruh. The cases are reviewed to identify ones where a digital property, including websites, mobile apps and video are the subject of the claim. This allows UsableNet to keep our clients informed and provides them with the most up-to-date advice for planning their digital accessibility initiatives.

#### Source

Data is based on UsableNet's research team's collection across multiple legal sources from January 1, 2021, to June 21, 2021.

A trusted partner can help you improve accessibility and reduce legal risk. Contact us for a free consultation with an accessibility expert.

Get a free evaluation of your website against the latest accessibility standard (WCAG 2.1)

