

Infor VISUAL infor VISUAL Functional Overview Version 10

Table of Contents

Introduction	4
VISUAL Solution Footprint	5
Standard Features	5
Optional Features	
Sales	
Opportunity to Cash	
Manufacturing Window	.11
Quoting and Estimating	.12
Sales Order Entry to Invoicing	.13
Order Management	
Product Configuration	.16
Price Book	
Return Material Authorization (RMA)	.18
Electronic Data Interchange	
Customer Relationship Management	
VISUAL Contact Center	
VISUAL CRM Enterprise	
Infor CRM	
Manufacturing & Engineering	
Manufacturing Window	.24
Manufacturing Management	.26
Engineering Change Notice	
VISUAL CADLink	
Plant & Equipment Maintenance	
Infor Enterprise Asset Management (EAM)	. 30
Capacity Management	
Concurrent Scheduler	
Common Sense Throughput for CEOs	. 34
Easy Lean	
Manufacturing Execution	
Resource Schedule Mobility	
VISUAL Time & Attendance	. 38
Mobile Labor Reporting	
Mobile Material Reporting	.41
Work-in-Process Management	
Material Planning	
Master Scheduling & MRP	
Advanced Material Planning	
Supply Chain & Inventory Management	
Request for Quote to Payment	
Purchase Management	
Inventory Management	
Interbranch Transfers	
Dimensional Inventory Tracking	
Lot & Serial Traceability	
VISUAL Project Management	
VISUAL Project Core	
VISUAL Project – Aerospace & Defense	
Infor Quality Management	
VISUAL Financials	
Financial Management	
General Ledger	
Accounts Payable	.61

Accounts Receivable	
Cash Management Window	
Cost Accounting	
VISUAL Global Financials	61
Multi-entity and Multi-site	61
Performance Management	61
VISUAL Dashboards	
Performance Management	61
VISUAL Dashboards	61
VISUAL Business Intelligence	
VISUAL Lead-time Performance Management	61
Business Performance Reporting	61
Solution Framework	61
Workflow	
Document Lifecycle NotificationsSolution Framework	61
Workflow	61
Document Lifecycle Notifications	
VISUAL Messages	61
Activities	61
VISUAL Query Tool & Data Source Lookup	61
Configuration & Modifications	
Infor IONConfiguration & Modifications	61
Infor ION	61

Introduction

Order-driven manufacturing is complex enough you don't want to guess every time you quote a price on a job or promise a delivery date. You need to see, at a glance, the impact of every order, constraint, and bottleneck in your organization so that you can have confidence in your delivery promises and revenue projections. With Infor™ VISUAL, you can eliminate guesswork, by being able to visualize the effects on production and revenue projections along the way. When you have a tool that lets you stop guessing, you can start delivering consistently profitable results.

Infor VISUAL gives manufacturers the ability to bring order to your orders. Your business doesn't ask for chaos, but you get it every day. Every time the phone rings, customers are making changes, machines are breaking down or vendors are late. Any of these challenges makes managing your manufacturing more difficult. Doing the best you can isn't good enough anymore. What if you could react easily to any change or request?

When you visually see the effects of changes as they happen, everyone in your company will instantly know what to do next, and you'll accomplish everything faster. Infor VISUAL gives you visibility to your progress now. No longer do you need to search through screens and reports. With Infor VISUAL all decisionmaking information is at your fingertips.

Winning teams can't afford to wait until after the game to adjust their strategy. You can't either. Basing tomorrow's strategy on financial statements from last week, last month, or last quarter is a formula for failure. Make adjustments while you're in the game by seeing the key statistics you need to run your business. Infor VISUAL helps you respond effectively to all surprises so you can achieve consistently great performance.



Infor VISUAL supports your manufacturing production strategies including engineer toorder, make-to-order, assemble-to-order, maketo-stock, job shop, and mixed mode manufacturing.

Regardless of your manufacturing method, Infor VISUAL helps you drive quality throughout your organization. You can use VISUAL to cultivate lasting customer loyalty by building a quality assurance program that ensures superior results every day. You can make quality intrinsic to your process from design to delivery. Whether your customers require quality certification, they deserve a quality product, and you can drive quality with VISUAL.

VISUAL's intuitive navigation, full-color graphic interface, point-and-click drill-down capabilities, and shop floor manufacturing execution mobility platform help you to make decisions and act on them immediately. High-level warning indicators with top to bottom drill-down functionality provide quick access to root causes. With VISUAL, you get easy access to the crucial information you need to perform your job.



VISUAL Solution Footprint

ation	Customer Relationship Management	Sales Management	Procurement	Accounting	Performance Management	zation
Authentication - Authorization	Manufacturing & Engineering	Aerospace & Defense / Project	Inventory	Capacity	Human Capital	- Internationalization
ientical						-ocalization
Auth		In	for OS (ION) - Integratio	ns		Locali
	Quality Manag	jement	Enterprise Asset	- Info	or CRM	

Standard Features

VISUAL CRM

- Contact Management
- MS Outlook integration
- Call tracking
- Prospect Management

Sales

- Quote to Cash
 - Prospect Management
 - Estimating & Quote Management
 - Sales Order Management
 - Shipping & labeling
 - Invoicing
 - Cash Receipts
- Capacity to Promise
- Material Availability
- Price book

- Delivery lines with delivery schedules
- Sales document lifecycle 360 view
- Demand Supply allocations
- Electronic Data Interchange
- Customer Consigned Inventory

Procurement

- Request for Quote
- Supplier pricing
- Requisitions
- Purchase Orders
- Receiving & Inspection
- Interbranch Transfers
- Outside service dispatching
- Supplier Consigned Inventory

Financials

- General Ledger
 - Multi-Entity

- Multi-Currency
- Consolidation
- Allocations
- Budgets
- G/L Dimensions
- Account Groups
- Accounts Receivable
- Accounts Payable
- Cash Management
- Cost Accounting
- Project Accounting
- Financial Reporting
- G/L Report Writing

Performance Management

- Dashboard Analytics
- User Defined Dashboard Analytics
- Supplier Performance
- Throughput Management
- Document Lifecycle
- Lead-time Performance
- Financial Reporting

Manufacturing & Engineering

- Engineering Master combined multi-level BOM and routing
- Manufacturing Window
 - Graphical WO status
 - WO Estimate, actuals, and projected cost and hours
 - Material availability
 - One-click labor reporting
 - On-click material reporting
 - One-click purchase to Job
 - WO schedule view
 - Deep dive drill to all WO details

• Engineering Change Control

Inventory Management & Planning

- Item Management
- Warehouses & Locations
- Buy, sell, stock U/M Conversion
- Inventory Costing Actual, Average, Standard, FIFO, LIFO
- Material Requirements Planning (MRP)
- Master Scheduling
- Forecasting
- Material Planning Window Supply Demand Netting
- Serial Number Control
- Lot Control
- Dimensional Inventory
- Physical Inventory
- Interbranch transfers

Capacity Management

- Resource Management
- Outside service management
- Concurrent Finite Scheduling
- Rate-based Scheduling
- Infinite scheduling
- Graphical Scheduling Window
- What-if drag & drop scheduling
- Mobile Production Schedule
- Labor Reporting

Solution Framework

- Messages & Alerts
- Document Workflow
- Macro extension builder
- API Toolkit
- Drag & Drop Query Manager

- Advanced Enterprise Search
- Document Activities with Alerts
- Lifecycle Notifications
- Graphical document lifecycle
- Context Sensitive Help
- Feature Video Library
- Interactive table/column data dictionary
- Report Designer
- Document Management
- Data Source Identifier

Optional Features

VISUAL Options

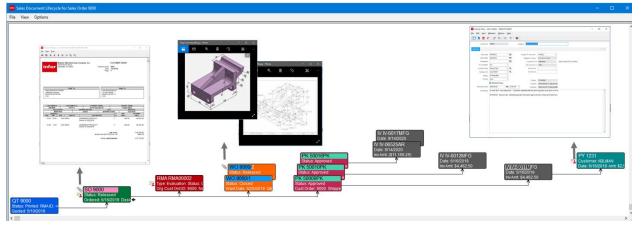
- Aerospace & Defense / Project Management
- Easy Lean / Drum-buffer-rope Scheduling
- Plant & Equipment Maintenance Internal & Customer
- Multi-Entity Multi-site
- Advanced Planning
- Global Financials
- Payroll and Human Resources
- Business Intelligence (Synoptix)
- Shop Floor Execution and Automation
 - Time & Attendance
 - Labor Scan Kiosk
 - RF Device Mobility Material & Labor reporting
 - Smart Device Mobility
 - o Labor Reporting
 - o Material Reporting
 - WIP Inventory Management
 - WIP Material Logistics
 - Pick and in-process Labeling
- VISUAL CRM Enterprise
 - Sales
 - Service
 - Help Desk
 - Marketing
- Infor Quality Management (IQM)
 - Supplier and Customer Management
 - Employee Management
 - Preventative Maintenance
 - Calibration Maintenance
 - Advanced Product Quality Planning (APQP)
 - Production Part Approval Process (PPAP)

- Inspection Plans
- Document Management
- Process Management
- Data Collection
- Non-Conformance
- Corrective Action
- Audit Management
- Cost of Quality
- SPC, Study, Reports

Infor Extensions

- Enterprise Asset Management (EAM)
- Infor CRM
- Infor OS (ION)
- CADLink
 - AutoCAD
 - AutoCAD Electronics
 - Altium
 - CATIA
 - Creo
 - DxDesigner
 - Inventor
 - Nx
 - Solid Edge
 - SolidWork

Sales Opportunity to Cash



From opportunity to cash, VISUAL's sales document lifecycle provides a full 360-degree status from anywhere in the sales process.

Infor VISUAL is fully integrated from the point of customer quote through cash receipt, providing complete drill-through functionality to all related documents of the sales lifecycle. Service representatives have a complete 360° graphical view of all documents related to the entire sales process along with the file attachments and activities associated with each document.

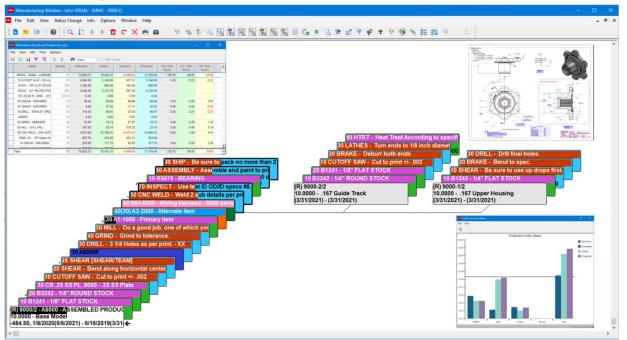
This innovative lifecycle puts order status and performance at your fingertips with the ability to drill down to any level of detail. For example, if a job is projected to exceed estimates, reducing your profit margin, users can drill directly into the supplying production order showing variance to estimates, with further point-and-click drill down to the lowest levels of details contributing to the variance. For time and material jobs, you can keep your customer up to date so that there are no surprises. For fixed bid jobs, you can take immediate action to prevent further reductions in profit margin.

The user interface for each document in the lifecycle is identical in layout, making VISUAL a powerful yet intuitive solution during implementation and when training new hires within your organization.

Likewise, your procurement cycle from request for quote to payment follows the same 360° graphical view, linking supply to demand on the sales side. From the sales lifecycle, employees can drill to a specific supplying material order and its full lifecycle all with just a point-and-click. No more jumping from menu item to menu item searching for information.

With Infor VISUAL all functional areas of your organization are linked together as a tightly woven fabric.

Manufacturing Window



The Manufacturing Window is at the core of the Infor VISUAL solution. It not only representing the master engineering component driving production, but also provides an immediate and ongoing indication of delivery and cost performance for your customer's orders.

At the core of VISUAL is the Manufacturing Window, which graphically represents the build structure of your product. Whether quoting a new job or placing a customer order, it's the build definition created through the Manufacturing Window that is the catalyst for material planning, cost accounting, and production scheduling.

The full-color user-configurable graphical user interface provides a complete multi-level view of all operations and materials required to complete the job, indicating individual operation, material, or assembly status, along with detailed delivery and cost projections. Everything you need to know about a customer's order is at your fingertips in the Manufacturing Window.

Through this patented manufacturing design concept, sales representatives can:

- Perform "what-if" capacity and material checks for determining potential new order delivery dates.
- Check on the delivery status of an existing order based on its current positioning within the live production schedule.

- View up-to-date actual costs with projected job costs, highlighting all negative variances.
- Determine any changes to anticipated gross profit based on cost projections.
- View the complete production schedule of the order
- Drill-down to all levels of production and cost details
- Review all drawings or attachments associated with final product, assemblies, or individual parts.
- Circle back to all documents and attachments provided by the customer
- View the complete orders sales lifecycle
- View the lifecycle of all material being purchased to complete the job.

Quoting and Estimating

tomer D ABLMAN R ABLE MANUFACTURNO tomer D ABLMAN R Mane ABLE MANUFACTURNO tote Dusk \$1002019 Stret Address 3 McKiey Square 19024 19024 19024 1902 10000 100000 100000 100000 100000 100000 10000 10000 10000 100000 10	🖷 📄 % ಶ 🕓	🛛 🕫 🥒 👼 👔) 🗄 🖻 🧰 (C 🛛 🖶 🖬		1 🚈 % 💈	8 🖉 K	. 🔁 🛛 🔞		hart
Part D R2 Description Quantities quoted Category 1.0000 10.0000 20.0000 50.0000 Part D	Quote D \$000 stomer D ABLMAN uote Date * 5/10/2019 \$1000 atus 0 Inhouse Won Ready Lost	در المعادي المع City, State, Zip [Using Default ABLE MANUFACTURING 3 McKinley Square BOSTON	MA V	2109				37 34 30) 266 22/ 18 15 15 75	78 1992 1992 1994 1994 1994 1994 1994 1994
Material 172 1709 3,199.8 7,999.5 Labor 280.09 1,755.79 3,482.11 6,451.11 Winden 534.42 3,110.42 5,972.08 14,4557.08 Envice 51 60 70 100 1ew	Part ID ID	Description	Quantities quoted	_		10,0000	20.0000	50.0000		
1 A6000 > ASSEMBLED PRODUCT 1:10:20:50 Labor 220:00 1:755.79 3,482.11 8,461.11 Image: Constraint of the second of the se		o co cription		_						
Image: Section of the section of th	1 A8000 ASSE	MBLED PRODUCT	1;10;20;50							
Image: Construction of the second s										
Image: Construction of the second s										
Image: Constraint of the second sec				Service						/iew 🗆
Image: Control of the state of the					51	60	70	100		/iew — 🗆
Image: Control of the contro				Total cost	51 1,054.01	60 6,676.11	70 12,703.99	100 31,117.69		fiew —
Image: Construction of the second s				Total cost Unit cost	51 1,054.01 1,054.01	60 6,676.11 667.611	70 12,703.99 635.1995	100 31,117.69 622.3538		
Unit Gross Margin -204.01 182.389 214.8005 227.6462 Total Net Margin -204.01 1,023.89 4,296.01 11,382.31 Unit Net Margin -204.01 1,823.89 227.6462 Unit Net Margin -204.01 1,823.89 227.6462 Unit Net Margin -204.01 1,823.89 227.6462 Unit Net Margin -204.01 182.399 214.8005 227.6462 Unit Net Margin - - - - - Unit Net Margin - - - - - Unit Net Margin - - - - - - Unit Net Margin - - - - - - -				Total cost Unit cost Total price	51 1,054.01 1,054.01 850	60 6,676.11 667.611 8,500	70 12,703.99 635.1995 17,000	100 31,117.69 622.3538 42,500		Customer Totals
Total Net Margin -204.01 1,823.89 4,286.01 11,382.31 Unit Net Margin -204.01 182.389 214.8005 227.6462 Total Throughput 627 6,730.1 13,730.2 34.400.5 Credit Reference				Total cost Unit cost Total price Unit price	51 1,054.01 1,054.01 850 850	60 6,676.11 667.611 8,500 850	70 12,703.99 635.1995 17,000 850	100 31,117.69 622.3538 42,500 850		Customer Totals
Unit Net Margin -204.01 182.389 214.8005 227.6462 Total Throughput 627 6,730.1 13,730.2 34,400.5 Credit Balance				Total cost Unit cost Total price Unit price Total Gross	Margin204.01	60 6,676.11 667.611 8,500 850 1,823.89	70 12,703.99 635.1995 17,000 850 4,296.01	100 31,117.69 622.3538 42,500 850 111,382.31		Customer Totals
Total Throughput 627 6,730.1 13,730.2 34,400.5 Credit Balance				Total cost Unit cost Total price Unit price Total Gross Unit Gross	Margin -204.01	60 6,676.11 667.611 8,500 850 1,823.89 182.389	70 12,703.99 635.1995 17,000 850 4,296.01 214.8005	100 31,117.69 622.3538 42,500 850 11,382.31 227.6462		Customer Totals
Credit Salarice				Total cost Unit cost Total price Unit price Total Gross Unit Gross Total Net M	Margin204.01 Ingin204.01 Ingin204.01 Irgin204.01	60 6,676.11 667.611 8,500 850 1,823.89 182.389 1,823.89	70 12,703.99 635.1995 17,000 850 4,296.01 214.8005 4,296.01	100 31,117.69 622.3538 42,500 850 11,382.31 227.6462 11,382.31		Customer Totals
				Total cost Unit cost Total price Unit price Total Gross Unit Gross Total Net M	Margin204.01 Ingin204.01 Ingin204.01 Irgin204.01	60 6,676.11 667.611 8,500 850 1,823.89 182.389 1,823.89	70 12,703.99 635.1995 17,000 850 4,296.01 214.8005 4,296.01	100 31,117.69 622.3538 42,500 850 11,382.31 227.6462 11,382.31		Customer Totals
				Total cost Unit cost Total price Unit price Total Gross Unit Gross Total Net M Unit Net Ma	Margin -204.01 min -204.01 Margin -204.01 min -204.01 min -204.01 min -204.01 min -204.01	60 6,676,11 667,611 8,500 8,500 1,823,89 1,823,89 1,823,89 1,823,89	70 12,703.99 635.1995 17,000 850 4,296.01 214.8005 4,296.01 214.8005	100 31,117.69 622,3538 42,500 850 11,382,31 227,6462 11,382,31 227,6462		Customer Totals
				Total cost Unit cost Total price Unit price Total Gross Unit Gross Total Net M Unit Net Ma	Margin -204.01 rigin -204.01 hpput 627	60 6,676.11 667.611 8,500 8,500 1,823.89 182.389 1,823.89 1,823.89 1,823.89 6,730.1	70 12,703,99 635,1995 17,000 850 4,296,01 214,8005 4,296,01 214,8005 13,730,2	100 31,117.69 622.3538 42,500 850 11,382.31 227.6462 11,382.31 227.6462 34,400.5		Customer Totals

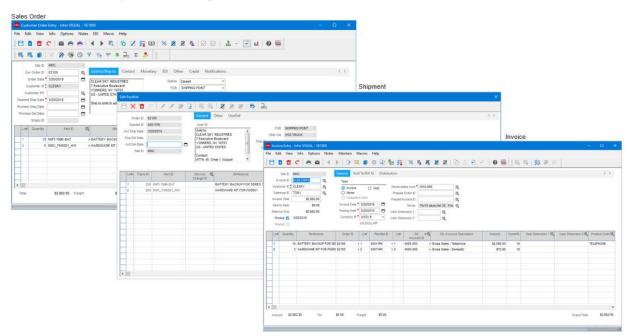
Create quick accurate quotes for common products, custom jobs, and everything in between with the Estimating Window.

Infor VISUAL's Quoting and Estimating capabilities allow you to create professional and comprehensive quotations, determine realistic delivery dates based on material and resource availability, and, more importantly, convert quotes into sales orders and work orders when you win the business. Because your quoting effort is retained, you can compare as-quoted costs and information to as-built. You can create quotes quickly and easily by copying from another quote, an existing work order, or the Engineering Master, then modifying the new quote to match the customer's specifications. For highly configurable products, a rules and parametric configurator is also available. Infor VISUAL computes multiple quantity cost estimates based on complete material, labor, burden, and outside services, with variable markup options to determine selling price. When awarded a contract, you can easily create both a sales order and a work order from the quote.

- Create, view, and modify quotes quickly and easily using a graphical display and point-andclick
- Specify separate markups for material, services, labor, burden, and GSA.

- Copy a quote from another quote, a work order, or Engineering Master and then make modifications as necessary.
- Choose your material pricing source from a one-time quantity price table, the engineering master, supplier quote, or standard cost.
- Use a what-if analysis to verify material availability and production capacity to determine a delivery date, with the option to reserve this capacity.
- Print the pro-forma, quotation, and overall cost /budget report for the estimate.
- Automatically generate supplier RFQs (Request for Quote) for material required.
- Import quotes from Microsoft Excel templates.
- Use Quick Quotes when rough estimates are needed.

Sales Order Entry to Invoicing



Document to document standardization simplifies the learning process and makes accessing information intuitive.

With Infor VISUAL's sales order to invoicing process, you can easily generate each sales document, while attaching business documents like the customer's purchase order, product drawings, and contracts. Internal personnel can record activities such as emails, meeting notes, invoice collection information, or any other dialog or attachments that would otherwise be stored in remote disparate data islands of information. This provides customer service representatives with a complete 360-degree view of the entire customer order.

Infor VISUAL's sales order is fully integrated from the point of customer quotes through customer order entry, engineering, production, costing, shipping, and customer service. Customer service representatives can use this information to take action on credit problems, reschedule requirements, and release orders in time to meet required shipment dates. This interconnectivity provides access to crucial data including general customer information and credit status, order backlog, material and resource availability, order acknowledgments, commissions, percentage of completion, and shipping information. Comprehensive sales analysis reports help decision-makers track everything from customers to sales representatives.

- Generate customer orders from quotes to automatically create order line item details within firmed work orders
- Access online information including customer open order balance, open receivable amounts, last payment date, average payment days, last order date, and total payments.
- View clear signals of credit limits, aged receivables, and item availability when entering customer orders.
- Access information about customers including, but not limited to, customer price lists, discounts by item and customer, as well as customer item numbers, descriptions, and drawing numbers.
- Calculate sales tax by order or by individual line item.
- Specify sales commission splits with variable percentages.
- Print pre-formatted sales orders, sales acknowledgements, invoices, and shipping labels, as well as comprehensive sales

analysis reports by product code, customer, or sales representative.

- Create multiple delivery schedules and shipping addresses, allowing quick and easy entry of Blanket Orders for customers.
- Record and process RMA (Return Material Authorization) information for orders.
- Use train-of-thought drilldowns to track and view status of customer orders from this window, drilling directly to the supplying manufacturing orders for a complete picture of status and cost projections.

Order Management

Grder Management Window - Infor VISUAL - VE1000	- 0
ile Edit View Tools Window Help	
C ≫ ⊟ B 🝵 ≅ ⊕ ⊕ ∢ ▶ ≅, ⊠ ½ 🕮 4 G ∿ Z Z Z 0 ⊠ ≛ ⊖ ⊕ u 0 ≅ ≅ ∎ %	🖉 👒 😳 🚏 🗞 😌 🔗 🛠 8 🔜 Σ 🙏
	omer Order History for Customer ID ABLMAN
APIMAN	
Site D MMC v	2003 1/2/2018 2018-01-02 000AB-98 Firmed \$102.412.
Customer Name ABLE MANUFACTURING V R	2008 02008 1/12/2018 2018-01-12 267437 Closed \$217.782.
Customer D ABLMAN To Sold to/Ship to Contact Order Mat Monetary EDI Other Credit Notifications 4 b	
8-02	
3 McKinley Square	
romse Ship Date 11124/2020	
Promise Del Date 11/24/2020 Able Manufacturing Sinp via 1202A V	1: MMT-1996-DM 02062 7/29/2019 2019-07-29 45210 Closed \$0.
	2: MMT-1996-UM 02119 6/24/2019 2019-06-24 On Hold \$1,190.
	2035 On Hold \$1,190.
Ln# Part D 🕰 # Pieces Length Width Height Dim UM Current Part Current Part Ordered Cust Part D 🕰 Shipto D 🛱 Mark for D 🛱 Warehouse D i	2000 6/16/2019 2019-06-16 47631-1 Released \$29,758.
Stage Revision StagerRev	02101 3/2//2019 2019-03-2/ On Hold \$136,000.
1 A8000 → RELEASE RELEASE MMC-MAN	02099 3/15/2019 2019-05-15 On Hold \$8500
2 A8000 P RELEASE RELEASE MMC-MAN B 90	
	2119 02031 8/2/2018 2018-08-02 S3535022 Firmed \$11,557.
	2: AMTSGASKET 02023 7/3/2018 2018-07-03 WES43321 Released \$21,303.
< < <	2062 02013 5/1/2018 2018-05-01 23456 Released \$20,680.
< · · · · · · · · · · · · · · · · · · ·	73892 02060 4/18/2018 2018-04-18 Released \$0.
Weight 0.00 Tax \$1.487.93 Freight \$0.00 Total \$29.758.50	
₿:■ 021	
Shipments for Order ID 9000 — 🗆 🗙 🔤 Part II	ID A8000 -
4 545 BOX 6/16/2019 Expected	y: Avail Cust: 0 Avail 10 Committed: 0 Total 10 d: Avail Cust: 0 Avail 5 Committed: 131 Total 136
- T A8000 Part into	A Part Type
	walable Parts
	A8000 Substitute Parts
	ubstitute Parts Tross Selling Parts
a the second s	ross Seling Parts
v c >	× .

The Order Management window unites order entry, customer order history, and shipping functions in one easy-touse interface

Use Order Management to manage a large volume of customer orders and meet varied fulfillment objectives. The application helps users manage customer order allocation and new product deployment planning throughout the supply chain.

You can use Order Management to achieve optimized fulfillment, rapid order processing cycles, cost-effective sourcing of inventory to customer orders, and increased revenue with capabilities such as substitution, cross-selling items, and Value-Added Services.

- Save time processing orders with easy-to-use Windows features and Drag-and-Drop capabilities.
- Improve customer support, order monitoring, and order maintenance with access to detailed order status information.
- Confirm current inventory availability and future availability.
- Define primary and alternate warehouses for each customer.
- Track inventory easily.

• Reserve inventory for priority customers with future ship dates.

Product Configuration

Experlogix Configurator							-	\times
🔄 Save 💢 Cancel 🗸 Rules 🏘 Find	🖨 Print 😰 Series: P	C-DESK Model: HIGH_END						
CATEGORIES Required Single	🕂 🕂 Replace 🛛 🗙 Dele	te 🛛 🖻 Image 🗍 🖺 Details	Info					
CASES	OPTIONS IN CATEGORY	CASES						
POWER SUPPLY	Sales Code	Description			Std			Price
CENTRAL PROCESSING UNIT	CASE_D	DESKTOP CASE						\$25.00
VIDEO CARD SIMMS	CASE_F	FULL CASE			STD			\$30.00
HARD DISK	CASE_M	MEDIUM CASE						\$20.00
FLOPPY-3.5 DRIVE	CASE_S	SMALL CASE						\$0.00
MODEM CD-ROM DRIVE								
OPERATING SYSTEM								
MOUSE	CURRENT CONFIGURAT	ION						
KEYBOARD MONITOR	Selected Category	Sales Code	Option Description	Price (each)	Qty P	rop St	d	-
SOFTWARE	CASES	CASE_F	FULL CASE	<u>\$30.00</u>	1 🖪	⊢ ? → ST	D	_
ACCESSORIES	POWER SUPPLY	POW_250	250 POWER SUPPLY	<u>\$30.00</u>	1 🖪	-? →) ST	D	
BASE MODEL PC	CENTRAL PROCESSING	CPU_400	400 MHZ PROCESSOR	\$60.00	1	ST	D	
	VIDEO CARD	VID_STE	STEALTH VIDEO CARD	\$25.00	1	ST	D	
	SIMMS	SIMMS_64	64 MEG SIMMS	\$40.00	1	ST	D	
	HARD DISK	DISK_10	10 GIG DRIVE	\$60.00	1	-?-N ST	D	
		-						
Nomenclature:								1

Extend VISUAL's estimating and sales process with the Product Configurator when products that you sell contain any number of options and dimensions.

The Infor VISUAL Product Configurator is a development tool for manufacturers of complex, highly configurable products with numerous standard and available options. Your sales force can use the Product Configuration to correctly customize and configure your product and quickly and easily create quotes and customer orders in Infor VISUAL. The Product Configurator is sophisticated and includes a compatibility engine that handles all requests for changes to the base specification through an easy-to-use Windows interface. The result is a product specification that has been fully checked for component compatibility and completeness.

The VISUAL Product Configurator includes a rules-based engine enabling accurate point-of-sale customization, configuration, and pricing as well as a parametric engine allowing for the setup and creation of Bills of Material and Engineering Masters based on user-defined criteria.

You can create a set of options and assign a series of complex formulas which, in turn, define the possibility of custom items, configured and priced based on the customer's needs.

Create engineering designs for complex engineerto-order or configure-to-order products using rules-based parameters.

• Define engineering rules for including, excluding, and combining features.

- Define complex, user-defined formulas for weight, quantity, and length calculations.
- Configure your product 's features and options dimensionally.
- Maintain product, data, and price information quickly and easily.
- Create a quote and production order automatically from an engineering design.
- Enter catalog numbers easily with Product Code Nomenclature.
- Integrate various toolkits for use within the Configurator.

Price Book

e <u>T</u> ools <u>W</u> indow <u>H</u> elp	prices							
C 🗄 🗖 🤘	68	8		5 1				
VISUAL Price Book		Prices						-
Prices	^	Context: Customer	/Part v 🖪	Effectivity Date:	3/28/2018			
Costs Discounts		Break Type: Quantity	Ŧ	Elicentity Date.	Show Effectivity			
Markup		Currency ID: (USD) \$	5		C onow Electivity			
Aarkdown Part Groups		Customer ID: WINSER	5					
Commissions		Part ID:	R ,					
Formulas Price Adjustments		Ship-to ID: SHIP-2	R					
Price Testing								
Administration		Customer ID	Ship-to ID	Part ID	喝 Break Value	Unit Price	Value	1
		WINSER	SHIP-2	VPB1	1.00	(USD) \$	210	
		WINSER	SHIP-2	VPB1	10.00	(USD) \$	209	
		WINSER	SHIP-2	VPB1	100.00	(USD) \$	208	
		WINSER	SHIP-2	VPB1	250.00	(USD) \$	207	
		WINSER	SHIP-2	VPB1	500.00	(USD) \$	206	1
	\sim							

Use VISUAL Price Book to define pricing for your products, discounts for your customers, and commissions for your sales staff in one centralized interface.

VISUAL Price Book is a flexible pricing and commission tool that further extends VISUAL's core pricing. You can easily group products in support of pricing changes and promotions. You can create formulas to address just about every pricing scheme imaginable.

- Establish price breaks based on cost or quantity (e.g., spend \$100 and get a 20% discount, or buy two and get 20% off).
- Set up prices by customer, item, market, commodity, or groups.
- Adjust prices across the board to eliminate manual and redundant price changes.
- Use custom formulas to create any combination of prices or discounts.
- Define commissions for sales staff.

Return Material Authorization (RMA)

6	dit	View	Info	Options N	otes Macros Help											
1	•	Û	C	i	4 🕨 🕂 🖫 🗟 🗦 🎗	6 🗷 📋	B	0	S	6 1						
	Si	te ID	ммс	V	General Contact										4 ⊳	1
	stom Pac	IA ID er ID * cklist order ►	CLESK			eturn to Origi hip from Orig			3/22/2019 3:25>	Customer o	claims that 5 of th	I a 1 to items ordered fall ion to determine disposition				
U		Driginal Irder Ln			Misc Ref/Descr	U/M	Shipped Qty	Qua Ord						n Pcs horize		g
1				r	Misc Ref/Descr	U/M EA							Ŧ			gr
1				r			Qty						-			g
1				r			Qty						*			g
				r			Qty									g
				r			Qty						-			g

Use the Return Material Authorization window to quickly address customer returns and replacements while accurately tracking your costs.

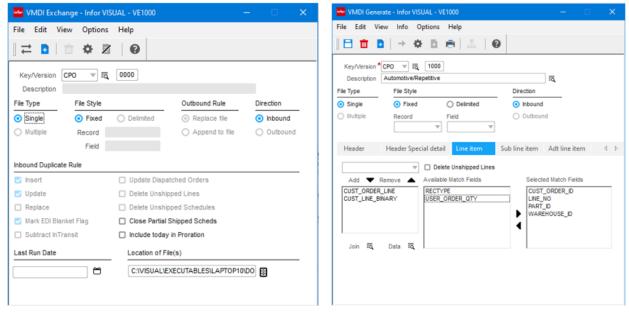
Infor VISUAL allows companies to manage Return Material Authorizations (RMAs), documents that control the return of items previously sold and shipped to a customer. The RMA document contains the ID, status, and other identification about who is returning the material and for what purpose.

Costing issues become complicated when you have repairs and replacements, especially when taking into consideration that the original customer order may not exist in the system, or that the items being repaired originate from another source. Use Infor VISUAL's RMA process to evaluate all costs associated with repairs and replacements.

- Maintain documented control over the return of items.
- Track information that will improve both your customer service and overall item quality.
- Receive material returns for customer credit or exchange.
- Issue repair or replacement orders for returned materials.

• Support cross-shipping of replacements (ship replacement prior to receiving returned goods) for minimal customer downtime and optimal customer service.

Electronic Data Interchange



Use VISUAL EDI to reduce paperwork, conduct business transactions in a timely manner, and eliminate redundant data entry.

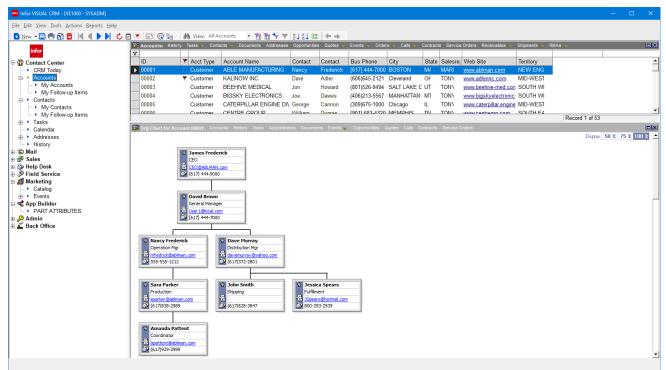
Manufactures supplying products to Tier 1 manufacturing companies or big box retailers are all too familiar with the need to receive and send information electronically. VISUAL's Data Interchange feature can help you reduce paperwork and administrative lead times, send timely business transactions, access information quickly and easily, and eliminate redundant data entry. These benefits allow your enterprise to adopt more efficient practices such as Just-In-Time, Quick Response, and Direct Store Delivery.

To achieve the maximum benefit of implementing EDI, you must integrate this business process with your existing enterprise systems. Infor VISUAL Data Interchange helps you accomplish this task by providing a link between your EDI exchange service data and your Infor VISUAL solution. You can import firm demand to customer orders, track cumulative quantities, and maintain fabricated and raw material authorizations. In addition, you can use customer order import to automatically access and update pricing, units of measure, contact information, terms of sale, and ship-to information if needed.

- Create standard transactions to meet EDI requirements of your trading partners.
- Convert inbound EDI documents into customer orders and forecasts.

- Manage releases and ship schedules from your customers.
- Maintain fabricated and raw material authorizations.
- Cross-reference Customer Item IDs to Infor VISUAL Item Numbers.
- Create outbound data files for ASN's, vendor PO's, warehouse ASN's, material receipt notices and invoices.
- Track and enter orders using features such as ship-to by line item and delivery schedule line.
- Operate your integrated EDI processes manually or in unattended or hands-off mode.

Customer Relationship Management VISUAL Contact Center



Use VISUAL CRM's Contact Center to track important information about your customers and their colleagues.

Contact Center integrates virtually every customer touchpoint from one central location. All business contacts, customers, prospects, and leads are available instantly. The Contact Center helps to automate marketing and sales activities to track performance and generate more revenue.

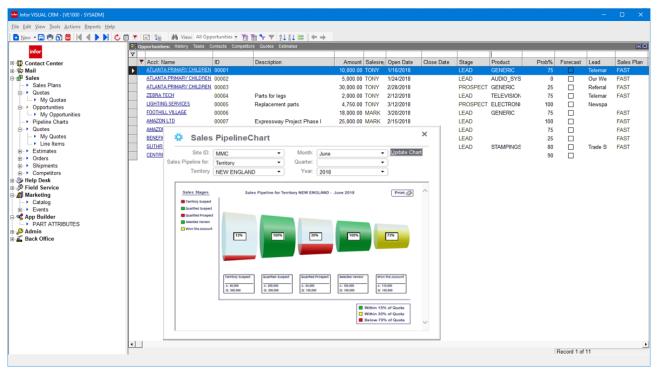
Contact Center is offered as part of the standard functionality within Infor VISUAL. It helps you retain your existing customers and acquire new accounts by tracking everything there is to know about your prospects and customers.

You can easily view histories, tasks, and other sales data for every contact, at every account. You can also access important back office data such as accounts receivable, current item inventory, return material authorization (RMA) status, estimates, sales orders, credit status, shipments, and more.

• Access your company, product, and pricing events with the fully customizable CRM Today Electronic Bulletin Board.

- Send emails, letters, and documents easily with direct integration with Microsoft® Office.
- Use the Mail Merge feature to instantly send information to multiple contacts.
- Schedule and assign tasks and activities, and track details such as meeting attendees and minutes.
- Convert prospects to customers automatically without redundant data entry.
- Track calls, meetings, and To Do tasks with Calendar Management.
- Customize views and classify contacts or accounts with user defined fields.
- Create organizational charts to easily track account decision makers.
- Develop on-the-fly custom reports or view important data using the standard reports included in Contact Center.

VISUAL CRM Enterprise



Deploy VISUAL CRM Enterprise to track your sales pipeline from opportunity to closed sales, and to manage post sales activities with help desk and services.

Extend VISUAL's Contact Center to fit your business needs with VISUAL CRM Enterprise. From managing your sales pipeline and marketing campaigns, to help desk and product servicing, VISUAL CRM Enterprise will help enhance your customers' experience by streamlining the entire pre-and post-sales processes.

Sales

- Develop price quotes and accurately configure products using the optional Parametric Configurator.
- Convert quotes to estimates and orders automatically without redundant data entry.
- Develop sales plans to chart the next step in a sales cycle.
- Develop and analyze revenue pipelines.
- Assign quotas by sales representative, territory, business unit, branch, or division

Field Service

- Manage service orders, warranty and maintenance contracts, dispatch scheduling, RMAs, inventory, and billing.
- View maintenance schedules and assign appropriate technicians to service orders.
- Trace issues by Item ID, serial number, or service contract.
- Auto-generate invoicing and assign charges to the General Ledger.

Help Desk

- Track customer calls and create a knowledge base of issues and resolutions.
- Log calls based on Item ID, serial number, product categories, and service contracts.
- Prioritize calls and assign them to specialists for resolution.

- Track the history of each resolution attempt, complete with a time, date, and user ID stamp.
- Track and invoice billable hours.

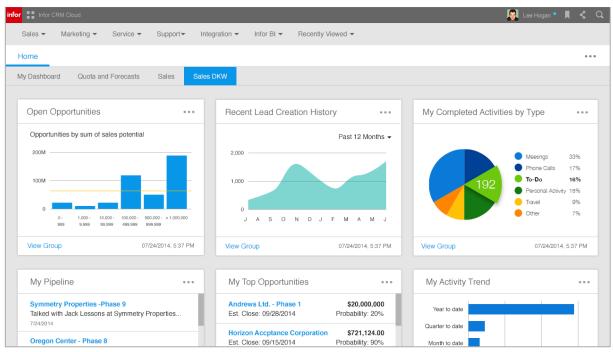
Marketing

- Track the effectiveness of your campaigns and events.
- Maintain catalogs of marketing literature and automate literature fulfillment.
- Plan targeted strategies and increase your overall marketing ROI.

Admin

- Create custom applications as standalone or linked to an existing application with App Builder
- Extend existing applications with User Defined fields
- Secure user access to the navigation bar, applications, reports, menus, records, and fields with Security.

Infor CRM



When ease of deployment, scalability, and mobility is required, Infor CRM is the next line of defense to satisfy your CRM needs.

Infor CRM is the platform of choice for companies strategically focused on customer engagements. Robust functionality, deep integration, and high flexibility in how you use and deploy your solution result in a solution that works the way you need it to.

CRM for the mobile world

Infor CRM Mobile extends rich functionality to smartphones and tablets, giving your mobile workforce a strong competitive advantage. Interactions with native device features such as mapping, dialing, and email further streamline the mobile user experience. Receive over-the-air updates automatically at no additional charge.

Better interactions

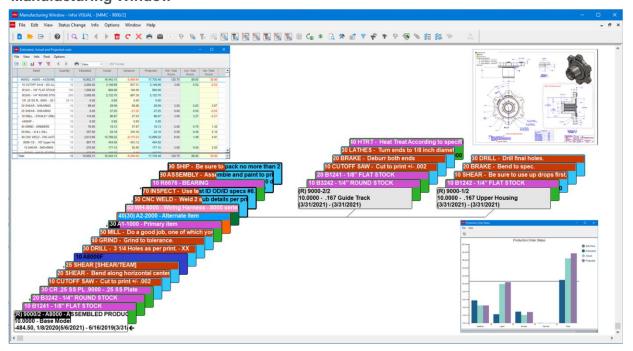
Rich customer profiles and sales productivity tools help users identify opportunities and streamline sales activities. Simultaneously, sales management tools, analytics, and proactive alerts drive accurate forecasting as well as effective team and territory management. Best-practice process automation recommends and performs winning actions that drive results

Ultimate flexibility

Attain unparalleled flexibility and control in how you deploy, use, and pay for your CRM solution. Cloud, on premise, hybrid, and mobile options accommodate your business needs. Buy, finance, or subscribe while maintaining full control of your data. Select from and mix multiple license types to lower TCO and align diverse user requirements.



Manufacturing & Engineering Manufacturing Window



The Manufacturing Window turns your engineering plans into products and sales through seamless integration with work order and quote creation.

The Manufacturing Window is the master engineering and production management application for Infor VISUAL. The Manufacturing Window provides master process definition, work order creation, and the seamless integration to scheduling, material planning, purchasing, and order management needed to realize the manufacture of products. Comprehensive tracking tools provide complete as-planned and as-built data from the highest level of summarization to the lowest level of detail for each individual transaction. This powerful window is the catalyst for material requirements, cost accounting, capacity planning, production scheduling, and more.

You can use the full-color, graphical interface to quickly and easily create manufacturing engineering plans coupled with Bills of Material (BOM), then use the design to automatically create a quote or work order. The display and reporting features of the Manufacturing Window provide an at-a-glance view of the materials and operations involved in the engineering process.

• Create, view, and modify engineering plans with a graphical display with point-and-click technology.

- Choose your view for the Bill of Material and routings, either graphical, text, or grid, single or multilevel, hierarchical, or split window. Or, you can define up to six custom views with color-coding and size options.
- Display full dynamic production and material costs with estimated, actual, variance, and projected costs and hours.
- Perform what-if scheduling, availability checks, and material netting with the option to generate purchase orders.
- Maintain revision history for the manufactured product.
- Create quotes and work orders automatically from the engineering master.
- Drill down to view labor and inventory transactions without leaving the Manufacturing Window.
- Evaluate the progress of each aspect of the work order with completion meters. You can

see the status of the work order, individual operations, materials, and outside operations.

- Drill to the customer's order lifecycle to see the progressing of a production order from quote to cash.
- Drill to material supply orders to see the entire lifecycle of incoming material used to produce the manufactured item.
- Add one-time purchased items without requiring an item ID, which ensures that you do not clutter the item master file with items that will never be used again.

Manufacturing Management

		_												_	
	🗉 🗶 🏧 Work 🕅						List of Projecte								1
	Work Orde	r ID 🔻 En	timated Cosi 🔻 Pr	rojected Cost 👻	Variance 🍸 Release Date	Want Date		 Cust ID 	 Sales Order 	Work Order	Onder Amt		Production Dat	Days Late	
	WUPM0000	\$1/1 F	0.00	0.00	0.00 5/1/2021	5/1/2021	VF-1000FS	CLESKY	+ 02157	 WUPW00001 		04/20/2021	05/05/2021		-15
553	9000/2		10,952.31	17,694.42	(6,742.11) 6/16/2019	1/6/2920		ABLMAN	02060	 62060 		01/20/2021	04/29/2021		-99
747 k 125 k	40130/1		440.70	440.70	0.00 4/28/2021	4/28/2021	A8000	CATENG	02106	 62016 		01/15/2021	04/28/2021		103
98	40129/1		11,243.99	11,243.99	0.00 4/22/2021	4/22/2021		CENGRO	× 02007	40007		07/21/2021	11/05/2021		110
145 k	40128/1		1,067.21	1,067.21	0.00 4/20/2021	4/20/2021	A8000	RELIND	02107	 62167 		01/08/2021	05/04/2021		135
 1251	40127/1		0.00	0.00	0.00 3/31/2021	3/31/2021	A8000	CLESKY	 02006 3000 	+ 02006 + 3000		12/06/2020	64/20/2021 64/19/2021		135
	40126/1	- 1	6,833.69	6,833.69	0.00 3/31/2021	3/31/2021	~~~~	CENCRO	02014	40035		10/12/2020	04/01/2021		139
54.98 k	40125/1		6,833.69	6,833.69	0.00 3/31/2021	3/31/2021	PRODUCT_B	CENCHO	02014	62038		11/14/2020	04/06/2021		142
	40124/1 40123/1	-	6,633.69	7,044.58	(210.89) 3/31/2021 0.00 3/29/2021	3/31/2021 3/29/2021	PRODUCT_0	RELIND	02041	40046		11/23/2020	04/15/2021		143
	40123/1		2,345.20	2,345.20	0.00 3/29/2021	3/29/2021		RELIND	02043	40048		11/04/0020	04/16/2021		143
	40122/1	-1-	2,794.00	2,647.60	146.40 3/11/2021	3/11/2021	SPECORD	RELINO	02042	40047		11/07/2020	04/02/2021		146
	40120/1		2,601.33	1,725.61	875.72 3/11/2021	3/11/2021	SPECCORD	CENGRO	02039	40044		11/07/2020	04/05/2021		149
	40119/1		1,133.39	1,123.39	0.00 3/9/2021	3/9/2021	PRODUCT A	+ CENGRO	02038	62036		11/14/2020	04/13/2021		150
	40110/1	-1-	45.00	20.00	25.00 3/8/2021	3/8/2821	E-200-8001	BOELE	02000	. 62000		11/06/0820	64/22/2021		153
Preview for Report - ChallentiticAccurate		<u> </u>	40.00	- 0		3/3/2821			1						_
Die Dies Diet	10.110.20			- 0	0.00 2/23/2021	2/23/2021	CR14-15								
	4				0.00 2/23/2021	2/23/2921	A8000								
					0.00 2/23/2021	2/23/2021		Aug.							
					0.00 2/23/2021	2/23/2021									
					0.00 2/23/2021	2/23/2021			WELD - CNC AUTOMATIC WELDE						
Majantic Manufacturi	ng Company, Inc.			26.2148 2.53.4	0.00 2/5/2021	2/5/2921		- Complete	methology it deviated by it						
infor Work Order Taveter	01		P. 10	te D MIC	0.00 2/2/2021	2/2/2921	A8000	P +							
Work Order ID Part ID 5	ielease WartDate Sta			by Drawing Kifler	0.00 2/2/2021	2/2/2021			The last	Renter				24	
Nok Order ID Part D S	rease Wantbele Sta	PEDate Find	un pane 1	By Engineer	0.00 1/26/2021	1/26/2021								Setup Hrs	Run H
30001 ABDID ADDEMILED PRO	10/2014 10/2019 54	N2019 97	10.2019 10	87.	0.00 16/28/2820	10/28/2020		Q) Selec	et. Pwrt/W0 (0P)	Part Picture W	unt Data/Flags A	nail Qty . Comp Q	y Rem Qty .		Int/Act/Re
Base Model	and a			10.0	82.42 10/13/2820	10/13/2020			OT+ 15- ROUBLADEMBOY-		1.00	10	0 11		
To be used by Eng	neering				0.00 10/9/2020	10/9/2020			 1413 #000,000 		0840				
	Customer		Ship Ta:		6.38 10/6/2020	10/6/2020		G	VE 100 - UNCLUM FURNACI						
Order ID:	Cumumar.				89.00) 10/1/2020	10/1/2020				(i) (i)	266				
Shop Resources Seept Er		Setup		nish Drawing Kiffe					 APG8/NPD 					,	
Shop-Resources Seq# Er Type	d Oly Start Oly	Pirm	Hrs Date: Da	nish Drawing KDRe me	119.39 10/1/2020	10/1/2020			. 403/065		1000				
Shop Resources Seept Ex Type CUTOPT SAW 10		Natura Natura 0.50		nish Drawing 10 fla m	119.39 10/1/2020 23.31) 10/1/2020	10/1/2020		U I	A0001 - #03048430 PM00UC?	-	100				
Shop Resources Seept Ex Type CUTOPT SAW 10	d Oly Start Oly	Firm	Hrs Date: Da	ninh Drawing Kille m	119.39 16/1/2020 23.31) 16/1/2020 0.00 16/25/2020	10/1/2020 10/1/2020 10/20/2020		J.		-	00.40		• •		
Map Resources Senge Ex Type CUTOPF SAV 10 CMTC CUTOFF SAV 10	d Oly Start Oly	Firm	Hrs Date Da	nish Drawing KDRs	119.39 16/1/2020 23.31) 16/1/2020 0.00 16/20/2020 42.89) 9/15/2020	10/1/2020 10/1/2020 10/20/2020 11/1/2020		ď	. 1000-10004840-1400407 10003891 0	1	08-10	•	• •		
Shop Resources Seept Ex Type CUTOPT SAW 10	d Oly Start Oly	0.50	Hrs Date Da	nish Drawing KDRe na	119.39 10/12020 23.31) 10/12020 0.00 10/2020 42.80) 9/15/2020 30.96) 0/9/2019	10112020 10112020 10202020 11/12020 8/9/2019		ť	A0001 - #03048430 PM00UC?	iii ii	100	*	1 1 1 10		
Marp Research Sept Ex CUTOPT SARV 10 EXECUTOR SARV COTOPT SARV EXECUTOR SARV Free Distance S	d Oly Shart Oly 10.00 10.00	0.50	Hrs Date: Da		4 1939 16/12020 23.31) 16/12020 0.00 16/25/2520 42.89) 9/15/2020 95.96) 8/9/2019 41.88) 8/9/2019	1011/2020 1011/2020 10/20/2020 11/1/2020 8/9/2019 8/9/2019		U .	A0001 - KCSDHBLD - MCDUCT • 100003871 • 100003871 • 100003871 • 10000400 • 1000040 • 100040 • 1000040 • 10000000 • 10000000 • 100000000 • 100000000 • 1000000000000000	1	08-10		s s	0	
May Researce bug for Type CUTOPT GAN 10 CUTOPT GAN Cut to per 4002 Fact 10 Stab 10 8201 820	d City Start City 10.00 10.00 Piecell Date Road Unit	USA 0.50 t Of Measur	His Data Da 2.50 Oty Respi 11.00	Gry Due . Innue 0.00	 19.39 10/12029 23.31) 10/12029 0.00 10/202020 42.89 9/15/2029 61.90 8/9/2019 41.88 8/9/2019 91.30 8/9/2019 	10112020 10112020 101202020 101202020 101202020 101202020 8562019 8562019 8562019		U .	. 40001 - 403048430 49004001 100003607 000-13 80-13 8034940 8407		0040 204		5 4 5 10 5 15		
Nonp Resources lengt for Type CUTY 5447 10 CUTY 5447 10 Cut to part 4- 542 Part Dista 0 Big ST FLAS FDOX This are expended into	d Oy Start Oy 10.00 10.00 Piecel Date Repd Unit 10 FT	USA 0.50 t Of Measur	His Data Da 2.50 Oty Respi 11.00	Gry Due . Innue 0.00	4 1939 16/12020 23.31) 16/12020 0.00 16/25/2520 42.89) 9/15/2020 95.96) 8/9/2019 41.88) 8/9/2019	1011/2020 1011/2020 10/20/2020 11/1/2020 8/9/2019 8/9/2019			A000 - 40001830 M0010/1 200030/1 0 0 0 0 0 0 0 0 0 0 0 0 0		08-10	•	* * * *0	0 0 0 0 0 0	

VISUAL offers a full range of dashboards and visuals to help identify production issues and execute on the shop floor.

Infor VISUAL offers you complete production automation and control through seamless integration of all its features, including inventory control, material and labor tracking and reporting, purchasing, and production scheduling. Infor VISUAL's tightly integrated features eliminate redundant data entry, ensures consistency and accuracy throughout the shop floor, and makes navigation intuitive and easy to use. With Infor VISUAL you can:

- Generate work order travelers that include work instructions, linked files, design documents, pictures and bar codes for reporting labor and material.
- Go paperless with VISUAL's Shop Floor manufacturing execution solutions.
- Capture and analyze all labor, material, burden, and service costs charged against each work order.
- Schedule orders individually, by a selection set, or collectively to monitor the load on your shop floor.
- Dispatch work to each resource through onscreen, printed, or mobile devices.

- Receive to stock or ship from the floor.
- Ensure accurate inventories by linking purchased materials to work orders.
- Manage material requirements by the job, by stocking levels, or a combination of both.
- Manage and conduct your business based on up-to-the-minute information, a result of seamless integration of order entry, inventory, production, shipping, and invoicing.
- Manage the movement and location of component material and in-process product while in WIP.
- Label product as it's completed and moved throughout the manufacturing process.
- Create dashboards showing historical and projective analysis.

Engineering Change Notice

		View In		ions Note								
E	3 🖸	1 C				% 📋 🗷	i 🕂	Z] #	^{ABC} [②]]	🖬 🖩 %	ℤ 北│⊰	to 🔒 🕅 🎔
		Site II	MMC		T	External	Tasks Cor	mpleted			Status In Proce	ss v
		ECN I	EC-00	001	=	Subject	Notes	General H	istory Cost Ar	nalysis		4 Þ
		Creato	r * USER	1	=	ā,						
		Assigned To	VSER	2			- 4/18/201 201-0001 (1 9:29:46 PM				<u>^</u>
		Request Date	9/1/20	26	P	 Faiture 	rder 0201					
	Desir	red Finish Date		27		-	440.000	4 0.00.00 01				=
	2001			-		- 010/01		1 9:23:28 PM 00-0001 added				
In	Ap Distr	ization* 급 ntation* 급 proval* 급 ibution* 급 Ture	50% 0%			Status SYSADM	changed f - 8/31/200	11:17:59 AM from Pending to In 19 11:15:48 AM		T. =	Direction =	•
	Line	Туре		ID	١ď	Status	Update Revision	New Stage ID	From Revision ID	To 🗟 Revision ID	Disposition	د Line Item Specific
	1 I	Document	VIS	UALMYDAYI	NTEGRAT	Open		DESIGN		1.0		
	2	Eng Master	Ne	w Master		Open						
-		Eng Master	ME	-200-0001		Open						
	3	Part	E-2	01-0001		Open	\checkmark					
		- un	0.20)11/1		Open						
	4	Work Order	020									
	4		020									

Use VISUAL's Engineering Change Notice feature to track changes to your engineering processes and bills of material, notify interested personnel of impending changes, and ensure that your products are manufactured to your specifications.

Establish controls and manage the process of making changes to documents and drawings, items, Bills of Material (BOMs) and routings, work orders, and projects with VISUAL's Engineering Change Notice (ECN) module.

- Create an ECN process flow with multiple ECN user groups and notification systems.
- Generate and track ECN tasks and apply electronic signatures for approvals and task completion.
- Track ECN and revision history on all items, documents, bills of manufacture, work orders, and projects.
- Maintain an audit trail of changes to the ECN record throughout the change process.
- Maintain a comprehensive audit trail of changes to the Bill of Material and routings.

- Apply engineering changes to some, or all, relevant in-process work orders.
- Prevent transactions against items and inprocess work orders while they are under ECN control and notify engineers and production personnel of pending changes.
- Update item or document revision levels automatically upon incorporating changes.

VISUAL CADLink

÷	-		10.00	1000	-	man in a	0.00.00		CAD	Link 25.4.1.0001			the second s	and the second second						
Home																				
ave Re		h CADLink Setting Settings		m Expo Change Export Excel		Hide/Show Hide/Show Slide From Error Fields Show/Hide	Expand Collapse All All Expand	New Parts Manual Parts Deleted Parts	Search By Par	cription	1	56	de		Error Fi	eld *	Exit Exit			
ave		No	Save	Leg		PART			cription	Revision S		USAGE UM	Qty	PRODUCT CODE	COMMODITY			STOCKED	PRIMARY_WHS	Mtl Part ID
• 1			V		QB-BEZ_			Bezel Moldbase	Assembly		EA		1.0000	ELECTRONICS		X				
e .	11		V		QB-BEZ_	002		Bezel Moldbase	- Fixed Half		EA	EA	1.0000	ELECTRONECS		V				
		111	V		Q8-BEZ_	003		Cavity Plate A			EA	EA	1.0000	AUTOMOTIVE			V			
		1.1.2	V		QB-HASC			Metric Clampin			EA	EA	1.0000	PM		E	V			
		1.1.3	▼		QB-HASO			Metric Angle Pi	n		EA		4.0000			2		2		
		114	V	13	Q8-BEZ_			Guide Pillar			EA	EA	4.0000	GENERIC		1	V			
		1.1.5	2		QB-BEZ_			Locating Ring			EA EA		1.0000	6. 10. Million		2		2		AL-14000
		116	V		Q8-BEZ_ Q8-BEZ_			Sprue Bushing Connecting Nip	nia		EA	EA	1.0000	FURNITURE			×	2 2		
		1.1.8	V		SHCS_00			Socket Head Ca			EA	EA	16.0000	FURNITURE	-		×	×		
		1.1.9	V		AMTSGA			GASKET	<i>p p c c c c c c c c c c</i>		EA	Cr.	2.0000	GENERIC	GEN, MATERIA				MMC-MAIN	
	1.2		V		QB-BEZ	10.0		Bezel Moldbase	Moving Malf		EA	EA	1.0000	GENEROC		v		13		
		1.2.1	v		Q8-BEZ						EA	EA	4.0000	ELECTRONICS			V	1		
		12.1	~		Q8-BEZ_			Side Core Clam Connecting Nip			EA	EA	4.0000	FURNITURE			V V	2		
		12.3	V		QB-BEZ			Spacer	pre		EA	EA	2.0000	ELECTRONICS			V	1		
		12.4	V		QB-HASC			Metric Clampine	Plate		EA	EA	1.0000	PM			14			
		1.2.5	V	10	Q8-8EZ			Guide Bushing			EA	EA	4.0000	ELECTRONECS			V	7		
		1.2.6	V		QB-BEZ_	013		Centering Sleev	e		EA	EA	4.0000	ELECTRONECS			V	7		
		1.2.7	2		SHCS_00	1		Socket Head Ca	p Screw		EA	EA	24.0000	FURNITURE			×	2		
-	1.3		V		Q8-BEZ	014		Bezel Moldbase	- Ejector		EA	EA	1.0000	GENEROC		V		12		
		13.1	V		Genericp	artnumber1		Metric Ejector B	ase Plate		EA		1.0000					7		
		1.3.2	2		Q8-BEZ	016		Unilifter T-Gibs			EA		2.0000			2		×.		
		1.3.3	V.		Genericp	artnumber3		Metric Ejector P	in		EA		5.0000			V.		V.		
		1.3.4	×.		Genericp	artnumber2		Metric Seating 1	Vasher		EA		4.0000			×.		×.		
		1.3.5	V		Z40-4x25	0		HASCO Metric	Ejector Pin		EA	EA	1.0000	GENERIC			V			
		1.3.6			Q8-BEZ_			Metric Ejector B			EA	EA	1.0000	GENERIC						
		1.3.7			Q8-BEZ_			Metric Seating V			EA	EA	4.0000	GENERIC						
		13.8			QB-BEZ_			Metric Ejector P			EA	EA	5.0000	GENERIC						
		1.3.9			SCHS_00			Socket Counter			EA	EA	4.0000	GENEROC						
	_	1.3.10	×.		SHCS_00			Socket Head Ca			EA	EA	4.0000	FURNITURE						
9	14		₹		Placeholi	der			- Side Core Slide		EA		2.0000			2		2		
		141	¥.		Genericp	artnumber		Slide			EA		1.0000			V		V		
ė 🗌	1.5		V		QB-BEZ_	924		Bezel Moldbase	- Lifter		EA	EA	2.0000	PM		V				
		1.5.1	V		Q8-8EZ	125		Unilifter U-Cou	oling		EA	EA	1.0000	PM			1			
	1.6		V		Q8-8EZ	822		Rezel Moldhard	- Side Core Slide		EA	EA	2.0000	PM		V				

VISUAL CADLink provides a two-way integration between Infor VISUAL and the most popular CAD systems

Don't waste valuable engineering resources with laborious data re-entry tasks. With VISUAL CADLink you can make your preferred CAD platform a natural extension of the Infor VISUAL solution you rely on to optimize your manufacturing operations. As result, you'll be able get more done with less effort and free up engineers to do what they do best. Improve engineering focus for better results.

By combining Infor VISUAL with CADLink and your preferred CAD package, you'll be able to ensure a vastly higher degree of accuracy between your design process and manufacturing operations. That's because you'll eliminate errorprone manual steps required to reconcile information between the systems. You'll also improve your ability to make plans and execute those plans, because all relevant systems will contain consistent, accurate, up-to-date information. Put all that together and you get faster performance and better results.

- CADLink provides a two-way integration between Infor VISUAL and the most popular CAD systems, including:
 - AutoCAD®
 - NX[™]

- Inventor®
- Creo® (formerly Pro/E®)
- SolidWorks
- Cut design costs, speeding design throughput.
- Reduce cycle time.
- Improve information flow reducing data entry errors eliminating Engineering Master inaccuracies.
- Eliminate engineering ERP clerical work.
- Ensure drawing data is consistent.

Plant & Equipment Maintenance

e Edit View	w Maintain I	nfo C	ptions Note	es Mac	ros Help									
3 0 0	C 1	• 3	7 % 👒	Ф <mark>с</mark>	D 🛛 🥙									
Site 10	MMC		CLEAR SK		DIES									
Equipment ID	* EQ0005	Ī	7 Executiv	e Boulev	ed.									
Customer ID	CLESKY		YONKERS		Planned Mai	ntenance - Infor	VISUAL - VE1000							
	VF	FC	US - UNITE	DSIAIE	File Edit View	w Maintain	Options Help							
	* VF-1000	-												
Mode	VF-1000	EC	i.			C 8	🔍 🖽 🕂	商 🖌 🗶						
quipment	Maintenance	Profiles	Contact		Planned Maintenan	ce Status								
esource ID			Price Lists		O Planned	O WO Create	d O WO CI	osed 💿	Internal O Both	🗆 S	earching			
20120			PHUE LISIS		O CO Created	O Billed		0	External		escending			
Engineer*	VF FIELD TECH	10	Labor	VF SER										
angereer	VI TILLO TLOIT	10	100001		022201	100 m 100	10.00 Miles		1000 BARRIER	100000	10000		and the second second	100000000000000000000000000000000000000
Machine	TTTEED TEON	10,		VF-100	Ste	Job Date	Job D	Customer	Equipment	Model	Туре	Service Area		and the second
Machine	TT LED LEGT	15	Parts		MIIC	1/15/2018	SMNT00071	INTERNAL	EQ0003	AC	BLD	ROOF	SE	EQ MAINT
Machine		15			MMC MMC	1/15/2018 1/29/2018	SMNT00071 SMNT00072	INTERNAL INTERNAL	EQ0003 EQ0003	AC AC	BLD BLD	ROOF	SE SE	EQ MAINT
Machine		15	Parts		MIIC	1/15/2018 1/29/2018 2/12/2018	SMNT00071 SMNT00072 SMNT00073	NTERNAL NTERNAL NTERNAL	EQ0003 EQ0003 EQ0003	AC AC AC	BLD BLD BLD	ROOF ROOF ROOF	SE SE SE	EQ MAINT
Machine lisc. Details Maint. ID [*]		15	Parts Coverage	VF-100	MMC MMC MMC	1/15/2018 1/29/2018	SMNT00071 SMNT00072	INTERNAL INTERNAL	EQ0003 EQ0003	AC AC	BLD BLD	ROOF	SE SE	EQ MAINT EQ MAINT EQ MAINT
Machine lisc. Details Maint. ID* Class	SERV	15	Parts Coverage Dates Coverage	VF-100	MMC MMC MMC MMC	1/15/2018 1/29/2018 2/12/2018 2/26/2018	SMNT00071 SMNT00072 SMNT00073 SMNT00074	INTERNAL INTERNAL INTERNAL INTERNAL	EQ0003 EQ0003 EQ0003 EQ0003	AC AC AC AC	BLD BLD BLD BLD	ROOF ROOF ROOF ROOF	SE SE SE SE	EQ MAINT EQ MAINT EQ MAINT EQ MAINT
Machine lisc. Details Maint. ID* Class	SERV Parts & Labor V	15	Parts Coverage Dates Coverage	VF-100	MMC MMC MMC MMC MMC	1/15/2018 1/29/2018 2/12/2018 2/26/2018 3/5/2018	SMNT00071 SMNT00072 SMNT00073 SMNT00074 SMNT00001	INTERNAL INTERNAL INTERNAL INTERNAL INTERNAL	EQ0003 EQ0003 EQ0003 EQ0003 EQ0003 EQ0001	AC AC AC AC AC 10TON	BLD BLD BLD BLD PRESS	ROOF ROOF ROOF ROOF SHOP	SE SE SE PRESSRM	EQ MART EQ MANT EQ MANT EQ MANT EQ MANT
Machine lisc. Details Maint. ID* Class	SERV Parts & Labor V	15	Parts Coverage Dates Coverage	VF-100	MMC MMC MMC MMC MMC MMC	1/15/2018 1/29/2018 2/12/2018 2/26/2018 3/5/2018 3/12/2018	SMNT00071 SMNT00072 SMNT00073 SMNT00074 SMNT00001 SMNT00036	INTERNAL INTERNAL INTERNAL INTERNAL INTERNAL INTERNAL	E00003 E00003 E00003 E00003 E00003 E00001 E00002	AC AC AC AC AC 10TON STON	BLD BLD BLD BLD PRESS PRESS	ROOF ROOF ROOF ROOF SHOP SHOP	SE SE SE PRESSRM TOOLRM	EQ MAINT EQ MAINT EQ MAINT EQ MAINT EQ MAINT EQ MAINT
Machine lisc. Details Maint. ID* Class	SERV Parts & Labor V	15	Parts Coverage Dates Coverage	VF-100	MMC MMC MMC MMC MMC MMC MMC	1/15/2018 1/29/2018 2/12/2018 2/26/2018 3/5/2018 3/12/2018 3/12/2018	SMNT00074 SMNT00072 SMNT00073 SMNT00074 SMNT00011 SMNT00036 SMNT00075	INTERNAL INTERNAL INTERNAL INTERNAL INTERNAL INTERNAL INTERNAL	E00003 E00003 E00003 E00003 E00003 E00001 E00002 E00003	AC AC AC AC IOTON STON AC	BLD BLD BLD BLD PRESS PRESS BLD	ROOF ROOF ROOF ROOF SHOP SHOP ROOF	SE SE SE PRESSRM TOOLRM SE	EQ MAINT EQ MAINT EQ MAINT EQ MAINT EQ MAINT EQ MAINT EQ MAINT
Machine lisc. Details Maint. ID* Class	SERV Parts & Labor V	15	Parts Coverage Dates Coverage	VF-100	MMC MMC MMC MMC MMC MMC MMC MMC	1/15/2018 1/29/2018 2/12/2018 2/26/2018 3/5/2018 3/12/2018 3/12/2018 3/12/2018 3/26/2018	SMNT00074 SMNT00072 SMNT00073 SMNT00074 SMNT00074 SMNT00011 SMNT00036 SMNT00075 SMNT00076	NTERNAL NTERNAL NTERNAL NTERNAL NTERNAL NTERNAL NTERNAL	E00003 E00003 E00003 E00003 E00003 E00001 E00002 E00003 E00003	AC AC AC AC 10TON STON AC AC	BLD BLD BLD BLD PRESS PRESS BLD BLD	ROOF ROOF ROOF SHOP SHOP ROOF ROOF	SE SE SE PRESSRM TOOLRM SE SE	EQ MAINT EQ MAINT EQ MAINT EQ MAINT EQ MAINT EQ MAINT EQ MAINT EQ MAINT
Machine fisc. Details Maint. ID * Class	SERV Parts & Labor V	15	Parts Coverage Dates Coverage	VF-100	MMC MMC MMC MMC MMC MMC MMC MMC MMC	1/15/2018 1/29/2018 2/12/2018 2/26/2018 3/5/2018 3/12/2018 3/12/2018 3/26/2018 4/9/2018	SMNT00071 SMNT00072 SMNT00073 SMNT00074 SMNT00001 SMNT00036 SMNT00075 SMNT00077	NTERNAL NTERNAL NTERNAL NTERNAL NTERNAL NTERNAL NTERNAL NTERNAL	EQ0003 EQ0003 EQ0003 EQ0003 EQ0003 EQ0001 EQ0002 EQ0002 EQ0003 EQ0003	AC AC AC AC IDTON STON AC AC AC	BLD BLD BLD BLD PRESS PRESS BLD BLD BLD	ROOF ROOF ROOF SHOP SHOP ROOF ROOF ROOF	SE SE SE PRESSRM TOOLRM SE SE SE SE	EQ MAINT EQ MAINT EQ MAINT EQ MAINT EQ MAINT EQ MAINT EQ MAINT EQ MAINT

Use VISUAL's Plant & Equipment Maintenance to schedule maintenance tasks seamlessly with your production schedule.

Plant and Equipment Maintenance improves your ability to schedule routine maintenance for internal or customer-owned equipment in a single system. You define the resources that are performing the maintenance and which product equipment is affected by the maintenance. You define the types of activity, what materials are needed, and how long they should take to complete. Pictures and detailed instructions guide maintenance personnel through the required tasks.

Regularly scheduled maintenance usually prevents most equipment problems from occurring, but unfortunately, unexpected problems do arise. Plant and Equipment Maintenance also helps you respond quickly to unplanned repairs with minimal effect on production and delivery. You can classify unplanned repairs by urgency and escalation, and you can record the cause and remedy for the unexpected maintenance.

You use the same tools for labor reporting, material planning for spare or replacement items, purchasing, inventory control and scheduling as you do for production. You don't need to learn another system to perform maintenance.

 Maintain schedules for preventative maintenance tasks for plant equipment, internally used products, and customerpurchased products.

- Maintain multiple task schedules for a single piece of equipment (daily, weekly, monthly, annually).
- Generate work orders for maintenance tasks, blocking resources from the production schedule during this outage.
- Use current labor reporting and material handling principles already in place.
- Plan for maintenance items before you are out of stock.
- Assign service tasks to Regional and Branch locations
- Invoice customers quickly and easily for work performed.
- Log and track reported problems into the intuitive Call Center display window.
- Record detailed information about unplanned maintenance activities including Fault Type and Fault Codes, Urgency and Escalation Codes, and response Remedy Type and Remedy Codes.



Infor Enterprise Asset Management (EAM)

Infor Enterprise Asset Management is an advanced asset management solution for organizations what require best in class control of their assets.

Capital assets often generate unseen costs that turn profit into loss. If you don't pay attention to the total cost of operating capital assets, you may be passing up the opportunity to ensure the success of your business for months or years into the future. Successful companies know that effective enterprise asset management (EAM) does more than add to the bottom line-it also reduces risk and gives your business a measure of stability that makes a big difference in volatile business conditions. Infor EAM delivers a timetested solution that helps your company increase the life and value of assets, optimizes asset utilization, decreases costs of operation, and improves decision-making. It also gives you an easy-to-use solution that you can implement quickly.

Infor EAM is a powerful enterprise asset management solution that enables small and midsize organizations to control critical functions such as work orders, purchasing, inventory, and preventative maintenance, without the investment and extended implementation time required for a larger-scale installation. Designed for companies with single or multiple sites, this solution increases productivity while reducing downtime by enabling organizations to manage several essential business functions from within a single web-based solution.

Infor EAM provides companies that have small or no IT departments with a full featured solution that delivers unparalleled insight into operations and can fully integrate with additional enterprise applications, advantages typically reserved for applications designed for large, multinational corporations. The security model is also uncomplicated, reducing installation time even further. System users access the features and functions of web-based Infor EAM software through a browser, working with an easy-to-use graphical user interface.

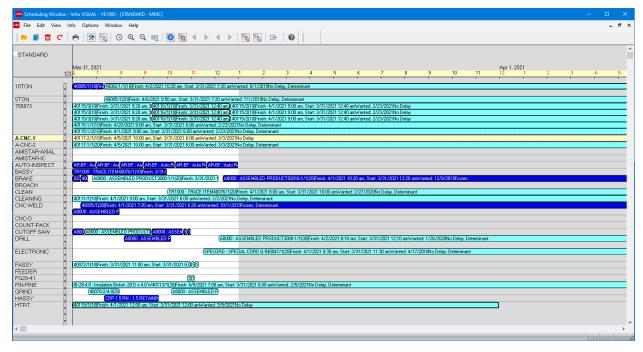
Features

- Graphical User Interface
- Predefined Reports
- Key Performance Indicators
- Web Architecture
- Minimal Hardware

Modules

- Assets
- Work Management
- Preventive Maintenance
- Materials Management
- Purchasing
- Mobile

Capacity Management Concurrent Scheduler



Use VISUAL's Concurrent Scheduling functions to help you manufacture products efficiently today and to accurately plan for long-range opportunities and changes.

Infor VISUAL's Concurrent Scheduling feature includes two powerful tools, the Global Scheduler and the Scheduling Window®, that work together to ensure the most efficient use of your materials and resources and provide the information you need to deliver your product on time.

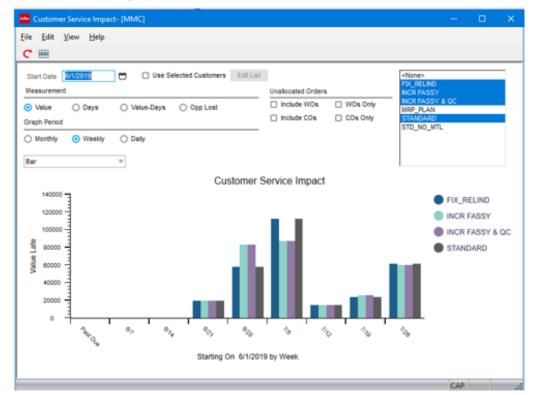
Infor VISUAL was the first software system to feature Concurrent Scheduling, which considers both material and capacity constraints when generating your shop schedule.

The Global Scheduler develops a schedule for all firmed and released work orders based on due dates, priority, and resource and material availability. The Scheduling Window shows your schedule in a full-color, graphical format. You can zoom in to closely focus on a portion of the schedule or zoom out to see the long-range plan of operations. You can quickly adjust your what-if schedule by dragging and dropping scheduled operations.

Unlike other schedulers, the Global Scheduler gives you detailed visibility on each scenario or attempt it makes to schedule a job. This gives you the most visibility in the industry into your scheduling constraints.

- Choose finite or infinite scheduling; optionally set individual work centers to infinite within a finite schedule.
- Verify material availability along with capacity.
- Use forward and backward scheduling capabilities to make the most efficient use of your resources.
- Calculate and display critical path and determinant path timelines.
- Perform a capacity analysis to determine when too much or too little capacity has been allocated to a work center, and when you have excess capacity for a resource.
- Run what-if scenarios to determine the effects of changes in capacity, load, or timing.
- Use Drag and Drop to make scheduling changes quickly and easily.

- View the comprehensive audit trail of scheduling attempts and results.
- Create shop views to focus in on your area of responsibility.
- Drill to work order details (Manufacturing Window) to view the overall status of a work order.
- Use VISUAL's Shop Floor mobile execution solution to display resource or work cell schedule throughout the production area.



Common Sense Throughput for CEOs

Use VISUAL's Common Sense Throughput to identify ways to make your business more profitable.

Throughput is a measure of productivity that considers the contribution of a job or product toward company profit. It is calculated as the price of goods sold minus the cost to produce it. Infor VISUAL Common Sense Throughput™ is a strategy for using this information to aggressively increase the profit of a manufacturing company by working a schedule that will increase throughput.

Through the use of the Common Sense Throughput strategy, Infor VISUAL uses measurements not commonly found in ERP and MES systems. VISUAL uses the Throughput Window to access a variety of reports and inquiries: Actual or Expected Throughput reports, and Utilization, Contention, and Material Constraint inquiries. These tools provide the information to be discussed at the daily Common Sense Throughput meetings.

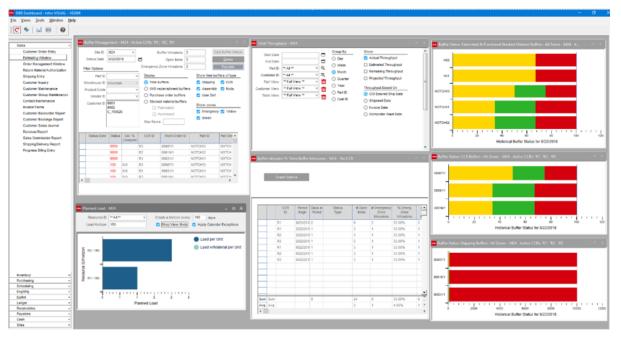
CEOs can use Common Sense Throughput to avoid incorrect decisions based on allocations and theoretical profit of a piece.

• View an audit trail that reliably identifies potential resource and material bottlenecks, both primary and secondary.

- Create throughput data for an unlimited number of schedule simulations.
- Obtain accurate measurements of absolute profit contribution.
- Graph throughput inquiries at a daily, weekly, or monthly level.
- Drill down to view shipment, costing, allocations, or work order finish date information.
- Compare and match customer orders with work orders.
- Choose to include unavailable or on hold inventory in inquiries.
- Determine the ten most frequently used resources by schedule, load/ capacity ratio, incidents of highest severity of contention, or user-defined time span.
- Create trend graphs by shop resource.

- View the past orders that have generated maximum throughput for time spent at bottleneck resources.
- Determine the orders in the future that should generate maximum throughput for time spent at bottleneck resources.

Easy Lean



Use VISUAL's Easy Lean feature to keep inventory levels low without compromising your response to your customers.

Infor VISUAL Easy Lean is a fast-to-implement solution that provides you protection for your planning and execution processes. It is a scheduling method that delivers significant results within 30-90 days. With a few small changes to your traditional planning methods, such as setting up shipping and inventory buffers, you can gain visibility into your materials and production. This visibility allows you to make better decisions, release inventory at optimal times, and smooth production flow. It helps you avoid chaotic situations on the production floor, take on increased business, and ultimately drive more money to your bottom line.

Whether you operate as a make-to-order or maketo-stock company, Infor VISUAL Easy Lean can protect your on-time deliveries through shorter lead-times and provide the critical information you need to overcome market constraints and increase business and profits. Unlike traditional scheduling solutions, Easy Lean focuses on pulling materials through the shop (Simplified Market Pull), which helps keep your inventory at optimum levels.

By incorporating shipping and inventory buffers into scheduling, you can protect both customer due dates and constraint resource schedules, and guard against low and high availability of raw materials, purchased items, common subassemblies, replacement items, and finished goods.

- Protect your ability to deliver on time every time; protect pre-production, production, semi-finished goods, and finished goods.
- Manage market constraints and increase your ability to compete in the global marketplace.
- Gain visibility into your materials and production, allowing you to make more profitable decisions.
- Respond to the market quickly.
- Reduce on-hand inventory and shorten leadtimes.
- Keep flow throughout production and stay efficient with lean business processes.
- Avoid stock-outs and misappropriation of goods.
- Quote shorter lead-times with supreme confidence and go after sales opportunities requiring aggressive deliveries.

Manufacturing Execution

Resource Schedule Mobility

	CNC W Complete Filter		CNC AUTOMATIC WELDE 0 Deviated Qty 0	R Employee ID							
			Submit Reset	Printy*							Show 50 - 🐼
	Select		Part/WO (OP)	Part Picture	Want Date/Flags	0	Avail Qty	Comp Qty	Rem Qty :	Setup Hrs Est/Act/Rem	Run Hrs Est/Act/Rem
I		•	CR14-15 - ROLLER ASSEMBLY - 14 1.5 40101/1(10)	/	^{11/1/20}		33	67	33	0000	25 8.66 8.25
		•	VF-1000 - VACUUM FURNACE 40128/1(60*)	0	4/20/21 0		0	0	1	1 0 1	0.5 0.03 0.5
I		•	A8000 - ASSEMBLED PRODUCT 9000/2(60")				4	6	4	1 0 0	5 1.09 2
			CRP+1.5 RN + 1.5 RETAINING NUT 40130/1(10)	0	4/23/21		100	0	100	0000	10 0 10
I		•	A8000 - ASSEMBLED PRODUCT 3000/1(60")		1/25/20 <mark>©</mark> ZE+ 2)		0	0	10	1 0 0	5 0.13 5
			UT-2X-8LK-16		1/16/20		1	0	1	1	0.5

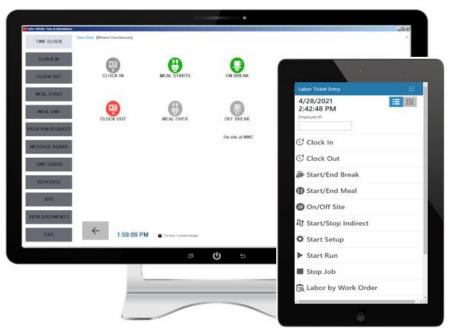
With mobile scheduling your entire operation knows what to work on next and if all materials, tools, and fixtures are available to complete the operation.

With VISUAL's mobile scheduling dispatch feature you have direct access to all actives on the shop floor. Production foreman have a real-time view into available capacity, backlog, and status of individual work orders, resources, or departments. Machine operators know what to work on next as determined by the VISUAL Scheduler, and where to locate the material to begin the job.

- Setup status boards around the facility indicating current workload within the department or work cell, indicating active jobs and job assignments.
- Use displays at a machine or resource to indicate what to work on next.
- Check on the status of a work order remotely from a mobile device.
- Remotely identify available capacity at a resource, resource group, or product line operation to determine potential delivery of a new order.
- Determine where in the shop to find the material required to begin an operation.

- View the planned delivery date of incoming purchase orders that are needed to start or complete a customer's order.
- View all drawings and attachments associated with a work order.
- Drill to all labor, material, service receipts, and finished goods receipts associated with a work order.
- Adjust production schedule at a resource or department to better align with available material, available personnel, nesting of like parts, and setup efficiencies.
- Set customer (work order) priorities indicating critical or rush jobs.
- Go paperless by implementing the entire VISUAL Shop Floor execution solution.

VISUAL Time & Attendance



Use VISUAL Time & Attendance to track your employees' time, whether they are hourly workers, pieceworkers, exempt employees, or non-exempt employees.

With Infor VISUAL Time & Attendance you can track employee attendance, manual time sheets, and manufacturing labor. Configure each shop floor Kiosk to accept any or all types of tracked transactions. User definable compensation rules allow for flexible work cycle and pay calendar definitions, multi-level premium rules, and shift differentials, among others. Infor VISUAL Time & Attendance fully supports both piecework and incentive pay.

Infor VISUAL Time & Attendance uses the compensation rules when calculating earnings and exports the data to multiple third-party payroll processors.

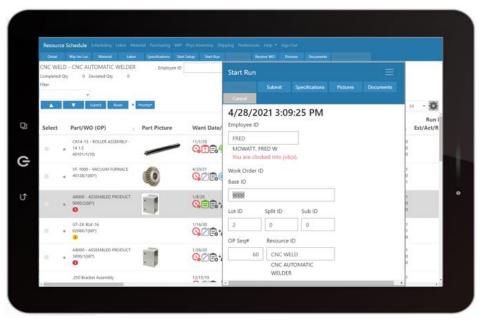
You can track information for all types of employees: hourly workers, pieceworkers, and both exempt and non-exempt salaried employees. You can set up employees to report their time with timesheets instead of the Infor VISUAL Time & Attendance Kiosk clocking functionality.

You can set up electronic time approval and electronic signature capabilities for your supervisors so that time is approved before employee earnings are calculated.

- Create extensive audit trails and employee information histories when changes are made to timesheets.
- Take advantage of paperless manufacturing labor data via Kiosks and mobile devices.
- Define holiday and payroll frequency calendars, along with paid or unpaid breaks and meals.
- Generate standard work schedules based on shift definition parameters with auto-updates
- Apply message trigger options to alert users to specific events or milestones.
- Synchronize your Infor VISUAL systems data to reduce redundant data entry.
- Enable total time accounting to comply with DCAA collection methods.
- Define different clock in and clock out rounding rules with the ability to override actual times with the scheduled time if needed.

• Assign employees to multiple user-defined groupings to enhance report filtering.

Mobile Labor Reporting



Report labor directly from the resource schedule, by scanning a barcode, or selecting from the digital WO traveler.

For timely and accurate reporting of labor activity on the shop floor, turn your mobile scheduler into a time reporting solution. With VISUAL's Shop Floor Labor Reporting module, employees can report their time directly from the resource schedule, by digital work order traveler, or scanning a printed WO traveler. Management can easily determine who's working on what by employee, work order, department, or resource.

Track an employee's time from clock in to clock out, reporting all direct and indirect time. Use alongside VISUAL's Time and Attendance solution to capture attendance, automating the payroll process.

As production steps are completed, print tracking labels using VISUAL's Label Print Utility and Loftware® Print Server for complete product identification, process automation, and barcode scanning.

- Realtime labor reporting increases productivity, promotes accuracy, and provides immediate work order status.
- Report labor with a single click on the work order operation or multiple operations.

- Enter data quickly and accurately using barcode or QCode scanners.
- Report Serial Number and Lot Control information as part of the build process.
- Enter deviation quantities with reason for deviations.
- Move work to another resource to capitalize on open capacity to improve efficiencies.
- View work order specifications, drawings, and attachments
- View in-process work orders by employee, work order, resource, or department.
- Employees can periodically review their daily or weekly time reported for accuracy.
- Print labels as product is completed at a resource for easy identification and tracking to the next step in the process.
- Deploy on any mobile or stationary device running today's popular Browsers.

Mobile Material Reporting

Subject Issue All Trace	Pictures Documents	g WIP Phys Inventory Shippin Dear Cancel						
5/3/2021	Return Issued Materials	Create move request			Create move request labels			
Base ID	Create transaction labels	Move Request ID	Status		Equip Type			
40105 Q=	Show More	Q			2500 HT Q=			
Lot ID Split ID Sub ID		Deliver To Dept ID	Deliver To Res ID	07	Deliver To Whs ID	Deliver To Lo	0 Q7	
OP Seg# Piece No		Deliver To Dir	Wip Delivery Type		Comments	MILLING	- V-	
Q=			Drop Only	~				
								\$
WO/OP Seq# Part	Part Picture	Piece# Resource Is	sue Whs ID Issue	e Loc I	ID Issue Qt	у U/M	Reqd Qty Iss Qty Rem Qty	Avail to Issue
40105/1 10	6	20	MMC-MAIN ARE	A1	Q= 0	EA	50	48
CRP-1.5 SB - 1.5 SLEEVE BEARING	200	CNC WELD - CNC AUTOMAT					2	
ຄີ							48	
40105/1 10	6	30	MMC-MAIN ARE	A1	Q= 0	EA	50	596
	E.	CNC WELD - CNC AUTOMAT					0	
CRP-1.5 SW - 1.5 SKATE WHEEL							50	
CRP-1.5 SW - 1.5 SKATE WHEEL								48
		40	MMC-MAIN ARE	A1	Q= 0	EA	50	*0

Mange all material movement via mobile devices streamlining the entire shop floor process from receiving to final shipment.

With VISUAL's Shop Floor Material Reporting, all receiving, picking, shipping, adjustments, and inventory counts can be performed at point of execution, reducing foot traffic, redundancy, and paper, while increasing efficiencies and accuracy.

VISUAL Shop Floor can be deployed on all major Browsers and is hardware independent, allowing companies to deploy on equipment suitable for the working environment.

As material is transacted, print required labels for downstream identification and shop floor routing, using VISUAL's integrated Label Print Utility and Loftware® Print Server.

- Pick work order parts and receive completed product to finished goods.
- Perform purchase orders receipts and returns.
- Perform sales order shipment and returns.
- Perform physical inventory counts more quickly, easily, and accurately, without the paper lists.

- Optimize warehouse operations by keeping inventory flowing smoothly between locations.
- Print barcode labels from any of the industrystandard barcode thermal printers.
- Improve customer service and decision making with real-time information about inventory and locations.
- Using the Part Locator, easily locate critically needed parts for a rush job, identifying inventory locations, in-process jobs having the part, or work orders creating the part.

Work-in-Process Management

1.00				Mose Report Des	and the second				
Movel	Request ID	Part ID	1000	Ausign To Emp ID		intainer ID	5)		
		Q2	Q=	FAUL.	0(=				
III Per	ding	Loading	Ready For Pic	dup 🛛 Picked U	P	Delivered			
Sort By		Pickup							
		 Assigned 	Unacsigned Both						
Shee 3	land.								Show 100 - 🕉
Selec	t ID	Status	Flags	Pickup Emp ID	Pickup L	~	Deliver T	alar	Wip Del Type
Deles						MMC-MAN		AUTO WILD	
	00026	Ready For Pickup	Q	Q	Why IC: Loc ID:	STOCKROOM	Ovpt ID:	OPERA	Wip Inventory
							Res ID;	ONC WELD	
10.	00027	Ready For Pickup		Q	Whs ID: Loc ID:	MMC-MAIN STOCKROOM	Dept ID:	AUTO WELD OPERA	Depp Only
_							Res ID:	CNC WELD	
11	00028	Ready For Pickup		Q	Wha ID: Loc ID:	MMC-MAIN STOCKROOM	Dept ID;	AUTO WELD OPERA	Wip Inventory
					COCIU	STUCKSOUM	Res ID:	ONC WELD	
11	00030	Picked Up		PAUL Q	What D:	MMC-MAIN	Dept ID:	AUTO WELD	Wip Inventory
				Augusta and	Loc ID:	STOCKROOM	Res (D)	OPERA CNC WELD	
	00032	Ready For Pickup	Ca E	Q	What D:	MMC-MAIN	Dept ID:	AUTO WELD	Deep Only
			C0 =	M	Log ID:	STOCKROOM		OPERA	

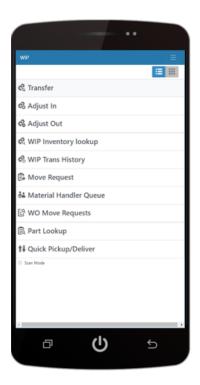
Manage work-in-process component and in-process material throughout the manufacturing process.

With VISUAL's Shop Floor WIP Management solution, employees will no longer search endlessly for parts on the shop floor. Inventory locations can now be assigned to waiting component and in-process parts while queued up for the next build step, eliminating wasted search time, or worse yet, having to repurchase or rebuild the "missing part".

Additionally, as parts are picked or completed in production, employees can request a pickup and delivery to the next operation. Material handlers simply monitor the Material Handler Queue streamlining the pickup and delivery of product throughout the production facility.

- Assign WIP locations to a warehouse or use freeform locations for tracking.
- When it's time to begin a job, easily locate all material issued or purchased to WIP for a specific work order.
- Improve material logistic efficiencies by utilizing the Material Handler Dispatch dashboard, indicating when, where, and what is required to move material.

• Create a single scan Move Request for a combined pick to easily deliver and track in WIP. (e.g. picking a pallet of parts for a WO)



- Create Move Requests for material requiring pickup, specifying drop only or placement in a WIP location.
- Easily identify WIP inventory present at a resource, warehouse, location, or department.
- Reassign a location to a part being moved, making room for additional parts.
- Label all material for clear identification and downstream processing.

Material Planning Master Scheduling & MRP

File	Edit 1	/iew Info	Options	Notes N	Aacro Windov	v Help														- 6
9	с 🖷	⊜ ∢	► \$	\$	8 🖽 💼		F 🗩 🔝 🖸	O =≈ 0	2 🗇 🗳	• 🖪 🔺		6 🍸 👌		0						
-	D MMC		t ID > 26-120																	
	ated	Drawing ID	10 9 20-120		oduct code	ia, 🖣	Primary Whs	ASTERS, LOCK	ING 4°, P/N	IBT Transi										
		awing Rev No			Commodity		Primary Loc		Leadtime	Buffer (in davs)										
	cked 💟 Di	Planner			order Policy OrdP	0.00	Total On Hand	0		adtime (in days)	-									
utol	ssue 🗆	Buyer			Leadtime	0	Total On Hold	0	Demd H	orizon (in days)	0									
spti	Regd 🗌	Active ECN			Safety	0	Netable	0	Late	st Buffer Status										
	eTrkd	Eng ID			ns On Hand		Pref Vendor ID			rgency Stock %										
bs	olete 🗆	U/M	EA	W	hs On Hold		Min/Max/Mult		Repl	enishment Level										
ire	house ID 🛛	All Warehouses	s v A	II Wareho	uses															
	Demand Warehouse	Date Required	Total Qty Required	Qty Issued	Qty Stat Required	t	Peg to	Customer ID	Internal Demand	Internal Demand Stat	Demand Dimer (# Pieces, L*V		Moved Qty	Supply Warehouse	Order ID	Qty Ordered	Qty Received	Net Qty Due	Due Date	Ris
м	MC-MAIN	8/5/2019	10	0	10 H	C 02121/1,	Cust FINMAN, PO#	FINMAN				- 11		MMC-SEC	P PO-30034/2	▶ 21	0	21	4/18/2018	4/18/
м	MC-MAIN	8/5/2019	10	0	10 H	C 02121/10	Cust FINMAN, PO#	► FINMAN				1								
м	MC-MAIN	8/5/2019	10	0	10 H	C 02121/11	Cust FINMAN, PO#	► FINMAN				191		MMC-MAIN	P PO-30364/3	▶ 200	0	200	5/20/2020	5/20/2
м	MC-MAIN	8/5/2019	10	0	10 H		Cust FINMAN, PO#					181								
м	MC-MAIN	8/5/2019	10	0	10 H		Cust FINMAN, PO#					171								
-	MC-MAIN	8/5/2019	10	0	10 H		Cust FINMAN, PO#					161								
м	MC-MAIN	8/5/2019	10	0	10 H	C 02121/5	Cust FINMAN, PO#	FINMAN				151								
м	MC-MAIN	8/5/2019	10	0	10 H	C 02121/6	Cust FINMAN, PO#	FINMAN				141								
м	MC-MAIN	8/5/2019	10	0	10 H	C 02121/7	Cust FINMAN, PO#	FINMAN				131								
м	MC-MAIN	8/5/2019	10	0	10 H		Cust FINMAN, PO#					121								
м	MC-MAIN	8/5/2019	10	0	10 H	C 02121/9.	Cust FINMAN, PO#	▶ FINMAN				111								
-	MC-SEC	1/19/2021	30	0		WH 00001/1		•				111		MMC-MAIN	WH 00001/1	▶ 30	0	30	1/21/2021	1/19/2

Use VISUAL's Material Requirements Planning features to ensure you have the items you need to meet customer demand. Material Planning Window provides a 360-degree view into an item demand and supply netting.

Manage the balance between supply and demand with the Material Requirements Planning (MRP) module. The MRP module provides a comprehensive analysis of your material situation, including the suggested action to restore balance. It suggests when to release supply orders (for either purchased or fabricated items), based on the most up-to-date supply and demand information available. MRP helps reduce inventory, increase manufacturing productivity, and ultimately facilitates cash flow.

Working with MRP, the Master Production Schedule (MPS) module translates your business plan, including your forecasted demand, into a production plan using firm planned orders in a true multi-level, optional component scheduling environment. With MPS driving the manufacturing process, you can avoid shortages, costly expediting, last minute rescheduling, and inefficient allocation of resources.

 Integrate forecasts, master schedule items, sales orders, and firm-planned orders for MRP processing.

- Choose between various planning policy options including discrete, minimum/maximum order quantity, fixed period, period supply, etc.
- Explode all assembly schedules into component requirements and choose between including or excluding firmed, released, unreleased, closed, or canceled requirements.
- Review and implement rescheduling recommendations for work orders and purchase orders based on actual production and demand schedules by severity exceptions.
- Choose regenerative processing or net change for level-by-level processing.
- Peg MRP planned orders to the next and toplevel assemblies.
- Generate material reports with options for netting methods, various sort orders, and other filtering options.

- Generate MRP by independent warehouses, view supply and demand separately in these warehouses.
- Consolidate planned items within the Master Production Schedule.
- Produce master schedules and forecasts for any level in the Bill of Material for any kind of item.
- Maintain separate forecasts by customer.
- Visualize everything you need to know in one place. The Material Planning Window gives you visibility into both Purchasing and Production plans.

Advanced Material Planning

File Edit View I	nfo Option	s Notes	Macro Wir	dow Hel	2															- 0
						o 🕫 🖉	e 🖨 🖾	Bh 🔺	Z Z	8	ៅ	i 0								
Site ID MMC v	Part ID ▶ 47					LEET HALE OF M														
						Planning Period Detai		имс								o x				
bricated 💟 Draw			Product code	NJ MOLD	Primary	File View Options														
chased Drawing Re Stocked Pla			Commodity Order Policy			rile view options											-			
	anner Buyer		Leadtime	laster sched	uled Total On 10 Total Or	Planning Period	9/2/2021 - 9/1/20	21	< >											
IsptRead Active			Safety		0 N4	Beginning Inventory	-90	Gros	s Forecast		0	Current MPS	2	0						
	ing ID 0	· · · · · · · · · · · · · · · · · · ·	Whs On Hand		Pref Ven	MRP Planned Orders	20		er Demand		0 Project	ed Inventory	-7	D						
Obsolete 🗆	U/M EA		Whs On Hold		Min/Max	Current Firmed Orders Gross Supply	-70		nt Demand ss Demand		0									
arehouse ID All Wareh		All Wareh			_						0									
						Show Active Forecasts			/pe: Forecast 8/24/2021	8/25/2021	8/26/2021	8/27/2021	8/28/2021	3/29/2021	8/30/2021	8/31/2021				
Short Parts C All Exce	eptions Demai	nd Fences:	30, 60 (Site)		Current Monthl	Beginning Inventory	-90	-90	-90	8/25/2021 -90	-90	-90	-90	s/28/2021 -90		-90				
	4/2/2021	5/2/2021	6/2/2021	7/2/2021	8/2/2021 9/	MRP Planned Orders	-90	-90	-90	-90	-90		-90	-90		-90	8/2/2022	9/2/2022	10/2/2022	11/2/
leginning Inventory	130	5	-30	-110	-90	Succested MRP Release	20	•								•	250	250	250	
RP Planned Orders	0	5	20	20	20	Current Firmed Orders	0	0	0	0	0	0	0	0	0	0	0	0	0	
uggested MRP Release		5	20	20	20	Gross Supply	-90	-90	-90	-90	-90	-90	-90	-90	-90	-90				
urrent Firmed Orders	35	0	0	0	0												0	0	0	
ross Supply	165	10	-10	-90	-70	Customer Demand	0	0	0	0	0	0	0	0	0	0	250	250	250	
						Dependent Demand	0	0	0	0	0	0	0	0	0	0				
Customer Demand	160	40	100	0	0	Gross Demand	0	0	0	0	0	0	0	0	0	0	0	0	0	
ependent Demand	0	0			0												0	0	0	
Gross Demand	160	40		0	0	Projected Inventory	-90	-90	-90	-90	-90		-90	-90		-90	0	0	0	
roas penana	100		100	· ·	° –	Current MPS	0	0	0	0	0	0	0	0	0	0		•	v	
rojected Inventory	5	-30	-110	-90	-70	<									_	>	250	250	250	
urrent MPS	20	-30		-90	-70	< Order ID	Status	Order Qh	/ Qty Due				mer ID Ven				250	250	250	
Trent MPS	20	20	20	20	20	Urder ID	500005	Order uty	r uty but	wantu	ale Releas	se bate Cust	mer ID Ven	IOF ID VI	arenouse iD C	onsignment	U	U	U	
					_															
۲ <u>ا</u>																				
Exception																				
Date																				
	der 40122 Ove					\square											-			
	e Order PO-300					\vdash														
	r Order 02155																L			
	r Order 02155					<										>				
6/1/2021 Custome	r Order 02155	Over Due																		

Use VISUAL's Advanced Material Planning toolset to create planning calendars with projected need within each planning timeframe with drill-down to daily inventory positioning within the planning timeframe.

The Infor VISUAL Advanced Material Planning module helps you manage material requirements by showing summarized Supply, Demand and Forecast information. Summarized information is shown in buckets of time that you define – anywhere from 1 day to 1 year. Because the data is summarized, you can plan for the big picture without the need to manually read and analyze all the details. But when you need the details, they are just one click away.

You can add color-coding to demand fences that you set up. You will know at-a-glance if the demand is real, forecasted or a combination of both. Multiple forecasts can be managed and displayed providing additional insight in the planning process.

Originally designed to accommodate the needs of make-to-stock and repetitive manufacturers, the Advanced Material Planning window provides practical functionality for the make-to-order manufacturer with the bulk release of planned materials. These planned materials, whether for production or purchase, can be consolidated or further delineated in released orders.

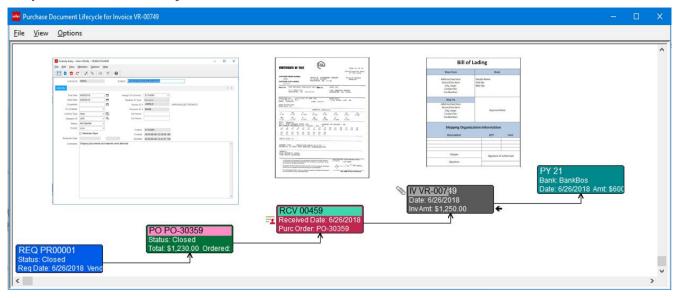
• Facilitate intelligent planning, viewing, and managing of items with multiple Planning

Calendars (i.e., daily, weekly, monthly, etc.) and multiple warehouses.

- Drill down to view item details for customer orders, work orders, purchase orders, and planned orders while viewing summary information by time period.
- Drill down to the daily inventory positioning for a precise view into demand and supply netting.
- Master schedule planned items from the Master Production Schedule window, including manipulation/consolidation of customer forecast data.
- Be alerted to exception conditions and view system-recommended remedial actions.
- Firm multiple planned orders for a variety of items for a specified date range.
- Define Planning Bills of Material that include sub-assemblies for real or planned items.
- Create alternate Master Production Schedule scenarios via Planning Forecasts.

- Identify multi-level item relationships and specify the percentage of each subordinate item to the parent.
- Generate MRP by independent warehouses, view supply and demand separately in these warehouses.

Supply Chain & Inventory Management Request for Quote to Payment



Visually determine where an item is in the supply chain. Has it been ordered, received, in transit, issued to the work order, or paid?

The Infor VISUAL document lifecycle provides a graphical view of the supply side, with complete drill-through functionality to all related documents. Users can add attachments, copy in emails, record comments, and schedule follow-ups or reminders associated with a document or previous activity. You can automatically send notifications to internal and external stakeholders when an event occurs. For example, a shop floor supervisor can be notified when a critical material for a job is scanned in at the receiving dock.

From any document within the supply chain a user can "click-through' the entire lifecycle, including drilling directly into the work order requiring the material.

No more jumping from menu to menu to get answers. With Infor VISUAL the relationship of the documents is graphically depicted with an easy point-and-click to all levels of detail, improving efficiencies across the organization.

Infor VISUAL's core feature set includes request for quotation through to cash disbursements, with approvals and three-way matching rules to prevent errors and enforce accounting control points. Companies can also determine what document data elements that want to audit for changes, indicating who change what and when.

Purchase Management

urch	ase Order Entry	y - Info	or VISUAL -	VE1000/S	YSADM											Vendor View - EAST	
Edi	t View Info	o 0	otions No	otes Ma	icros Help											Config	
1	1 T C	\sim) 🛛 🏂 🖂 🛈 💷 🕅 🕺	K 🛛 🛛	A 8	•	0 🖷		8 8	🔊 😒	Image:	3. 1	» %	Chart	
_	Site D			-	Pur from/Ship to Contact Dispate							-		d	Þ	Vendor Tota	IIS
	Order Date			18		-										726 -	_
	Our Order ID				PRECISION ELECTRONICS INC. 1401 Main Ave SW		Status	Release	bd	Ŧ							
	Vendor ID	<u> </u>			Hickory, NC 28602		FOB	SHIPPIN	IG POINT	Ŧ						653.4	
	ired Recy Date	·			US - UNITED STATES		Ship via	UPS GF	ROUND	Ŧ							
		51212	010				Buyer	SYSAD	DM								
	e Delivery Date	_					Ship-to ID									580.8	
Pro	mise Ship Date			_ =		Sales	Order ID									1	
	Warehouse ID			EQ.	Price Breaks by Header Site	Internal Cu	stomer ID									508.2	
	Currency ID	* (USE)) S	$\overline{\mathbf{v}}$	Internal Order Use Cust VAT/Tax	, SO VAT/Tax	Shipto ID									1	
																435.6	
.n#	Part ID	ľά	Quantity	Site	D Part R Description	Vendor Part ID	U/M	1 10	Unit Price	Disc%	Extension	Freight	# Pieces	Length	Wit	1	
	E-100-0104	•	4,000	MMC	CAPACITOR, CER, .10uF 5% 25V	E-100-0104	EA		0.01	0.000	\$40.00	\$0.00				363	
	E-100-0224	•	1,000	MMC	CAPACITOR, CER, 2.2uF 10% 25V	E-100-0224	EA		0.01	0.000	\$10.00	\$0.00					
	E-100-0471	•	5,000	MMC	CAPACITOR, CER, 470pF 10% 25V	E-100-0471	EA		0.01	0.000	\$50.00	\$0.00				290.4-	
	E-101-0224	Þ	6,000	MMC	CAPACITOR, TANT, 2.2uF 10% 25V	E-101-0224	EA		0.01	0.000	\$60.00	\$0.00					
	E-300-0103	Þ	8,000	MMC	RESISTOR, 10K 1/8W 5%	E-300-0103	EA		0.01	0.000	\$80.00	\$0.00				217.8	
	E-300-0104	Þ		MMC	RESISTOR, 100K 1/8W 5%	E-300-0104	EA		0.01	0.000	\$3.00	\$0.00					
	E-300-0221	Þ		MMC	RESISTOR, 220 Ohms 1/8W 5%	E-300-0221	EA			0.000	\$5.00	\$0.00					
	E-300-0471	Þ	950	MMC	RESISTOR, 470 Ohms 1/8W 5%	E-300-0471	EA		0.01	0.000	\$9.50	\$0.00				145.2-	
																72.6	
_															>		
ú	2%/10 days,	Net 30		IQ.								Order 1	Total	\$257.	50		
erms	276/10 days,											Total Fre	eight	\$0.	00	 Orders Received Inv 	oxces 🔵 Total
erme	276/10 days,																
erms	276/10 days,																

VISUAL's Purchase Order Entry window handles all types of purchases: inventoried items, supply items, outside service operations pertaining to a manufacturing order, and subcontracted items that require sending components to the vendor.

Maintain control of inventory, enhance your cash flow, and shorten delivery times with Infor VISUAL's purchasing module. Infor VISUAL helps you to easily coordinate material purchases by providing online decision support that simplifies record keeping. Use Infor VISUAL to handle all types of purchases, including inventoried items, supply items, outside service operations pertaining to a manufacturing order, and subcontracted items that require you to send components to the vendor. Drop shipments can include specific locations other than the primary ship-to address, such as various warehouses or customer locations.

Infor VISUAL's purchasing module provides standard form reports such as purchase orders, acknowledgments, and order lists for purchasing personnel, as well as analytical accounts payable related reports, including purchase order lists and accrual reports.

- Enter purchase orders, order receipts, and returns in real-time and let Infor VISUAL automatically calculate the adjustments to POs.
- Purchase one-time materials directly to a job without having to assign internal item numbers.
- Link a PO line item to a specific job requiring that item for complete visibility and flow-through of all related costs to the job.
- Automatically issue material pegged to a specific job, eliminating double entries.
- Specify multiple item lines on a PO, each having its own multi-line delivery schedule for time-phased delivery based on production schedules.
- Establish approved vendor lists for each item, including quantity discounts, lead-times, and the vendor's and/or manufacturer's item number for cross-referencing.

- Generate vendor RFQs (Request for Quote) that can be easily converted to a Purchase Order.
- Create vendor purchase requisitions, with routing through approval processes with pointand-click purchase order creation from approved requisitions.
- Use standard reports and on-screen views to review all requirements not covered by purchasing; compare on-hand, on order, and allocated levels at a glance; and view suggested purchase dates by item, product, or commodity.
- Automate purchase accruals for product received but not yet invoiced.
- Maintain Blanket Purchase Orders, supporting multiple delivery schedules and shipping addresses.
- Easily view vendor and item history, including last price paid, previous suppliers, and delivery performance.

Inventory Management

Material Pla	anning Windov	w - Infor VISI	UAL - VE10	100 - [3/16PI	ATE]															-	
	View Info																				_ 8
3 C (9 🖶 🖣	▶ 4	\$	9 II '	Ê	- & A	i 🗊 😼	9 🗘 🔁	8 🗆 🤅	è 🖪 🔺	/ /	% 🝸 🛛	3	0							
Site ID MMC	T Pr	art ID + 3/16P	LATE			≣ ◀		3/16 DIMENSI	ONAL STEEL	DIATE											
bricated	Drawing			roduct code			Primary Whs			IBT Tran	sit 0										
rchased 💟	Drawing Rev No			Commodity			Primary Loc	AREA3		e Buffer (in day											
Stocked utolssue	Planne Buve		-	Order Policy Leadtime	Discre	te 10	Total On Hand Total On Hold	4,453.		eadtime (in day Horizon (in day											
sptReqd 🗌	Active ECN			Safety		0	Netable	4,453.		est Buffer Stat											
ieceTrkd 🗹 Dbsolete 🗌	Engl	LBS		/hs On Hand Whs On Hold			Pref Vendor ID Min/Max/Mult	HOOSTE		ergency Stock											
	All Warehouse		All Wareho				mavnlax/Mult		Ke	premishiment Lev	/ei										
					01-1	Dente	0	late and	later at	8 1 B	Deres 4 Direc	Declarated	Harris	0		01	Not Ob .	Dura Data	01-0-1-	01-1	Outra D
Demand Warehous	Date Required	Total Qty Required	Qty Issued	Qty Required	Stat	Peg to	Customer ID	Internal Demand	Internal Demand Stat	(# Pieces, L*V	r Demand Dime (# Pieces, L*V		Moved Qty	Suppl Wareho		d Received	Net Qty Due	Due Date	Ris Date	Stat	Order ID
	12/20/2019	1.0625	0.0000	1.0625	U	02060/1	+			1,10.0000*2.0	1,10.0000*2.0	4,452.6275									
	5/4/2021	1.3300	0.0000			40084/1	•				100,1.0000*0										
	5/4/2021	2,061.9150	0.0000	2,061.9150	R	02006/1/MMC	-10			50,34.5000*2	2 50,34.5000*2	4,684.3825		MMC-MA	N 2,295.00	00 0.000	2,295.000	0 4/27/2018	3/2/2018	R	P PO-30004/
-							Part View - M	MMC - 3/16PLA						info	Vendor View	- EAST - HO			×		
							Config							Co	nfig						
						- F	Chart							С	nart						
						ľ		Part Ava	ilability		-					Vendo	r Totals				
							4.45 k -			_				27	3.36 k-			_			
							4.01 k								8.72 k						
-							3.56 k 3.12 k								1.09 k						
							2.67 k								5.81 k						
							2.23 k								.18 k						
							1.78 k								0.54 k						
							1.34 k								.91 k						
							445.37								64 k -						
-							0				·				• -						
							On H	and 🔵 Demand 🌒	On Order 🔵 A	vailable					• •	rders 🔵 Receive	d 🌒 Invoices	Total			
								,,,,,	r		-					,		-			
									T	I III 🗉 🗉								- 💶 🛄 🗎			

Use the Material Planning window to perform in-depth, time-phased, netting evaluations of your complete supply and demand situation for your items.

Take control over your inventory with Infor VISUAL. You can easily access accurate, up-todate information about your inventory throughout your company. Infor VISUAL automates the process of tracking items by adjusting inventory whenever you create a transaction involving an item.

Inventory items can be designated as purchased, manufactured, stocked, or non-stocked so that you can immediately place a purchase order or issue a job order when an item is in demand. Infor VISUAL also allows you to easily track material and costs on a per-job basis. The Material Planning window provides an online, indepth, time-phased, netting evaluation of your complete supply and demand timeline across all items and warehouses. The extensive on-screen visuals and reporting capabilities of Infor VISUAL provide complete profiles of any item in the system.

 Assign comprehensive item definitions including variable length item numbers up to 30 characters long, extended item descriptions, user definable fields, and supplier information.

- Stock goods in one unit of measure while purchasing, selling, and/or consuming on a work order in another unit of measure.
- Assign multiple warehouse locations for an item and/or multiple locations within a single warehouse.
- Easily transfer items between locations or warehouses.
- Automatically issue materials by work order, operation set, resource, or sub-assembly.
- Consume floor stock items automatically as steps are completed.
- Set up specialized item pricing such as quantity and discounted pricing, contract pricing, etc., for both purchasing and selling.
- Perform automated physical inventories, cycle counting, and ABC analysis.
- Capture costs at actual, standard, FIFO, LIFO either by part or part location.

Interbranch Transfers

	Branch Tra	ansfer Entry - Infor VISUA	4L -	VE1000/SYSADM														
Ed	lit View	Info Options Not	es	Macros Help														
3	• 🏛	C 👼 🖬 🖣) 🛛 🖉 🗧	. /	00		0 🖷) e , e ,	1	s 15	÷						
Desi	Order Da From Whse To Whse ired Ship Da	e D MMC F D *00001 ate * 1/19/2021 b * MMC-SEC F MMC-MAIN ate * 1/19/2021 ate * 1/21/2021 E * 1/		SECONDARY WA 54321 West Indus Fairfield, NJ 07645 US - UNITED STAT MAIN WAREHOUS 220 North Main St Keene. NH 03213	trial Boulevar ES E - MAJESTIC 9874	MAJESTIC M. rd C MANUFAC	Carr Shi	tatus Relea ier ID p Via	sed V V								<	1
	Transit Day	ays 2		4														
Ln#			Ĩ.	Pa Desc		līđ	Qty Shipped	Qty Received	Transit Location ID	U/N	1 🗖	Unit Price	Extension	Specs	Stock Order Qty	Demand Qty Allocated	Deman Fulfil	
1	30	26-1202-40	► CA	Desc STERS, LOCKING 4",	ription P/N 41100-0	091-0000	Shipped 0	Received 0	Location ID TRANSIT	EA	1 10	100.00	\$3,000.00		Order Qty 30	Allocated 0	Fulfi	led
1 2	30 10	26-1202-40 26-1203-40	► CA	Desc ASTERS, LOCKING 4", ASTERS, NON-LOCKIN	ription P/N 41100-0 IG 4", P/N 410	091-0000	Shipped 0 0	Received 0 0	Location ID TRANSIT TRANSIT	EA EA	1 10		\$3,000.00 \$200.00		Order Qty 30 10	Allocated 0	Fulfi	led
1	30 10	26-1202-40 26-1203-40	► CA	Desc STERS, LOCKING 4",	ription P/N 41100-0 IG 4", P/N 410	091-0000	Shipped 0	Received 0 0	Location ID TRANSIT	EA	/ ≣α	100.00	\$3,000.00		Order Qty 30	Allocated 0	Fulfi	

Use VISUAL's Interbranch Transfer feature to accurately track the movement of item quantities between warehouses.

- Use Infor VISUAL's Interbranch Transfers (IBT) to accurately track the movement of item quantities between warehouses. IBTs have their own shipping documents that include detailed shipping information. You can assign supply to outgoing IBTs and demand from incoming IBT lines, and ship and receive IBT quantities.
- Enter detailed shipping information.
- Assign supply to outgoing IBTs and demand from incoming IBT lines.
- Track inventory between warehouses.
- Receive up-to-the-second information about items and quantities.
- Enter, ship, and receive transfers quickly and easily.
- View and control IBTs in the Material Planning window.
- Print required shipping manifests and documents.

Dimensional Inventory Tracking

Fi	le Edit	View	Info	Options	Notes	Ma	cro	Wi	ndow	Help														-	. 8
B	C I		•		\$. \$.	Ş				÷	B	Σ	1	Ċ,	C	₹	δ	÷ 4	b 🖪		/ /	1 %	Y	P	10
Site	DMMC		Par	rt ID ▶ 3/16	PLATE					īđ	••	6		3/10	S DIN	IENSIO	NAL 3	STEEL P	LATE						
abr	icated 🗆	Dra	wing ID			Proc	duct c	ode				Prima	ary Wh	MM	C-MA	JN			IBT	Transit		0			
urc	hased 🛃	Drawing	Rev No			С	ommo	dity				Prim	ary Lo	ARE	EA3			Leadtime	Buffer (i	in days)		0			
St	ocked 🗌		Planner			Or	der P	Inco	entory P													×			
	olssue 🗌		Buyer				Lead	IIIV	entory P	leces												\sim			
	tReqd 🗌	Acti	ve ECN				Si		Site ID		Part ID		Ware	house	In	Locatio	n D	# Pieces	Length	Width	Heigh				
	solete 🗌		Eng ID	LBS		Whs	On F s On	H	MMC	_	PLATE	-	MMC			AREA1		1	8	4	0	SQ			
00	solete 🗆		0///	105		wh	son	\vdash	MMC		PLATE		MMC		-	AREAS		6	8	4	0	SQ			
Var	ehouse ID	All War	ehouse	s ⊽	All Ware	hous	es	\vdash	MMC		PLATE		MMC			AREAS		1	10	4 60	0	SQ			
Т	Demand	D	ate	Total Otv	Qty		Q	\vdash													-		hiecte	d	Move
	Warehou	se Req	uired	Required		đ	Requ	\vdash	MMC		PLATE		MMC			AREA3		1	15	20	0	SQ	antit	у	Qt
Т		12/20	/2019	1.062	5 0.00	000	1		MMC		PLATE		MMC			AREA3		75	18	60	0	SQ	52.62	275	
1		5/4/2	021	1.330	0 0.00	000	1		MMC	3/16	PLATE		MMC	MAIN		AREA3		1	22	45	0	SQ	51.29	975	
+		5/4/2	021	2.061.915	0 0.00	00 2	.061		MMC	3/16	PLATE		MMC-	MAIN		AREA2		1	24	30	0	SQ	84.38	325	
+																									
+																									
+																									
+							-1																		
+							_	<														>			
+							-		Primary D)imensia	on Sort					Second	lary D	imension	Sort						
+									Leng	h O	Width	0) Heigh	t .		O Len	ath	Widtl	h O	Height					
+							-		Cong		- Charles	0		-		0 200		- ···/							
									Ok		Cance	el	S	earch		Send to	Exce	al 🔽 S	earching	🗆 De	scending	9			
								_							-										

Use VISUAL's Dimension Inventory Tracking features to view your inventory by height, weight, and other dimensional characteristics.

Infor VISUAL's Dimensional Inventory Tracking feature provides you with an added level of control over your inventoried items. Instead of simply seeing the total inventory quantity and stocking unit of measure, you have a view into the dimensional characteristics of the item. You can issue a specified number of pieces by dimension and then let the system make the necessary conversions to issue the correct total order quantity.

Using Dimensional Inventory Tracking, any transaction involving an item causes all associated values to be immediately adjusted. You can purchase, receive, and enter a material requirement simply by entering the number of pieces of material, the required dimensions, and the warehouse location. Dimensional Inventory Tracking can also perform a physical inventory when you specify the number of pieces and dimensions of those pieces.

• Define up to three dimensions and an unlimited number of dimensional records for each item.

- Specify Unit of Measure conversions for materials.
- Calculate purchase costs automatically.
- Issue/return from WIP as well as adjust in/out for drop management.
- Receive partial pieces that differ in size than those listed on the originating purchase order.
- Track inventory by location of pieces within the plant for managing drops.
- Take a full physical inventory by specifying the number of pieces and their dimensions.

Lot & Serial Traceability

le	Options													
	Wareh	ouse ** All **		•] Show Qty Re	maining > 0								
	Loc	ation		\forall										
	Туре	Date Received	Location ID	Trace ID	Trace Transaction Qty	Workorder ID	Purchase Order ID	Customer Order ID	Batch #	Lot#	Heat Range	Score Code	Expiration Date	Warehous
	Receipt	6/27/2018	AREA3	47747	10		PO-30363/1		666788-12	47747	401	2.34		MMC-MAIN
	Issue	6/27/2018	AREA3	47747	-10			02101/1	666788-12	47747	401	2.34		MMC-MAIN
	Receipt	3/2/2019	AREA3	Lot-8756	25		PO-30006/1		Batch-54342	Lot-8756	400	2	6/30/2019	MMC-MAIN
	Issue	6/27/2018	AREA3	Lot-8756	-1			02100/1	Batch-54342	Lot-8756	400	2	6/30/2019	MMC-MAIN
	Issue	6/27/2018	AREA3	Lot-8756	-12			02102/1	Batch-54342	Lot-8756	400	2	6/30/2019	MMC-MAIN
	Receipt	3/2/2019	AREA3	Lot-8875	60		PO-30006/1		Batch-54654	Lot-8875	401	2	6/30/2019	MMC-MAIN
	Receipt	3/2/2019	AREA3	Lot-8922	75		PO-30006/1		Batch-54723	Lot-8922	398	1.75	6/30/2019	MMC-MAIN
	Receipt	3/2/2019	AREA3	Lot-9065	40		PO-30006/1		Batch-55152	Lot-9065	377	2.10	6/30/2019	MMC-MAIN
7														
<														

Use VISUAL's Lot and Traceability feature to track items from receipt of materials from the vendor through delivery to the customer.

Infor VISUAL Lot & Serial Traceability feature is designed for manufacturers who require more stringent control over product tracking. Lot & Serial Traceability provides this control by establishing trace profiles for each lot number, serial number, or other grouping of an item, and by automatically tracking each item as it flows through your plant. You can assign additional information including a description, expiration date, and other user-definable attributes required by your organization or customers.

Lot & Serial Traceability tracks the item from cradle to grave, from receipt of materials from your supplier through delivery of the product to the customer, as well as all intermediate levels. As jobs move through the plant, operators can be prompted for additional information when consuming material or completing operations. You can use inquiry capabilities to review the flow of material lots and serialized items as they move through the manufacturing process.

- Customize item traceability requirements and specify special tracking requirements by item.
- Assign alphabetic and numeric properties to trace items.
- Assign lot numbers for purchased materials at receipt or for finished products coming from the shop floor.

- Track raw material lot numbers.
- Use the description, expiration date, and userdefined fields to track information for each lot.
- Assign serial numbers to finished products and components used within a Bill of Material.
- Trace a customer shipment back to the raw material lot or serial numbers used to produce the finished item--cradle to grave traceability.
- Perform online inquiries by item for lot numbers and serial numbers received or shipped as well as inventory balances.

VISUAL Project Management VISUAL Project Core

	5DNPRJ - [MMCNA - BICYCLEX50/0]															
Edit View Status Chang	e Info Options Window Help															-
DADEC >	(🖻 🖬 🗆 🕆 🐘 🛸 🕬		C. \$ 6	* * *	* *	9 🕷 %	¥= ¥ā %	0.4	1 B -	B 0						
	••••••••••		40 - 50			0.0	4- 45	-	п 🖷 —							
YCLEX50/0 +																
04(4/27/20														_		R) BICYCLEX50
EXAMINATION D EXAMINATION 4 40 EXAMINATION 4 40 EXAMINATI	3.0000	- WBS 9.7 3.0000 - WBS 9.7	(R) BICYCLEX50 3.0000 - WBS 9.	3.000	CYCLEX50-1 D - WBS 9.7	3.00	BICYCLEX50-8 00 - WBS 9.6 6/2021) - (4/2)	3.0000	VCLEX50-5 - WBS 9.5 (021) - (4/2)	(R) BICYCLEX50-4 3.0000 - WBS 9.4 (4/26/2021) - (4/26/		R) BICYCLE 0000 - WB 4/26/2021)	EX50-3 85 9.3 - (4/25)	1) BICYCLEX5 0000 - WBS 9 /26/2021) - (4 10 SPEC ASS	0-3	3 0000 - WBS 9 (4/26/2021) - (4/2 10 SPEC ASSE
50 SPEC ASSEMBIO		021) - (4/25/2 PEC ASSEMB 10 SPEC ASSEMB	(4/26/2021) - (4/ 10 SPEC ASSE		2021) - (4/2) SPEC ASSEMB	0	SPEC ASSEME	10 5	PEC ASSEMB	10 SPEC ASSEMB		10 SPEC A	ISSEMB			
70 ROADTEST - V	3.0000 - WBS 9.1		·							Project Status - 80	VCLDX50					×
	(4/23/2021) - (4/23/) 10 DOCUMENTATI									Project WBS Code	Project Sub El	Project CLIN	Project Project Seq No Resource	QuoteLn	Cost Source	Actual Cest
										9.0						\$133,462.09
										9.0	0		10 EXAMINATION		960/1	\$17,354.70 \$4,275.05
													10 EXAMINATION 10 EXAMINATION		AP Invoices	\$4,275.05
									100				40 EXAMINATION		General Journals	\$3,372.00
	Project Summary - Infor VISUAL - S	SSDNPRJ							×				50 SPEC ASSEMBL		General Journals	\$1,000.00
	File Edit Maintain View Info	Options Help											60 EXAMINATION		General Journals	\$5,000.00
	The care mandant they mus	options (http											70 ROADTEST		General Journals	\$2,000.00
		0 0 0								9.1	1					\$3,950.90
		A FI W A											10 SPEC ASSEMBL	0	950/1	\$3,650.90
													10 SPEC ASSEMBL	C	General Journals	\$300.00
		General Project Filters	4 Þ Sur	mmary Type(s)	Variance 7	hreshold				9.10	11	FDOC				\$10,000.00
	Project +		Bus	iget Spread	1								10 DOCUMENTATIO	2	General Journals	\$10,000.00
	Project Window	Site D MMCNA V		ned Value	Type		14 A			9.2	2					\$709.42
	Project Maintenance	Project ID + BICYCLEX50 III,	Est	mate at Completi	Amount								10 SPEC ASSEMBL		951/1	\$190.87
				luals	Pungatis								10 SPEC ASSEMBL	0	General Journals	\$518.55
	Project Summary Window			nedule Variance						93	3		10 SPEC ASSEMBL		952/5	\$1,224.60
	Rate Management	Current version 🔲 Lock as baseline	Cos	st Variance	•					_			10 SPEC ASSEMBL 10 SPEC ASSEMBL		952/5 General Journals	\$0.00
	Project Billing Entry									9.4			10 SPEC ASSEMED		General Journals	\$1,224.60
			Cost Var		Cost Var		Actual		-	9.4	•		10 SPEC ASSEMBL		953/1	\$276.00
	Provisional Rate Billing Inquiry	Detail	Hours	Cost	Hours	Cost	Hours	Cost	-	9.5	5		TV SPEC PADENES		9231	\$3,454,02
	Project Revenue Recognition	WBS - Seg No - Cost Cat - Dept	to Date	to Date	this Year	this Year	to Date	to Date					10 SPEC ASSEMBL	0	954/1	\$3,209,37
	G/L Burden Mapping Mainten	9.0 - 10 - ENGINEERING - ADMIN	0	\$0.00			0	\$0.00	-				10 SPEC ASSEMBL		General Journals	\$245.45
			-						-	95	6					\$3,018.00
	Contracts +	9.0 - 10 - MATERIAL - ASSEMBLEX	0	(\$500.00)			0	\$500.00					10 SPEC ASSEMBL	0	955/1	\$3,018.00
	Inventory +	9.0 - 20 - ENGINEERING - ADMIN	-0.01	(\$4,274.45)			0.01	\$4,274.45		9.7,1	7					\$1,578.65
	Purchasing +	9.0 - 20 - MATERIAL - ASSEMBLEX	0	(\$877.19)			0	\$877.19					10 SPEC ASSEMBL		956/1	\$0.00
		9.0 - 30 - ENGNEERING - ADMIN	-0.03	(\$.45)			0.03	\$.45					10 SPEC ASSEMBL		BICYCLEXS0/1	\$356.26
	Scheduling +												10 SPEC ASSEMBL		Inventory Trans	\$313.91
	Eng/Mfg +	9.0 - 40 - MATERIAL - ASSEMBLEX	0	(\$1,000.00)			0	\$1,000.00	2	-			10 SPEC ASSEMBL	-	AP invoices	\$901.62
	EqMnt +	9.0 - 50 - ENGINEERING - ADMIN	-0.01	(\$.15)			0.01	\$.15		9.7.1	8		10 SPEC ASSEMBL	-	957/1	\$190.90 \$0.00
	Ledger +	9.0 - 50 - MATERIAL - ASSEMBLEX	0	(\$1,877.19)			0	\$1,877.19					10 SPEC ASSEMBL		Inventory Trans	\$5.00
	Receivables +	9.0 - 60 - ENGNEERING - ADMIN	-0.48	(\$4,274,68)			0.48	\$4,274.68	-1	972	10		TV SPEC ASSEMBL			\$788.15
	Pavables +										1		10 SPEC ASSEMBL	2	955/1	\$14.18
	Cash +	Total	3.81	(\$115,694.56)	0	\$0.00	35.44	\$119,659.46	÷				10 SPEC ASSEMBL		Inventory Trans	3549.97
		<							>				10 SPEC ASSEMBL		AP Involces	\$225.00
	Stes +									97.2	9					\$266,965.78
															1959	\$90.935.55
													10 SPEC ASSEMBL			
										Citar			10 SPEC ASSEMBL	C]	9591	340,935,55

Use VISUAL Project to consolidate multiple enterprise wide activities and work orders into a single control point to capture costs and manage overall deliverable.

Your project-oriented customers need complex goods built to specification and delivered within budget. Your project managers need real-time integrated tools to track revenues, expenses, and profitability. VISUAL Project automates workflow, increases efficiency, and, most importantly, promotes customer satisfaction. VISUAL project helps facilitates teamwork and encourages the exchange of information.

Infor VISUAL Project helps you control project lifecycles with tools for:

- Separate Request for Proposal capabilities with specific project references for each estimate.
- Multiple Project Billing/Invoicing Methods, such as Milestone, Shipment, Progress, and Time and Materials.
- Project Budgeting and Costing by Work Breakdown Structure, allowing time phased comparison and variance reporting.
- Project Inventory Management, including MRP by Project, Commingling Options, Virtual

Project Warehouses, and Customer-Owned Material Control.

- Project Profitability Tracking by Project and/or Business Line.
- Bi-directional integration with Microsoft Project.
- Project scheduling capabilities with visibility to linked Production Orders.

e Edit View Maintain Info	Option	s Macros Help										
🗄 🗈 🏛 C 🗐 🖷 🖣	►	▼ 🔒 🗄	ABC 🕺 😧	F . F .								
	I	Site ID 1	* MMC		stic Manufactu	ring Company, Inc.						
Project +	I	Project ID	WT-001	10	Descriptio	INDESCTRUCTO CANTEE	N					
Project Window	I	Project Type	CONTRACT		Contract Typ	e FFP	īq					
Project Maintenance	I	Division		E.	Summary Coo							
Project Summary Window	I	Business Line		10		с [-					
Rate Management		Customer ID				/Target Cost				-		
Project Billing Entry				ΓQ	FIGECLEAC	7 harget Cost						
Provisional Rate Billing Inquiry	Doc	ument Currency ID	(USD) \$	Ŧ		Project ID 1641 Wastern Ad	īα, ◀ ▶	Summary Detail		4 ⊳		
Project Revenue Recognition		Create Project W	arehouse	D	E E	AC Version 04						
G/L Burden Mapping Mainten		DCM Cognizance		De	f	ersion Date 4/4/2015	õ	Tar	et Price			
	<u> </u>					TC Version 06		Tar	get Cost	\$0.00		
	Te	rms Notes I	User Defined WBS C	odes Cust C	- LINKED E	Lock		Target Profit/Fee	Amount	\$0.00		
Contracts +		Code	Description	-	-	Current Version		Target Profit/Fee		0.00%		
Inventory +	LE	1.0	Descripti	n	1							
Purchasing +	\vdash	1.0	Complete Project Contract Deliverab	-		Baseline						
Scheduling +	\vdash		Cap Mechanism	•	-		Actuals for		Linked	Current Formal EAC		
Eng/Mfg +	⊢⊢	1.1.1	Cap Mechanism Protective Sleeve		-	Current Actual Amt		Linked ETC Amts	Informal EAC Amts	w/o Res	Reserve Amounts	Formal EAC w/Res
EqMnt +	\vdash	1.1.2	Hi Impact Plastic Be		Hours		.00 70.00		1,869.08	0.00		0.0
edger +	\vdash				Labor	\$760			\$36,681.60	\$0.00		\$0.0
Receivables + Payables +		1.2	Project Manageme	T.	Material	\$8,285			\$8,285.80	\$0.00		\$0.0
Cash +	<				ODC		.00 \$0.00		\$0.00	\$0.00		\$0.0
Sites +	1				Total Dire				\$44,967.40	\$0.00	\$0.00	\$0.0
	1				Burden v				\$37,096.01	\$0.00		\$0.0
					COI		.00 \$0.00		\$0.00	\$0.00		\$0.0
					Total Burg	len \$1,114	.41 \$1,114.41	\$35,981.60	\$37,096.01	\$0.00	\$0.00	\$0.0
					Project Tot	als \$10.160	.21 \$10,100.2	\$71,963.20	\$82,063.41	\$0.00	\$0.00	\$0.0

VISUAL Project – Aerospace & Defense

Project Aerospace and Defense features support complex contract tracking, audit, and reporting requirements.

Infor VISUAL Aerospace & Defense (A&D) solution expands the VISUAL Project functionality in Infor VISUAL with additional contract and reporting features for the Aerospace & Defense industry.

A&D customers have complex requirements and regulations. Their contracts and financial managers need real-time integrated tools to track revenues, expenses, and contract compliance requirements. VISUAL A&D automates procedures, increases visibility, and most importantly, promotes customer satisfaction. This solution facilitates teamwork and information reporting.

Infor VISUAL A&D helps you control contracts, project lifecycles, and financial reporting with tools for:

- Project/Contract Administration, including flowing down of terms and conditions.
- Separate Request for Proposal capabilities with specific project references for each estimate.
- Multiple Project Billing/Invoicing Methods, such as Milestone, Shipment, Progress, and Time and Materials.

- Multiple Project Revenue Recognition Methods, such as Cost Plus Earned Fee, Shipment, Percentage of Completion, and Milestone, including multi-currency capabilities.
- Managing and controlling Complex Overhead Rates, including multi-year rates, waterfall burdening, and retroactive rate adjustment capability.
- Project Costing by Work Breakdown Structure, including Earned Value Reporting.
- Project Funds Tracking.
- Bi-directional integration with Microsoft® Project.
- Accounting Records compliant with DCAA, FAR and CAS.

Infor Quality Management



Infor Quality Management helps address all your quality needs, from incoming, in process, and outgoing product, to devices used and skill set of employees. Eliminate having to go through another painful audit by implementing IQM.

Increasing productivity while maintaining and improving quality is one of the primary goals for every manufacturer. When you have effective systems and processes in place, quality and productivity don't have to be competing goals each can reinforce the other in your efforts to improve long term results. Infor Quality Management brings control, consistency, and predictability to your product lifecycle and supply management activities, so you can bring products to market faster, with superior quality performance.

Leverage experience

Establish, track, and manage every engineering activity and supply chain expectation, while supporting business growth and profitability goals with a functionally rich, easy-to-use quality management system that extends and integrates quality performance management across all aspects of your business.

Infor Quality Management provides tools to help you automate associated design, pre-production, production, and post-production activities. Expertly manage business performance and easily collect, control, and analyze quality system data.

Engineering and Product Management:

Advanced Product Quality Planning (APQP) and Production Part Approval Process (PPAP)

								APGP Maintenan				
APQP I	D						Status Contd	I not been of Art	-			
0000003	5		Assign	mantStatu	5 A	sagement.	Status Conto	The Stops of Mrs	11°			
000000	4		APG	° Project ID	APQ.	21						
000000	3			Program	Vehic	te Mounter	1					
0000003	z			Patit		FM0001						
000000	1		0	lustomer ID	ABL	//N						
				- 85								
			Step	3				Status Ind	Assigned To	Due Date	Closed Date	
					úre Po				Assigned To	Due Date	Closed Date	
		:	1.01	Plan and D				Ck				^
		1	1.01	Plan and D 1 Voice of	the Card	OFTICE T		Ok Ok	Internal TONY - TONY MOREVES	5/15/2001	5/10/0001	^
			1.01	Plan and D 1 Voice of 1 1.1.1 Mark	ito Curá at Rese	arch	Quelity Informeli	Ok Ok Ok				î
			1.01	Plan and D 1 Voice of 1.1.1 Mark 1.1.2 Histo	ite Curi at Rese xicel We	erch erch sind	Quelity Informeti	Ok Ok Ok	Internal TONY - TONY MOREYES Internat TONY TONY MOREYES	5/15/2001 5/15/2001 5/15/2001	5/10/2001 5/20/2001 5/15/2001	^
			1.01	Plan and D 1 Voice of 1 1, 1, 1 Mode 1, 1, 2 Histo 1, 1, 3 Tear	the Casil at Rese xicel We n Experi	erch erch manty and onco		Ck Ck Ck 0k 9 Ck	Internal TONY - TONY MOREYES Internal TONY TONY MOREYES Internal TONY - TONY MOREYES Internal JK - JOSEPH P. KELLY	5152001 5152001 5152001 5152001	5/10/00/1 5/20/20/1 5/15/20/1 5/15/20/1	^
			1.01	Plan and D 1 Voice of 1.1.1 Mark 1.1.2 Histo	the Cash at Rose xicel We n Experi Plan/Ma	ornor arch manty and once alkoling Str	aliegy	Ok Ok Ok Ok Ok Ok	Internal TONY - TONY MOREYES Internal TONY TONY MOREYES Internal TONY - TONY MOREYES	5152001 5152001 5152001 5152001 5152001 5152001	5/10/2001 5/20/2001 5/15/2001	
			1.01	Plan and D 1 Voice of 1 1, 1, 1 Mole 1, 1, 2 Histo 1, 1, 3 Tear 2 Duniness 3 Product?	the Cash at Rose xical We Depen Flamble Process I	omer arch manty and ance alketing Str Denchmark	alogy Data	Ok	Internal TONY - TONY MORENES Internat TONY TONY MORENES Internat TONY TONY MORENES Internat JAK - JOSEPH P. RELLY Internat TONY CONFERENCES Internat TONY MORENES	5152001 5152001 5152001 5152001 5152001 5152001 5152001	5/10/001 5/20/2001 5/15/2001 5/15/2001 5/12/2001	
			1.01	Plan and D 1 Voice of 1 1, 1, 1 Meth 1, 1, 2 Histo 1, 1, 3 Tear 2 Dusiness	Ino Cust at Rose ricel We Experi Flamble Process Tocess	andor anch manty and anco akoting Str Benchmank Assumption	alogy Data	Ok Ok Ok Ok Ok Ok Ok Ok Ok	Internal TONY - TONY MOREYES Internal TONY TONY MOREYES Internal TONY - TONY MOREYES Internal JK - JOSEPH P - KELLY Internal TONY - TONY MOREYES	5152001 5152001 5152001 5152001 5152001 5152001 5152001	5/10/0001 5/20/2001 5/15/2001 5/15/2001 5/12/0001 5/30/2001	
			1.01 1. 1. 1. 1. 1. 1. 1.	Plan and D 1 Voice of 1 1, 1, 1 Mode 1, 1, 2 Histo 1, 1, 3 Tear 2 Duniness 3 Product?	Ino Cust at Rose xicel We Experi Process I hocess I tobacity	andor anch manty and anco akoting Str Benchmank Assumption	alogy Data	Ok Ok Ok Ok Ok Ok Ok Ok Ok Ok	Internal TONY -TONY MOREYES Internal TONY TONY MOREYES Internal TONY TONY MOREYES Internal JAC - JOSEPH P. RELLY Internal TONY - TONY MOREYES Internal MURIAL MURIAY P. ALMOTO Internat MURIAL MURIAY P. ALMOTO	5152001 5152001 5152001 5152001 5152001 5152001 5152001 5152001	5/10/0001 5/20/2001 5/15/2001 5/15/2001 5/12/2001 5/30/2001 5/30/2001	
			1.01 1. 1. 1. 1. 1. 1. 1. 1. 1. 1.	Plan and D 1 Voice of 1.1.1 Mark 1.1.2 Histo 1.1.3 Tear 2 Duniness 3 Product? 4 Product? 5 Product?	Ino Cust at Rese ricel We Paces Paces Tocess Tocess Intuoto rinputs	andor anch manty and anco akoting Str Benchmank Assumption	alogy Data	Ok Ok	Internal TONY - TONY MORE/YES Internal TONY TONY MORE/YES Internal TONY TONY MORE/YES Internal R- 2005/PIP - RELLY Internal TONY - TONY MORE/YES Internal MURAU - MURAY P. AUMOTO Internal MURAU - MURAY P. AUMOTO Internal MURAU - MURAY P. 2000	5152001 5152001 5152001 5152001 5152001 5152001 5152001 5152001 5152001	5/10/201 5/20/201 5/15/201 5/15/201 5/15/201 5/15/201 5/15/201 5/15/201	

Manage engineering processes from concept and design through all phases of product development.

Engineering Project Management

Initiate and drive short- and long-term engineering activities such as new product development, new OEM projects, and other critical activities.

Product Data Management (PDM)

Unite item master information, Bill of Material detail, design characteristics, and key production

specifications into one database environment to achieve complete control over products.

Document Management

Centralize the location, change history, and document audits for electronic and physical documents.

Inspection Plans, FMEAs, and Control Plans

Maintain critical product and process specifications with associated equipment, device, inspection, and control charting as defined in Product Data Management and Process Management.

Create inspection plans linked to statistical process control (SPC) for engineering review and evaluation.

Equipment and Tooling Management

Use tools for preventive and reactive maintenance, including equipment and tooling lists, integrated ERP and Preventive Maintenance scheduling, work order generation, spare part and equipment usage, Preventive Maintenance records, and more.

Calibration and Device Studies

Document, schedule, and track devices and test equipment for calibration.

System	•	Root	•	Adm	nistrati	en •	Co	60.77 . F	ncabor	-	Cor	itrol =		Docum	entati	in •	Lq	* Inomos	Mo	dulos •	•		.≢ Uip i	(~
🗃 🖨													a											
																					Xiwr - R Cl	ad 🗖		
												9	Study	ID: NO	ECND	IS Cha	ar No: 1							
1.782200	_																						1	
1.590000			_				_			-			-											
1 113330																							• UCL	
1.122230	-						_	_	_	_	_		_										 LCL 	
1.122338																							• X5.4	
0.1122200																								
0.72220																								
D	7730																					49170	2001	
CL:		15686	r i	u: [14	155017	LC	2:	0.0	1017	1													
1.00000	_																							
4.00088	-																							
3.00000	-																						0 UCL 0 CL	
200000																							o LOL o Ronge	
1.00010	Ē	Gergan, O	17/200	1.2																			O scale	
10000	L																							
																						417(2)	97	
CL:		\$5000	0 L	n:	3.0	01850	LC	2:	0.8	\$5.50	5													

Use IQM's robust control charts to maintain critical product specifications and analyze test data.

Integrated Process Management (IPM)

Identify problems that can positively or negatively impact operations before the product reaches shipping or material review board personnel.

Process Capability & Statistical Process Control (SPC)

Prepare control charts and perform management direction, planning, gage capability, process control and capability analysis, sampling plan preparation, and process detail documentation.

Supply Chain Management:

Use IQM to work with teams of your employees, your customers, and your suppliers to establish, track, and manage every engineering activity and supply chain expectation.

Customer, Supplier, and Employee Communication

Involve suppliers, customers, and employees through documented and addressed feedback, advanced quality planning, and individual or team training.

Skills, Training, Qualifications, Productivity, and Performance Tracking

Develop, track, inventory, schedule, and perform time-consuming tasks involved in managing human resources.

Skip-lot and Vendor Performance Management

Manage either manual or automated ERP/Regular incoming and ERP/Skip-lot inspections for customer-specified and internal receiving requirements.

Automated Preventive Maintenance (PM) Scheduling

Schedule and track all preventive and reactive maintenance.

Nonconformance's (NCM) and Quality Traceability

Detect, assign, and track continuous improvement activities using complete problem-solving details.

Corrective Actions and 8 Discipline (8D) Reports

Manage assignments and performance with the system-wide task manager.

Cost of Quality and Audit Management

Assess and control overall business performance and establish best direction for bottom line improvement.

Task Management Workflow Tools

System-wide Task Management and Enterprise Team Collaboration

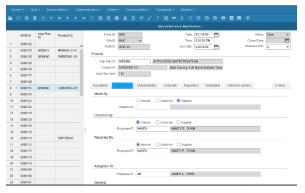
Use the single point-of-reference window, My To Do List, to analyze all activities within the system, access employee work overload conditions, reassess priorities, and assign additional human resources.

Projects Management

Record, schedule, and track resource usage and project assignment completion.

Multi-Vendor Workflow

Manage your end-to-end business strategy from product conceptualization to multi-site worldwide distribution with the manufacturing business process as the central point.



Use VISUAL Quality Management to continuously improve your products and processes.

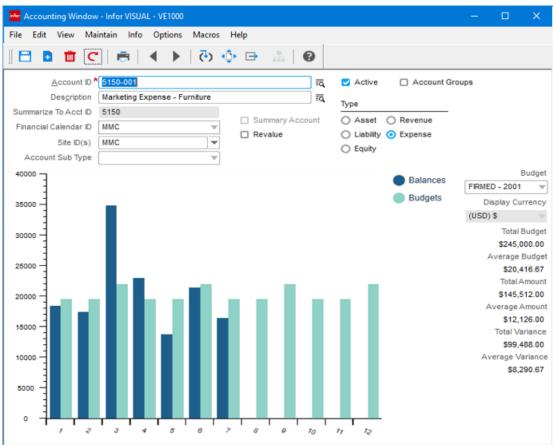
Email Integration

Employ email messaging in conjunction with direct database driven notification and activity tracking for individuals inside and outside the company.

Sys	tem	• Rool •	- Administrati:	on * Communication * Control	Documentation	r * Equipment * M	odules *	≢ Unpin ~
								×
		Entity ID:	MVC	*				^
		playee ID."		STEVEL COMMINGS				
		Start Date:	C					
		End Date:	6/28/2018					
		Reviewed	Module	Name	ID	Due Date	Description	
1	•		COLLECT	Product Data Collection	0000128	2/10/2004	91217-A-1 - 40 - MI PRODUCTS	
2			NCM	Nonconformence Disposition	0000087	3/17/2004	310HARNESS Fine Laboratories Cable Assembly 30	
3			NCM	Nonconformance - Disposition	0000100	04/2007	V-6243-001 Paintearth Energy Services Example 0.80	
4			PPAP MANA	PPAP - Equipment/Tooling	0000005	4/1/2006	1SPCTEST A	

VISUAL Quality Management tracks the tasks assigned to employees so you and your staff can see their to-do lists at-a glance. You can access the modules you need to complete the tasks directly from the to-do list.

Financial Management



Use VISUAL Financials fully integrated, single database, multi-entity multi-site solution to efficiently address all your enterprise's accounting needs.

VISUAL Financials

Infor VISUAL Financials provides a total enterprise solution for your accounting needs. Infor VISUAL Financials helps you compete in the global marketplace by offering multi-currency capabilities and handling consolidation of disparate charts of accounts between subsidiaries as well as differing system currencies. You can automatically create vouchers, generate invoices, and credit memos, write checks on-the-fly, create customized reports, and post and create journal entries.

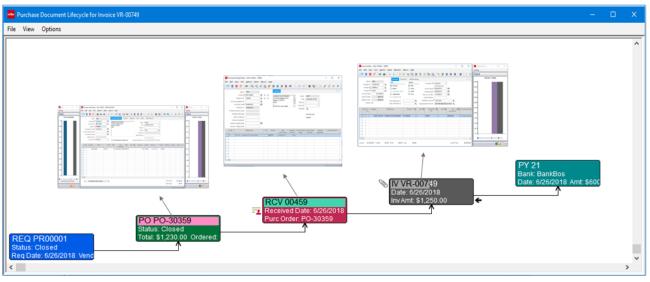
Infor VISUAL Financials includes Accounts Payable, Accounts Receivable, General Ledger, Cash Management, and Cash Book, that are fully integrated with Infor VISUAL ERP, providing a seamless transfer of information with complete drill-down to all levels of detail. Information is accurate, current, and eliminates the need for repetitive data entry. Each of the Infor VISUAL Financials modules is a fully functional system within itself—together they comprise a powerful set of tools for addressing the total accounting needs of your business.

General Ledger

- Define a Chart of Accounts that mirrors your enterprise structure.
- Select from multiple graphical display options to review the G/L, including multi-level drill-down from sub-ledger batch to transaction levels
- Select the G/L reporting calendar method; Monthly, 4-4-5, 13 Period, or a user-defined value.
- Create multiple financial entities for consolidated reporting.

- Take advantage of Infor VISUAL's full multicurrency support.
- Utilize account groups and dimensions to further extend you consolidation and reporting needs.
- Create recurring journals, reversal journals, and rules-based allocations.
- Post to multiple fiscal periods (including the future year), subject to definable controls.
- Review financial information by printing standard G/L reports.
- Create customized financial reports with the G/L Report Writer; including alternate G/L structures based on user defined groupings, multi-periods, and budget comparisons.

Accounts Payable



With complete visibility of the entire purchase lifecycle, workflow, automated alerts, and three-way matching, VISUAL Accounts Payable ensures cost accuracy and enforces accounting safeguards.

- Implement three way matching with variance safeguards to prevent the saving and posting of invoices with large purchase order out-ofpolicy variances.
- Create vouchers automatically through POs/receipts matching, including Sub-total and Grand Total amount details.
- Apply credit memos to open vendor invoices.
- Create recurring vouchers and specify the frequency.
- Assign vendor accounts to specific A/P control accounts on the G/L.
- Print vendor checks for invoices scheduled for payment.
- Review extensive A/P information available on standard A/P reports.
- Create individual document postings or summarized postings to the General Ledger for all accounts payable processing.
- Post miscellaneous charges to a work order, such as installation services, shipping services, or other non-material related charges.

- Create and maintain multiple remit-to addresses.
- Allow for a flexible payment schedule negotiated with any of your vendors.
- Write checks on-the-fly in support of immediate payment of invoices.
- Record value-added tax and report duty.
- Track landed costs and freight charges.
- Identify and drill-down to payment history in a variety of ways, including Vendor Inquiry and Document Lifecycle views.

Accounts Receivable

					· •		≍ %1	× 12 1		UD 🚠 🗄	🖻 🛛 🛛 🖼		26 <u>30</u>	11 10			
	ID MM	с		eneral Sol	ld To/Bil	I To Distrib	ution										4 ⊳
Invoice	D [V-6	S011MFG	١٩	Туре													
ustomer	ID 🕇 AB	LMAN	IQ.	 Invoice 	1	Void	Receival	bles Acct * 1010-0	00	I IQ							
Salesrep	ID MA	RK	liq	Memo			Prepaid	I Order ID		I IQ				Inter Custor	mer View —		
voice Tot	tal 🗌	\$4,462.50		Unapplie			Prepaid I	Invoice ID		I I G				Config			
aid to Da	ate	\$2,500.00		Invoice Date				Terms 2%/10	days,Net 30, Fre	IQ.				Chart			_
alance Du		\$1,962.50		Posting Date			User Dim		۳ą					Ghart	Oundament Tak		_
Printed (-	6/2019		Currency ID			User Dim	ension 2	۳ą						Customer Tota	ais	
Posted (US DO	ILLAR								700 k 630 k	Credit Limit		
.n# Qui	antity	Referenc	e	Order ID	Ln#	Packlist ID	Ln#	G/L ★	5 G/LAcco	unt Description	Amount	Comm%	User Dimer	560 k-			
	-							Account ID						490 k 420 k			
1		ASSEMBLED PRO	DUCT 9	0000	▶1	50009PK	▶1		Gross Sales - I	Oomestic	\$4,250.00			350 k			
2		MAST						1253-000	Sales Tax		\$212.50	0		280 k- 210 k-			
_														140 k		edit Balance	
-														70 k			
														1 · ·			
														• •	rders 🔵 Shipped 🌒 Invo	ices 🌒 Total	
																•• 1 1 E	÷
_																	

You can create customer invoices in a variety of ways – automatically during the shipping process, as standalone invoices, or recurring invoices.

- Generate A/R invoices automatically from shipping activities in Infor VISUAL, emailing invoices directly to customers.
- Assign customer accounts to specific A/R control accounts on the G/L.
- Report customer prepayments and have Infor VISUAL automatically deduct the amount of the prepayment or credit from the invoice total.
- Generate credit memos from returns in Infor VISUAL.
- Create credit memos for price adjustments, then apply them to open invoices.
- Apply cash receipts to specific customer invoices and determine how overpayments and underpayments should be handled.
- Review extensive A/R information available on standard A/R reports, such as Aged Receivables, Customer History, and Customer Statements.
- On-screen review with drill-back capabilities using Document Lifecycle views or Customer Inquiry.

- Create journal entries for Infor VISUAL Financials General Ledger because of A/R processing.
- Share A/R customer payment and credit data with a variety of stakeholders, including customer service reps and sales reps.
- Manage credit risk customers with Collection Schedules.
- Create collection activities to provide diarytracking capabilities with follow-up notifications.

Infor VISUAL 10 Functionality Overview

Cash Management Window

File Edit View Info O	ptions Windows	Help											-	- 8
3 🗈 🏛 C 👼	🍫 (\$, \$;	\$6_\$6	\$ N *] 👪 💵	. II. M								
Category	1/2018 (Actual)	2/2018 (Actual)	3/2018 (Actual)	4/2018 (Current)	5/2018 (Prj & Frc)	6/2018 (Prj & Frc)	7/2018 (Prj & Frc)	8/2018 (Projected)	9/2018 (Projected)	10/2018 (Projected)	11/2018 (Projected)	12/2018 (Projected)	1/2019 (Projected))
ash In	\$50,573.90	\$11,429.59	\$4,254.36	\$7,018.99	\$256.00	\$1,500.00	\$0.00							
ash In - Loan			\$150,000.00		\$12,000.00	\$12,000.00	\$12,000.00							
ash In - Deferred Revenue			\$37,500.00			\$12,500.00	🔤 Cash Mar	agement Window - Inf	or VISUAL - VE10	00 - [Q1-2001]		-		
ash In - Domestic Sales				\$6,710.00	\$86,455.00	\$24,926.25	🏪 File Edit	View Info Opti	ons Windows	Help			- @ × (00
ash In - Stamping Sales								💼 C 💼 🧕	\$, \$;	\$ \$	ы 🗶 🚠	0		
sh In - Furniture Sales										Q1-2001				
ish In - Telephone Sales							2000000 -			Q1-2001			3	90
ash In - Sales Tax				\$266.00										
ish In - G&A Miscellaneous							1800000							
ash In - Other Income							1800000					_		
ash Out							100000							
ash out - A/P	\$20,349.66	\$9,322.68	\$8,015.00				1400000							
ish Out -Dom Inventory				\$37,609.15	\$9,581.95	\$136,070.50	1200000							
ish out-Furniture Inventory					\$0.00		1200000							
ish out-Stamping Inventory					\$0.00		1000000 -							
ish out-Telephone Inventory					\$0.00		800000							
ash Out - Loan				\$150,000.00			300000							
ash Out - Other Expense							eccoco -							
ash Out - Freight							400000							
ash Out - G&A Miscellaneous								_						
ginning Balance	\$29,899.80	\$60,124.04	\$62,230.95	\$245,970.31	\$72,356.15	\$161,485.20	200000							80
ash In	\$50,573.90	\$11,429.59	\$191,754.36	\$13,994.99	\$98,711.00	\$50,926.25	•							90
ash Out	\$20,349.66	\$9,322.68	\$8,015.00	\$187,609.15	\$9,581.95	\$136,070.50	1/20	22018 32018 4201	81050 B1050	12018 82018 82018	10/2018 11/2018 12/2018	1/2010 2/2010 3/2010	12010 S2010	00
nding Balance	\$60,124.04	\$62,230.95	\$245,970.31	\$72,356.15	\$161,485.20	\$76,340.95								70

Use VISUAL Financials' Cash Management window to develop accurate cash flow forecasts and review actual cash flow data.

- Predict future cash flows based on actual trends using the online real-time capability of Cash Management.
- Filter cash plans by specific corporate entity or combine multiple entities for a consolidated view of your organization's cash position and/or forecast.
- Create unlimited cash plans.
- Integrate actual cash performance, as well as projected and forecast data.
- Use the Setup Wizard to guide you through the creation process.
- Choose between multiple view capabilities to turn off/on actual, projected, and forecasted data.
- Customize your window with various graphical display capabilities.
- Generate standard performance reports for payment, receipts, and shipments.

Cash Book

- Mirror the bank statement and filter the Cash Book display to view only those items that correspond to the period covered.
- Post bank adjustments to the G/L during the reconciliation process.
- Set cleared items individually, by range or by group, and mark as cleared.
- Add multiple or single line adjustments with the click of a button.
- Drill down and open any item in its native context, simply by double-clicking on the desired record line.
- Balance display control totals to easily check and compare to bank control totals.
- Generate standard reports, including Cash Receipts Register, Cash Payments Register, Cash Book and Bank Reconciliation.

Cost Accounting

Detai		Has	Has Excpns	%	Close Date	Long Description	Part Description	Scheduled Start Date	Scheduler Finish Dat	d	Could Received	Allocated F	ulfilled Prin	ted Comp	ty Qty				_	
100/2	R			50%	Date	Base ModelTo be used by Engine		5/5/2021	5/6/2021		Filish Date City	S S	S S	10 4	ly Gly					
9000/2 Op# 10	C				11/19/2019	Cut to print +/002		12/5/2019	12/5/2019	11	12/8/2019	0	0		10					
-9000/2 Op# 10 Pc# 10	c			100%		This is an expanded note capabi	1/8" FLAT STOCK					100	100		10	00				
9000/2 Op# 10 Pc# 20	C			100%		This is an expanded note capabi	1/4" ROUND STOCK			-	Estimated, Actual and Proj	and the second second							n x	
9000/2 Op# 10 Pc# 30	R			100%		Cut per drawing. Have fabricate	25 SS Plate			_									- ⁴	
9000/2 Op# 20	C			100%	9/11/2020	Bend along horizontal center		12/23/2019	12/24/201	File	View Info Find O	ptions								
9000/2 Op# 25	C				9/11/2020			12/24/2019		∍	🗵 🖬 🍸 🏋	4 1 1	View	PDF For	rmat					
9000/2 Op# 30	C			100%	9/11/2020	3 1/4 Holes as per print, - XX		12/24/2019	12/24/201		Detail	Quantity	Estimated	Actual	Variance	Projected	Est. Total	Act. Total		
-9000/2 Op# 30 Pc# 10	R			0%													Hours	Hours	Hours	_
- 9000/2 Op# 40	C				9/11/2020	Grind to tolerance.		12/24/2019	12/24/201		9000/2 - A8000 - ASSEMBL 10 CUTOFF SAW - DO-AL	10	10,952.31	16,442.15 3,146.69	-5,489.84 937.31	17,730.48	120.75	89.85 5.52	30.90	
-9000/2 Op# 50	c				9/11/2020	Do a good job, one of which you		12/24/2019	12/26/201	-	10 COTOFF SAW - DO-AL B1241 - 1/8" FLAT STOCK	10	4,084.00	3,146.69	937.31	3,146.69	3.00	5.52	-2.52	
9000/2 Op# 60	R			60%		Weld 2 sub details per print		5/5/2021	5/5/2021		B3242 - 1/4" ROUND STOP	200	3.000.00	2,132.70	867.30	2 132 70				
P 9000-1/2	P			0%		.167 Upper Housing		5/5/2021	5/5/2021		CR 25 SS PL 9000 - 25 5	26.13	0.00	0.00	0.00	0.00				
@ 9000-1/2 Op# 10	0				6/20/2019	Be sure to use up drops first		6/22/2019	6/23/2019		20 SHEAR - SHEARING	10	98.45	29.59	68.86	29.59	3.50	0.83	2.67	
-9000-1/2 Op# 10 Pc# 10	c			100%	0202010	This is an expanded note capabi	1/#" ELAT STOCK	OFEFE LOTS	ULUEUTO.		25 SHEAR - SHEARING	10	0.00	27.25	-27.25	27.25	0.00	0.50	-0.50	
-9000-1/2 Op# 20	c				9/8/2020	Bend to spec.	IN TERT STOCK	12/23/2019	12/23/201	-	30 DRILL - STANLEY DRILL	10	114.00	86.97	27.03	86.97	3.00	3.27	-0.27	
9000-1/2 Op# 20	c				9/8/2020	Drill final holes		12/23/2019	12/26/201	_	A8000F -	10	0.00	0.00	0.00	0.00				
B 9000-2/2	P			0%	37072020	.167 Guide Track		5/5/2021	5/5/2021		40 GRND - GRINDERS	10	76.00	18,13	57.87	18.13	2.00	0.70	1.30	
⊕ 9000-2/2 Op# 10	C				9/14/2020	Cut to print +/002		12/24/2019	12/24/201	-	50 MLL - G & L MLL 60 CNC WELD - CNC AUTC	10	357.50 3.613.69	22.18 12,789.22	335.32 -9,175.53	22.18 12.899.22	5.50	0.40	5.10	
-9000-2/2 Op# 10 Pc# 10	c			100%	3/14/2020	This is an expanded note capabi	WE BOUND STOCK	12/24/2019	12/24/201	-	9000-1/2167 Upper Ho	10	907.70	454.58	453.12	454.58	6.00	1.09	4.91	
-9000-2/2 Op# 10 Pc# 10	c		H	100%		This is an expanded note capabil			-		10 SHEAR - SHEARING	10	270.00	177.15	92.85	177.15	3.00	0.50	2.50	
-9000-2/2 Op# 20	c				9/11/2020	Deburr both ends	The The stock	12/24/2019	12/24/201		B1242 - 1/4" FLAT STOC	10	150.00	149.90	0.10	149.90				
-9000-2/2 Op# 30	c		П		9/11/2020	Turn ends to 1/8 inch diameter. 0		12/24/2019	12/26/201		20 BRAKE - BENDING DE	10	252.00	181.38	70.62	181.38	5.25	3.66	1.59	
-9000-2/2 Op# 40	c				9/15/2020	Heat Treat According to specific		12/24/2010	12/20/201		30 DRILL - STANLEY DRI	10	385.70	96.05	289.65	96.05	10.15	5.00	5.15	
-9000/2 Op# 60 Pc# 30	c		Н		3/23/2021	near mear According to specific	Primary item			•	9000-2/2167 Guide Tra	10	1,593.99	12,018.40	-10,424.41	12,018.40				
-9000/2 Op# 60 Pc# 40	c			100%	3/23/2021		Alternate item			-	10 CUTOFF SAW - DO-A B3242 - 1/4" ROUND ST	10	1,227.00	11,851.26	-10,624.26	11,851.26 140.00	2.75	64.75	-62.00	
-9000/2 Op# 60 Pc# 50	c		H	100%			Wiring Harness - 8000 series			-	B1241 - 1/8" FLAT STOC	10	1 000 00	900.00	10.00	900.00				
-9000/2 Op# 60 PC# 50	R	N		50%		Use test ID OD/ID specs #8.	maness - ovov series	5/11/2021	5/12/2021	-	20 BRAKE - BENDING DE	100	208.00	102.13	105.87	102.13	4.33	2.33	2.00	
- 9000/2 Op# 70	R	M	П	50%		Assemble and paint to print		5/13/2021	5/13/2021	-	30 LATHES - LATHE DER	10	124.00	30.01	93.99	30.01	3.10	1.20	1.90	-
- 9000/2 Op# 80 Pc# 10	C			100%		This is an expanded note capabi	READING	UT 1 UT & U Z 1	011072021		40 HTRT - HEAT TREATIN	10	34.99	35.00	-0.01	35.00	0.00	0.00	0.00	
-9000/2 Op# 90	P		H	50%		Be sure to pack no more than 2 to		5/4/2021	5/6/2021		A1-1000 - Primary item	10	10.00	9.00	1.00	9.00				
AAAAAT ON AA				3076		be sure to pack the there bight 2 p		UTTEVE I	UTUTA VE I		A2-2000 - Alternate item	1	2.00	2.00	0.00	2.00				
										-	WH-8000 - Wiring Harnest	10	770.00	267.57	502.43	267.57				
									-		70 INSPECT - INSPECTION 80 ASSEMBLY - ASSEMBL	10	1,100.00	56.79 255.33	1,043.21	606.79 383.66	20.00	0.10	19.90 9.17	
										-	R6676 - BEARING	10	508.67	255.33	253.34	252.00	9.17	0.00	8.17	
										9	90 SHP - SHIPPING	10	1.000.00	10.00	990.00	510.00	40.00	0.00	40.00	
										-	otal	10	10,952,31	16.442.15	-5,489.64	17,730.48	120.75	89.85	30.90	
									4	-										الش

View real-time cost information directly in the Manufacturing Window to see if your jobs are coming in on budget.

The Cost Accounting features within Infor VISUAL support both actual costing and standard costing, providing you with the flexibility to choose the method that works best for you. Infor VISUAL captures costs as changes occur, ensuring up-todate and accurate costing. You can also link purchases directly to existing work orders through the Purchasing or Manufacturing module, earmarking costs specific to the appropriate job.

Additionally, you can link work orders to specific customer orders, which allows you to know the true margin earned for each customer order. Infor VISUAL automatically charges work order costs for customer orders to the Cost of Goods Sold upon shipment to the customer.

- See up-to-date multi-level comparisons of estimated and actual costs with variance and projection of the final cost.
- Analyze major cost categories, including material, direct labor, overhead, and outside services.
- Link POs to work orders to capture costs for a job, including variances due to changes in price and landed costs.

- Automatically update stockroom and WIP inventory records in real-time.
- Link work orders to customer orders to measure true margins based on costing method.
- Calculate actual costs for a one-time or limited run production without having to add item numbers for both end item and component parts.
- Apply supplier invoice costs directly from accounts payable for non-direct production costs such as shipping fees, installation charges, and any other expense related to the overall cost of the job.

VISUAL Global Financials

Infor VISUAL							- 0
ile Edit View General Ledger	Maintenance Entity Tools Window Help						
	< ▲ ▶ ▶ ≫ ○ 問 問 問 ☆ ◆						
inancials	General Ledger Status MMC - [2010-100]						0
Maintenance ^							
Standard Reports	Account View ID* ALL - Full Access	V 🖸 Zero Su	ppress				
	Currency ID*USD - US Dollars						
Financial Reports	Calendar ID* ANNUAL - Annual Calendar	*					
General Ledger Status	Period/Year* December 2017 🐨						
Account Status	Statement Type*Balance Sheet 🛛 🐨						
Accounts Receivable Status	Activity Type All Activity						
Receivables Inquiry	MMC - Majestic Manufacturing Corporation (US Dollars)	December	November	October	September	August	July
Accounts Payable Status	TOTALASSETS - Total Assets	157.348.843.60	157.348.843.60	157.348.843.60	157.348.843.60	157.348.843.60	157.348.843.60 ^
Payables Inquiry	CURRENTASSETS - Current Assets	157,348,843.60	157,348,843.60	157,348,843.60	157,348,843.60	157,348,843.60	157,348,843.60
Commissions Status	INVESTMENTS - Investments	0.00	0.00	0.00	0.00	0.00	0.00
	PP&E - Property, Plant & Equipment	0.00	0.00	0.00	0.00	0.00	0.00
,	OTHERASSET - Other Assets	0.00	0.00	0.00	0.00	0.00	0.00
pen Documents	TTLLIBEQT - Total Liabilities & Shareholders Equity	157,348,843.60	157,348,843.60	157,348,843.60	157,348,843.60	157,348,843.60	157,348,843.60
New Strategy Control of Control o	TOTALLIABS - Total Liabilities	12,625,357.12	12,825,357.12	12,625,357.12	12,625,357.12	12,625,357.12	12,625,357.12
Home	CURLIAB - Current Liabilities	12,625,357.12	12,625,357.12	12,625,357.12	12,625,357.12	12,625,357.12	12,625,357.12
General Ledger Status :: MM	AP - Accounts Payable	77,110,071.04	77,110,071.04	77,110,071.04	77,110,071.04	77,110,071.04	77,110,071.04
	2010 - Domestic Accts Payable	45,664,382.99	45,664,382.99	45,664,382.99	45,664,382.99	45,664,382.99	45,664,382.99
	2010-100 - Domestic Accts Payable,	45,664,382.99	45,664,382.99	45,664,382.99	45,664,382.99	45,664,382.99	45,664,382.99
	2015 - International Accts Payable	30,562,188.05	30,562,188.05	30,582,188.05	30,562,188.05	30,582,188.05	30,562,188.05
asks	2020 - Accts Payable Related Party	883,500.00	883,500.00	883,500.00	883,500.00	883,500.00	883,500.00
	2025 - Taxes Payable	0.00	0.00	0.00	0.00	0.00	0.00
	2030 - Dividends Payable	0.00	0.00	0.00	0.00	0.00	0.00 🗸
	<						>
	General Comparative Summarized Activity Posting Act	ivity					
	Category ID AP Accounts Pa	vable					
	Description Domestic Accts Payable, Yourtown						
	Account ID 2010-100						
avorites	Class Uability						
Exchange Maintenance	Control Type Payables						
	Revalue Type Spot Rate						
						C - Majestic Man	//LSA/LSA

Use VISUAL Global Financials to manage your multi-country, multi-currency accounting and cash management needs.

Infor VISUAL Global Financials is designed specifically to meet the requirements of companies operating multiple entities, divisions, sites, and subsidiaries around the world.

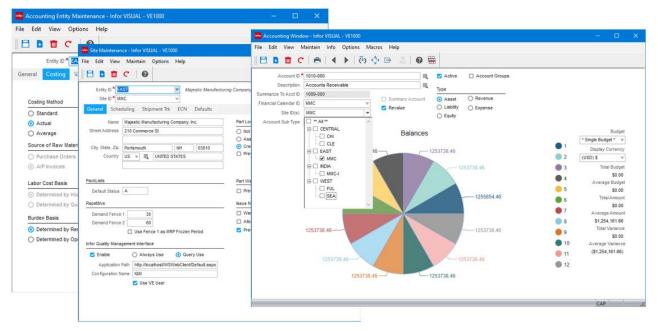
Infor VISUAL Global Financials enables companies to work within a multi-company and multi-currency environment with support for global consolidation. You can document all production and warehouse-related financial transactions and segment financial data into appropriate entities for improved statistical and budget tracking and reporting. Infor VISUAL Global Financials promotes faster, accurate, real-time transactions and provides managers across all levels of the company with the information they need to make more informed business decisions.

Infor VISUAL Global Financials is an advanced application to help manage all your company's accounting and cash management demands.

 Real-time processing of financial transactions within a single database or across multiple VISUAL ERP databases.

- Segment financial information into appropriate entities and business components for improved tracking and reporting.
- Work within a multi-company and multicurrency environment with support for global consolidation.
- Create Consolidated and Consolidating Financial Statements.
- Import/Export data through the Consolidation
 Process and/or Microsoft® Excel
- Define Supplier/Customer groups for enhanced report filtering capabilities.
- Automated bank statement reconciliation
- Electronic Bank Payments (ACH)

Multi-entity and Multi-site



Implement multiple entities and sites within a single database to simplify intercompany transactions, consolidation, and financial reporting.

With Infor™ VISUAL Multi-entity Multi-site, you can view business transactions across multiple business entities and sites from a single vantage point. It is built from our years of experience helping companies like yours meet their toughest challenges, including the need to simplify multisite, multi-entity management within one enterprise.

Companies with multiple organizations or business units can easily maintain accounting records and financial statements for each entity, while quickly and automatically rolling up the information to the parent company for enterprisewide reports. You can control inventory, work in process (WIP), planning, scheduling, and costing for all your sites from a single, centralized location.

You'll see benefits in various areas, including:

- Multi-entity and multi-site all in one database.
- Consolidated financial reporting.
- Financials from each site rolling up to the entity.
- Separate manufacturing sites for WIP.

• Easy movement of inventory between entities or sites.

Sales, purchasing, and inventory management

By having the ability to use one database to track separate estimates, sales orders, RFQs, purchase orders, and RMAs by site, you have the foundation for an exponentially more efficient enterprise. Infor VISUAL Multi-entity Multi-site makes it easy to automate orders and move material between sites through quick stock transfers online. You can also buy and sell between and within accounting entities with minimal manual record-keeping. Engineering Masters, Quotes, and Work Orders are sitespecific as well, so you can have clear visibility of these details by location.

Planning and scheduling

Because each site has its own production schedule within Infor VISUAL, you can quickly view plans and schedules for multiple sites simultaneously. With this scheduling visibility, you can make better decisions and eliminate bottlenecks. For example, if one of your sites provides component items to five other sites within your enterprise, you can see this clearly and plan work orders more intelligently. The sharing of master data across all sites means only having to enter the component item IDs once, rather than five times, saving on cost and eliminating errors.

Financial management

All accounts for all sites share the same chart of accounts. You can easily filter the chart of accounts to view activity by site. You can also generate consolidated reports across entities, even if the entities use different financial calendars. You can use the reporting calendars to set up custom reporting timeframes within an entity, such as by quarters or years. The result is that you have greater control and clearer visibility into your financial status than ever before. Compliance is easier. Manual reporting is virtually eliminated. And a detailed, real-time picture of your financials are at your fingertips whenever and however you need it. In addition, by centralizing payment of A/P invoices and cash receipts for A/R invoices, you eliminate duplication of effort, further streamline operations, and reduce costs.

Vendor management

Create vendor IDs that have unique information such as accounting or payment details. Then you can group related IDs for easy management of payments. For example, you can make a payment at the vendor group level and apply the payment to invoices for individual vendor IDs.

Customer management

Create customer IDs that have unique information such as VAT, billing, bank, credit limits, bill-to addresses. When individual IDs are grouped together, you can receive payment at the group level and apply the payment to invoices for multiple customer IDs in multiple sites. This is a valuable time-saver, especially if you provide products to multiple locations of one company, invoice separately for those locations, and get paid with one check for multiple invoices. No more manual workarounds to account for these payments. You can now manage these consolidated payments quickly, easily, and accurately.

Contact management

You gain support for more than 3,200 addresses. Instead of being keyed to the customer name, for example, contacts are their own unique master record with associations to customers. This provides greater ease and flexibility in managing your contact base from a centralized location.

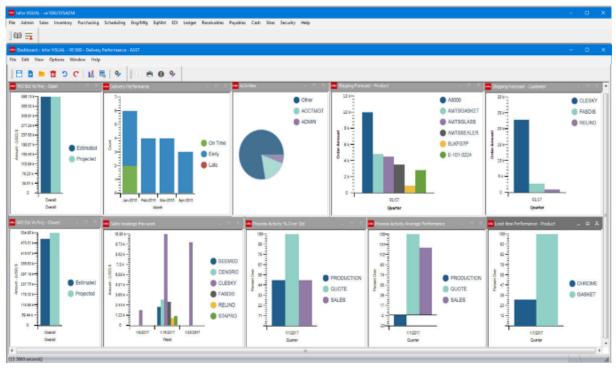
Security management

You can assign users at three levels—allowable, viewable, and default. The system administrator assigns users to their allowable sites, while users can decide which of their allowable sites are viewable and which site is their default site. Because users can only access data belonging to their allowable sites, you have tight security between sites. By the same token, employees can enter labor tickets for any site they are permitted to use, but not for any other sites that restrict them.

Equipment maintenance

You also assign site IDs to equipment to manage equipment maintenance more easily—either planned or unplanned. This also ties directly into scheduling, so you know if or when equipment is scheduled for down time by location. This is critical knowledge for manufacturing companies today.

Performance Management VISUAL Dashboards

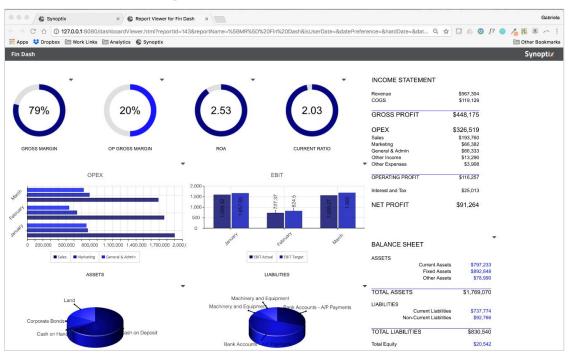


Use VISUAL Dashboards measure the overall health of the business or your area of responsibility.

Using the built-in VISUAL Dashboards feature, users can create informative analytics and views, accenting both positive and negative business trends. VISUAL Dashboards contain several predefined analytics that cover procurement, sales, finance, and production. And don't worry: if you need specific views into the business data, you can create your own.

- Create one or more dashboards per user based on their needs; for example, one for sales and one for production. Or, combine both into one.
- Drill from graphical view to detailed grid, with complete drill-down to all documents sales orders, work orders, purchase orders, and all other transactional information to perform a more detailed analysis.
- Critical information, such as late orders or projected costs exceeding estimated costs, is highlighted in red, directing you to those items that might require immediate attention.
- Select from a wide variety of predefined analytics or create your own.

- Create and test analytics in your test database, importing into production when complete.
- Create dashboards, set security, and deploy to your end users.
- Change analytic filtering and search criteria on the fly, and save formats for the next time you sign in.
- Dashboard data updates dynamically as information is being entered in the system.
- Access data from VISUAL and outside data sources



VISUAL Business Intelligence

Use VISUAL Business Intelligence for your extended dashboard and reporting needs.

Infor VISUAL Business Intelligence (VBI) offers pre-packaged views, as well as in-depth customizable management views and reports that you can use to analyze key performance metrics. VBI's powerful reporting tools provide clear answers about what is happening with revenue or operating costs and, more importantly, highlight the factors that reveal why situations occur. Managers can use this information to make more strategic and profitable business decisions.

When you deploy VBI across your enterprise, you can take advantage of complete OLAP (On-Line Analytical Processing), graphing, and reporting functionality. By manipulating and viewing shared multidimensional information, you can pool information in VBI from across VISUAL and other in-house applications. VBI also collects metrics about multi-site operations and worldwide sales statistics and combines this data into a single view. With improved access to critical information, and by avoiding the time and cost associated with creating and distributing reports, you can save money and focus on continuous improvement.

• Perform in-depth business data analysis using query and reporting tools.

- Collect metrics about multi-site operations and worldwide sales statistics and combine this data into a single Information View.
- Create custom reports that include exception highlighting, calculated fields, rankings, and other features.
- Choose to use eDeployment; VBI's Web Client, that offers full OLAP, graphing, and reporting functionality. Access eDeployment via a network, the Web, or email.
- Access key performance indicators and scorecards and drill down to specific information using an executive dashboard (Excel-based graphical display). VBI sends email alerts to notify personnel when the indicators exceed a defined threshold.
- Receive a clear picture of revenue or operating costs and understand the factors that reveal why situations occur; get a clear, comprehensive view of your business performance.
- Make more strategic and profitable business decisions with accurate data available at the click of a mouse.



VISUAL Lead-time Performance Management

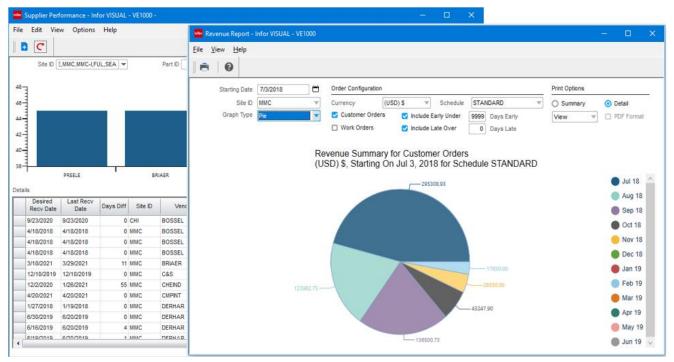
Utilize VISUAL Lead-time performance management tools to help in your Six Sigma and Continuous Improvement initiatives.

Eliminating non-value-added steps and time in the delivery process not only increases your revenue potential but helps increase customer satisfaction by shrinking delivery time. Using Infor VISUAL's Lead-time Performance Management, companies can measure performance across product and functional areas of the business, identifying ways to improve overall performance.

VISUAL's Lead-time Performance is an invaluable tool for those companies focused on continuous improvement. It provides real-time insight into what steps in the process are consuming excessive time.

- Measure product and functional performance against established standards or goals.
- View the current and projected performance of an order in real-time with estimated and actual performance against each step in the delivery process – from quote to cash in the door.
- Add lead-time performance measurements to your VISUAL Dashboard, gaining a global view of performance across product or functional areas of the business.

- Use VISUAL's automated mode to collect lead-time data or create macros to collect company-specific detailed step data.
- Drill-down to see the actual start, stop, total hours, and percent complete information for each step within a sales order's lead-time lifecycle.
- See projected lead-time based on what's complete and what's remaining.



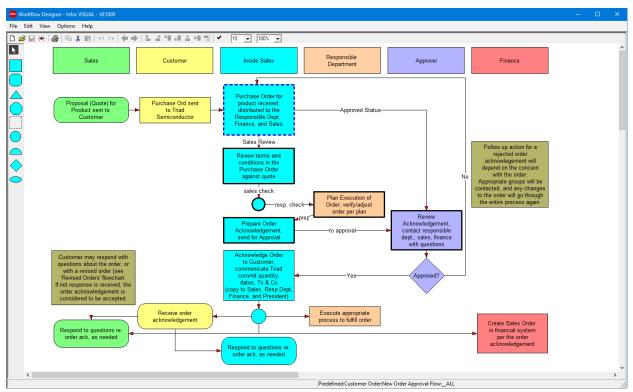
Business Performance Reporting

Run one of the many function-centric reports throughout VISUAL to provide an overview of activity and identify positive and negative trends.

Infor VISUAL contains hundreds of predefined multi-selection criteria reports that provide insight into all functional area features of the solution. Whether in sales, purchasing, finance, or production, you can choose from several built-in reports. All reports can be viewed onscreen, emailed, or sent to file (Excel or PDF).

- View reports on-screen, print, or send to a file.
- Modify the output format of all reports, moving, adding, and deleting data elements for the report that fits your need.
- Utilize the flexible selection criteria to retrieve only the information you desire.
- Output reports to Excel or PDF for emailing.
- Print reports for single or multiple entities or sites, for easy consolidation of information. (Requires the Multi-Entity Multi-site feature)

Solution Framework Workflow



Use VISUAL Workflow to design the processes you want your employees to use as they perform their day-to-day business tasks in VISUAL.

Automate your processes and integrate your policies and procedures into Infor VISUAL with Workflow. Workflow is a business process management tool that allows information to pass from one person or department to another through a process cycle. Predefined rules dictate courses of action. Use Workflow to ensure a logical, repeatable flow that is specific to the unique architecture of your business.

After defining a workflow, companies can release this design into the Infor VISUAL system where it operates behind the scenes. Various mechanisms notify users of tasks and activities that require action. The system can route information, such as customer orders, purchase orders, or engineering changes, to internal and external participants in the business process, incorporating approval functions along the way. Users can also, conveniently track and monitor the status of documents using Workflow.

- Route documents throughout the organization.
- Create automatic email notifications.
- Shorten the lifecycle of otherwise lengthier manual processes.
- Create workflow tasks for users.
- Initiate approvals for workflow steps.
- Track individual workflow documents throughout the process.
- Ensure consistency and compliancy to rules, policies, and procedures.

• Automate business processes.

Document Lifecycle Notifications

Notification Maintenance - Infor VISUAL - VE1000) – 🗆 X	
File Edit View Options Help		
🗄 差 😋 👋 🖆 🛛 🙆	🐱 Customer Order Entry - Infor VISUAL - VE1000 — 🗆 🗙	
Fil	File Edit View Info Options Notes EDI Macro Help	
Customer Order Shipment Cash Receipt P	∬ 🗄 🖻 C │ 🖴 ⊕ ◀ ┝ 吨 ि 🛛 💯 💷 % 🗹 🗷 🗷 I C I ≛ Đ Đ ⊔	
%OrderNumber - Notification of Order for Customer %C	📗 🚟 💼 📔 🖄 🖉 😽 🗿 🍸 69: 😵 🎜 🗵 📌 🔚 🗒 🖉 (New) 02160 - Notification of Order f	for Customer BEE 🖬 — 🗆 🗙
Notification Message - Header	Site D MMC File File Message Help Q Tell me what you want to c	do
	Our Order D 02160 Fg Sold to/Ship to Contact Monet Order Date * 54/2021 Image: Sold to/Ship to Image: Sold to/Ship to Image: Sold to/Ship to Image: Sold to/Ship to Customer D EEEEED FG Send Notification Image: Sold to/Ship to Image: Sold to/Ship to Customer D EEEEED FG Image: Sold to/Ship to Image: Sold to/Ship to Image: Sold to/Ship to Delete Pointe Ship Date * 54/2021 Image: Sold to/Ship to Image: Sold to/Ship to Image: Sold to/Ship to Delete Image: Sold to/Ship to Image: Sold to/Ship to Image: Sold to/Ship to Image: Sold to/Ship to Pointe Ship Date Image: Sold to/Ship to Image: Sold to/Ship to Image: Sold to/Ship to Image: Sold to/Ship to	ch Zoom Share to Insights Phish Alert Report Zoom Teams Phish Alert Alert A
Notification Message - Lines	Promise Del Date (New) 02160 - Notification of Order for Cust	tomer BEEMED
Part D: %OrderLinePartD Quantity: %OrderLineQty %OrderLineExtAmount	Shipto D John Howard Ln# Quantity Part ID R Miac ReliDescr John Howard 1 10 MMC_FM0001 HW > HARDWARE KIT FOR FM0001 To Image: Comparison of the second	← ← ← ← ← ← ← ← ← ← ← ← ← ← ← ← ← ← ←
Notification Message - Footer	Dear Mr. Jon Howard Your order: 02160 was created on 05-04-21	
Estimated Order Total: %OrderTotal Estimated Shipment Date: %OrderDesiredShipDate	Part ID: MMC_FM0001_HW Quantity: 10.0000 Unit Price: 150.00	000 Line Total: 1320.00
	Control S1,220.00 Preight S0.00 Tax	

Easily create and send notifications when a document is created or edited, letting customers, suppliers, or employees know that the event occurred.

Keep tabs on orders, shipments, and payments with VISUAL Notifications. You can follow entire sales or purchase orders, or individual lines, and receive emails when an event occurs, such as a shipment. You can also email customers and vendors after an event, eliminating the need to remember to notify a key stakeholder when something important in the delivery or receiving cycle occurs. You can set up notifications for individual business documents, or you can set them up globally for at the customer or vendor level.

- Establish notification rules and recipients at the customer or supplier level for recurring automation and as part of the standard operating procedure.
- Set notifications at the order level when you prefer using notifications for exception level reporting.
- Notify both internal and external stakeholders.
- Create standard notification email templates for each type of business document.

- From the order, view the notification history indicating who was notified, what the notification was, and when it was sent.
- From the notification history, drill down to the subject document related to the notification.
- Send notifications under a blind no reply email address, such as Sales@company.com

VISUAL Messages

e Edit	View Options Help			
80	🛅 C 🛛 🖡 🕨 🔍			
vent		Document		
ID	1	Type Work Order 🔍		
Class	Update 🔻	Base ID		
Action	Popup 🔻	Lot ID		
Status	Suspended 🔍	Split ID		
Perman Repeat Do until	times	Sender SYSADM Secleient SYSADM Late Work Order		
Message	Query Tokens		4	\triangleright
@datetoc from work where typ and base and lot_id				•

Use VISUAL Messages to create event notifications based on customized queries.

Infor VISUAL Messages is a powerful workflow communication tool for your manufacturing business. It transmits important information to the appropriate person, either within or outside of your company, using the familiar features of email. For example, you can automatically send an email message to your customer when you ship their order. In addition to email, Messaging also delivers alerts to user workstations, pagers, cellular phones, printers, and fax machines.

You define the important events within the business processes that trigger Infor VISUAL to create and transmit messages to key personnel. This allows your employees to focus on other business without the necessity of constantly checking in, while ensuring that they will be informed of, and can act on, critical information.

- Generate and route automatic messages to one or more recipients based on events that occur within Infor VISUAL.
- Specify standard messages or define your own variable content message.
- Include binary data, pictures, bitmaps, and text documents.

- Direct messages to company email, Internet email, user workstations, pagers, cellular phones, printers, and fax machines.
- Choose between multiple event types, including user-defined queries.
- Request status information on messages.
- Setup automatic database queries.

Activities

୯ ଦ			•											
ivities												4 Þ		
Activities			Status		Sea	rch Status		Activity Entry - In	for VISUAL - VE1000/S	SYSADM				- 0
] My Activities	Only		Vot Starte	d 🛃 Waiting 🔲 Completed		Searching		File Edit View I	Maintain Options	Help				
			🛃 in Progres	s 🛃 Deferred					• 🗾 % 🖻	- ABC (9			
Activity ID/ CRM Task ID	^	Reminder 4 Date	Category A	Relates To	Related 4	Activity Activity	•	Activity ID	00021		Subject Partial paymen	t		
00010	÷			Opportunity	00008	▶ Not Started	Profile Sur	Activity						4
00011	Þ			Opportunity	00007	Not Started	Contracts	Due Date	11/8/2020		Assign To (Owner)	JANELL		
00012	Þ			Catalog Item	00004	Not Started	New Broc			- e -		A/R Cash Recpt V		
00013	Þ			Opportunity	00009	Not Started	Profile Sur	Completed			Customer ID		ABLE MANUFACTURING	
00014	Þ			Opportunity	00010	▶ Not Started	Budget Ap	% Complete	50.000	Ŧ	A/R Check ID	1231		
00015	÷.		ADMIN			Not Started	Call - conf	Activity Type	Phone Call		Est Hours			
00016	Þ					Not Started	Call to wis	Category ID	COLLECTIONS		Act Hours			
00017	Þ			Catalog Item	00006	Not Started		Status		V				
00021	Þ		COLLECTIONS	A/R Cash Recpt	1231	In Progress	Partial pay	Priority		V	Creator	SYSADM		
00022	Þ		SALES	Customer Order	02107	Not Started	Secure ter		Reminder Days			2019-09-04-17.28.38.740		
00023	Þ		COLLECTIONS	A/R Cash Recpt	323000	In Progress	short pay	Reminder Date		11:30 AN		2020-11-03-15.19.36.990		
00024	Þ		CUSTMGT	Customer	HOLINC	Not Started	Run credit	Comments	Invoice 6011 was pai	id short. Cust	omer indicated that the sho	rt payment was done in error		
00025	Þ		CUSTMGT	Customer	QEIDIS	Not Started	Non-disclo		9/15/2018: Second of	call, indicated	payment has been approve	d and will be sent tomorrow.		
00026	Þ		COLLECTIONS	A/R Invoice	N-06506AR	Not Started	Collection							
00027	Þ		COLLECTIONS	A/R Invoice	IV-06517AR	Not Started	Customer							
00028	Þ			RMA	RMA00002	Not Started	Issued RM							
00029	Þ		SERVICE	Customer Order	02008	Not Started	Damage to							
00030	P.			Customer Order	3000	Not Started	Order Upd							

Use VISUAL Activities to record information related to documents such as emails, phone conversations, and meeting notes.

Infor VISUAL Activities provide an important capturing point for information related to a sales or purchase order lifecycle, such as emails, phone conversations, meeting notes, and related attachments. With VISUAL Activities, all important information for an order can be maintained within the enterprise business system. Eliminate disconnected systems and data islands by implementing business procedures using activity functionality.

With VISUAL Activities, you can add additional control to your business processes and assign activities to employees as tasks or follow-ups, making sure nothing gets missed or forgotten.

- Attach activities to any business document (sales orders, purchase orders, cash receipts, etc.) as well as master files such as items, customers, and suppliers.
- Define activity categories and types as part of your business strategy and standard operating policies.
- Create and assign activities to employees for tasks that need to be completed. Activities are added to employee to-do lists.

- Set up reminder dates for activities requiring follow-up, such as a collection call or checking on the status of a delivery.
- View all activities associated with a customer or supplier prior to calling so that you have a complete understanding of all customer related "activities" as well as financial position.
- Review activities directly from the graphical document lifecycle screen. You can view all activities associated with a particular sale or purchasing lifecycle.

VISUAL Query Tool & Data Source Lookup

Edit View Options Help										
🗄 🖻 🏛 C 🖉 🖻 🖷 🗵 🖻	∋ 0									
	Query Name Orders	Projected Late	Left Outer Join							
	SQL Command	W	single line sql st	atement						
able Search work 50			No Auto Joining							
abase Tables and Columns	Query Input		- No Plate Coning							
WORK_ORDER CO_PROUCT (workorder_type) DEMAND_SUPELY_LINK (wo) LABEL_FORMAT (def_lbl_format_id) OFERATION (workorder_type) PART (gart_id) PROJECT_BUGGET (workorder_type)	AS "PRODUCTION DATE", FROM CR_CUST_ORD_D INNER JOIN WORK_ORDE	DATEDIFF (DAY, CO.DES SL DSL R WO ON WO.BASE_D = ORDER_LINE COL ON CO ORDER_CO ON CO.D = CO	IRED_SHIP_DATE, WO.SCH DSL.SUPPLY_BASE_D AN L.CUST_ORDER_D = DSL.I IL.CUST_ORDER_D	IED_FINISH_DATE) * -	1 UPPLY_LOT_ID AND WO	.SPLIT_ID = DSL.SUPPLY_		ISTOMERDATE, CONVERT		FINISH_DATE, 2)
REQUIREMENT (workorder_type)	PART ID	CUSTOMER ID	CUSTOMER NAME	SALES ORDER	SO LN#	WORK ORDER	LOT #	LINE TOTAL AMT	CUSTOMERDATE	PRODUCTION (
SITE (site_id) V_CONTR_ITEM (workorder_type)	CUST-74747	CLESKY	CLEAR SKY INDUSTRIES	02125	1	40108	1	\$10,000.00	20.10.13	20.10.13
V_SRVCORD_LBR (workorder_type)	P320-XC-XLG-FDE	CATENG	CATERPILLAR ENGINE D	02128	1	40109	1	\$200.00	20.10.28	20.10.28
V_SRVCORD_MTL (workorder_type)		CENGRO	CENTRE GROUP	02039	1	40044	1	\$11,970.00	20.11.07	21.05.05
WIP_ISSUE_DETAIL (workorder_type)	SPECORD	RELIND	RELIANCE INDUSTRIES	02042	1	40047	1	\$7,474.68	20.11.07	21.05.05
WIP_LABOR_DETAIL (workorder_type)		CENGRO	CENTRE GROUP	02014	1	40035	1	\$24,937.50	20.11.10	21.05.07
WIP_PAYB_DETAIL (workorder_type) WIP RECEIPT DETAIL (workorder type)		CLESKY	CLEAR SKY INDUSTRIES	02040	1	40045	1	\$21,000.00	20.11.11	21.05.06
WIP_SERVICE_DETAIL (workorder_type)	PRODUCT_A	CENGRO	CENTRE GROUP	02038	1	02038	1	\$9,000.00	20.11.14	21.05.14
WIP_SPLIT_DETAIL (workorder_type)	PRODUCT_B	CENGRO	CENTRE GROUP	02038	2	02038	2	\$12,500.00	20.11.14	21.05.07
WIP_TRANSACTION (workorder_type) WO SCH PRIORITY (workorder type)	E-200-0001	BIGELE	BIGSKY ELECTRONICS	02000	1	02000	1	\$14,500.00	20.11.20	21.05.25
WORKORDER_BINARY (workorder_type)		RELIND	RELIANCE INDUSTRIES	02041	1	40046	1	\$15,722.00	20.11.23	21.05.11
		RELIND	RELIANCE INDUSTRIES	02043	1	40048	1	\$12,577.86	20.11.24	21.05.12
	A8000	ABLMAN	ABLE MANUFACTURING	9000	1	9000	1	\$8,500.00	20.11.24	19.07.10
	A8000	ABLMAN	ABLE MANUFACTURING	9000	2	9000	2	\$21,258.50	20.11.24	21.05.06
Tables	CR14-15	CATENG	CATERPILLAR ENGINE D	02127	1	40101	2	\$1,750.00	20.11.30	21.05.21
	_	RELIND	RELIANCE INDUSTRIES	02044	1	40049	1	\$1,510.74	20.11.30	21.06.07
Table Name	A8000	CLESKY	CLEAR SKY INDUSTRIES	3000	1	3000	1	\$6,920.00	20.12.01	21.06.23
WORK_ORDER		RELIND	RELIANCE INDUSTRIES	02006	1	02006	1	\$46,850.00	20.12.06	21.05.21
		ABLMAN	ABLE MANUFACTURING	02051	1	02051	1	\$0.00	20.12.29	21.06.15
	A8000	ABLMAN	ABLE MANUFACTURING	02097	1	02097	1	\$850.00	21.01.07	21.12.13
	<									>

Use the VISUAL Query Tool to learn the database table structure and build and deploy queries using the dragand-drop query builder functionality.

The VISUAL Query Tool provides companies a comprehensive path to building simply queries against the VISUAL database, assigning security to queries created, and publishing to the end user. In addition, as queries are being created the VISUAL Query Tool identifies the table relationships in the VISUAL database, making it the perfect tool for understanding the database schema.

As a companion to the Query Tool, users can pointand-click on a major document data field, such as a sales or purchase order, to identify the table and column in the database containing that information. Eliminate the guess work associated with your report building needs using the VISUAL Query Tool.

- Use the Query Tool drag-and-drop feature to automatically create database queries
- Save queries that you created to the database and assign them to end users via icons on their personalized toolbar.
- Drill directly to documents and master files identified on the query. For example, if a customer's invoice is listed in the query, users can drill directly to the invoice from the query.

Ln#	Quantity	Supply Status	Supply Type	Job ID	ľα	Lot ID	Split ID
	2	Click on field	t				
<							
Total		\$0.00	Freight			\$0.00	Тах
UST_ORE	ER_LINE.U	SER_ORDER_QT	Y 🗲				

Click a data field to determine where the information is maintained in the database.

- Specify selection criteria for the query.
- Use the free-form query option to create the exact query and format you desire.

Configuration & Modifications

Every company has unique requirements, from what and how information must be captured, to the appearance of the marketing documents sent to customers and suppliers.

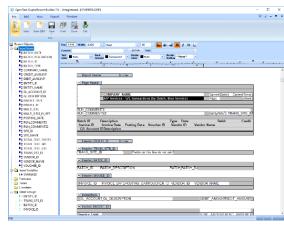
Whether a minor system behavior, minor tweak in screen appearance, or a sizable customized extension, Infor VISUAL provides the tools you need.

User Preferences & Formatting

P	referenc	es Main	tenance - Infor VISUAL - VE	904				-			
le	Edit	View	Maintain Options Help	,							
B	C	•	B B 🕹 🖌	0							
					Warning						
User ID Section Filter		Jser ID	SYSADM	Ŧ	Please be sure you understand the behavior of the value you are modifying. Preferences affect syste						
		n Filter	Shipping	w							
	Entr	y Filter									
	Active	Global	Section		Entry	R	Value	Modify	Date	_	
			Shipping	PicklistBar	codes	Y		8/12/2020			
			Shipping	PicklistFor	mat	1		8/12/2020			
			Shipping	PicklistFro	mDate			8/12/2020			
			Shipping	PicklistLoo	cationsQty	N		8/12/2020			
	\square		Shipping	PicklistLoo	cationsWithQty	N		8/12/2020			
			Shipping	PicklistPar	tLocations	N		8/12/2020			
	\square		Shipping	PicklistPrin	tBeforeAfter	A		8/12/2020			
			Shipping	PicklistPrin	tLinesThru	N		8/12/2020			
	\square		Shipping	PicklistPrin	tProperties	N		8/12/2020			
			Shipping	PicklistPrin	tPropertiesHorizo	ntal N		8/12/2020			
			Shipping	PicklistSel	ector	2		8/12/2020			
			Shipping	PicklistSet	tings	N		8/12/2020			
	Ø		Shipping	PicklistThr	Date			8/12/2020			

From screen size, position of form on the screen, or how the application itself behaves, Infor VISUAL can be tailored to both your business and visual needs based on a combination of drag-anddrop positioning and individual control selections.

Report Builder



Customize standard VISUAL Report outputs or build your own reports using VISUAL's powerful Report Builder tool.

- Move, delete, or add information to standard VISUAL reports.
- Format report layouts to fit your business needs, such as invoices, purchase orders, and other marketing documents.

• Build your own reports if the one you need is not included in the VISUAL Report library.

Object Nationalizer

OpenText Gupta Object Nationalizer 7.0 - WAC	USING THE - [VACUSMENT]							- 0) :
the fift payout hole Mindow Hel									-
	D .								
ESANTERMACEN									
Cestore	I HARDING COL	Holdarceithe 🔅 📺 Ch	Mathematical Complete	- In Witten Sectores 4					
th Fail (Reference) adaptive									
in a station interacts	Lyost								
(1) Fill (BySele-Bege									
in the database states	1 1 -				(Amblicite Importan		×	
(a) The stagionize the advances	Customer Meetin				- 3 8	distande:		_	
Read of a Sand Mail Toy Bar	Costa	- 0 ⁴ B						-	
in States handen	CLARK .	Sector 14	Sulance Creap		Adve	Nabe		•	
the algorithms		50010				(eft	2.985	_	
with distribute	Suprov?	ierry .	17.			Tap mith	0.571	_	
(g) out cigostant						1001	3.50"	_	
in 🔤 algorithms						Tele Tele	3.22		
🖶 🚾 cląšat V evablačka				_		Nec Data Length	30	_	
in 🔚 stylinpToRic+Carup				-		1000 cm carge	105	_	
B-a chabalbeur		1.5		· 3		Looke.	Cen.		
us 🔚 digSummeryCarity						Aug C	100		
ma dy aktig who						Terrat	a there that		
in the lease	100	i Săn				I SAC PAsk	orderested.		
m 🖾 di Territhisterarce					121	Dectry	Cathal		
(a) and the lookar	Label Label Label	LINE LINE LINE LINE	Libe? Libe? Libe? Libe	Libert Libert2		exclusioned Calor	torfait.		
a m shi a Connets						Text Color	Care Datast		
in a datoffeater	20.045		Sales Day (D	3 R.		FarChane	defail.		
(a) Fill all placeter Comment	Individual Call		AUM			Fort See	Cenad		
in the deflected from				1.24		noncernlencement.	ordest.		
a m sight Connerts	ACK Code	4	Nebe	× .		TooTp	(date default)		
a and a constant	Decrem Les		Printly			44M, 55/c	Mass defaul 0	_	
Geographic Collect Fields	Laters		ADARS CARE	18		Second Stub	(dass data J t)	_	
						Tox or unit	Catholic Cat	_	
is 🔜 išpiendo ferns	Pike Staa		Account Wodfled			Sel Creation	Cenaul St.	_	
elevent clawCreaterDanerd		internel Customer	<u> </u>	A.Reg and Fer Return		the Text	Mars (etc./1)	_	
n 🔚 tradiatiti-knoy						the mark	100	_	
B-E Imbres						14.400	1470	_	
🕡 🔁 frailce-stable									
and industry									
te C trainpeteig									
m 19 for Catomer							Data Al-		
a C traliatorertienfand	1				* z				
m 55 fininsDecuments									
in the tentimeters in the	Components Desolied								

Modify VISUAL screens to match your business needs using the Object Nationalizer, helping to streamline flow and increase productivity.

- Eliminate non-mandatory data elements from the screen.
- Design the screen layout to fit your needs, moving fields, adding borders and colors, and changing labels.

Macros

Edit Macro	\times
Macro Name (ZAVIENOCESS) Y Available fields V juant	
TRLF 01-19-2016 lead time project	
Conset unables Dimitification Dimiti	
Owermul	11
Variables to atore PROCESS_ACTIVITY information Dim stype Dim state0 Dim notectureNe	
Cine siO Dine MECCompi Dime nSequenceNo	
Vaed for update Dim CurSeyla Dim nitextSegtio	
"Bold connect string thrfcn= "Provider-SQLCLED I: Persist Security Interfalse; User Desa, Password-sa.htbal Catalog="ADATABASEB";Data Source=L7.REGF-01" strCn= "Provider-SQLCLED I: Persist Security Interfalse; User Desa, Password-sa.2012.htbal Catalog="ADATABASEB";Data Source=L7.REGF-01" strCn= "Provider-SQLCLED I: Persist Security Interfalse; User Desa, Password-sa.2012.htbal Catalog="ADATABASEB";Data Source=L7.REGF-01" strCn= "Provider-SQLCLED I: Persist Security Interfalse; User Desa, Password-sa.2012.htbal Catalog="ADATABASEB";Data Source=L7.REGF-01" strCn="Provider-SQLCLED I: Persist Security Interfalse; User Desa, Password-sa.2012.htbal Catalog="ADATABASEB";Data Source=L7.REGF-01" strCn="Provider-SQLCLED I: Persist Security Interfalse; User Desa, Password-sa.2012.htbal strCn="Provider-SQLCLED I: Persist Security Interfalse; User Desa, Password-sa.2012.htbal strCn="Provider-SQLCLED I: Persist Security Interfalse; User Desa, Password-SyLCLED II Total strCn="Provider-SQLCLED I: Persist Security Interfalse; User Desa, Password-sa.2012.htbal strCn="Provider-SQLCLED I: Persist Security Interfalse; User Desa, Password-sa.2012.htbal strCn="Provider-SQLCLED I: Persist Security Interfalse; User Desa, Password-SyLCLED II Total Catalog="ADATABASE"; Data Source=0.7111111"; StrCn="Provider-SQLCLED I: Persist Security Interfalse; User Desa, Password-SyLCLED II Total Catalog="ADATABASE"; Data Source=0.711111"; StrCn="Provider-SQLCLED I: Persist Security Interfalse; Desa, Password-SyLCLED II Total Catalog="ADATABASE"; Data Source=0.711111"; StrCn="Provider-SQLCLED I: Persist Security Interfalse; Desa, Password-SyLCLED II Total strCn="Provider-SQLCLED I: Persist Security Interfalse; Desa, Password-SyLCLED II Total Catalog="ADATABASE"; Data Source=0.711111"; StrCn="Provider-SQLCLED I: Persist Security Interfalse; Desa, Password=1.711111"; StrCn="Provider-SQLCLED I: Persist Security Interfalse; Desa, Password=1.711111"; StrCn="Provider-SQLCLED I: Persist Security Interfalse; Desa, Password=1.711111"; StrCn="Provider-SQLCL	
Determine which activities need to be updated in PROCESS_ACTIVITY based on Customer Order status. If STATUS = "Firmed" or STATUS = "Released" Then	
Select Case STATUS	
Case 'Free' - Adustoption - 1 - Advantagio - 2	
Save Siose Delate	

Create in-line Marcos that execute calculations, open auxiliary applications, run data checks, populate data fields, and much more. VISUAL Macros help streamline company specific business processes by assuring all business requirements are met and information is entered accurately.

API Toolkit



When custom integrations or extensions are needed, a full set of VISUAL API's are available, eliminating the complexities associated with having to understand the database schema and business logic.

Infor ION

Infor ION Connect gives the tools you need to make more informed decisions and take effective action immediately.

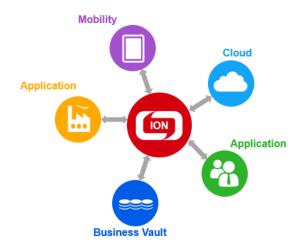
Connect in minutes - Few businesses can operate successfully with only a single, monolithic software system. Every company with more than a handful of employees needs an assortment of software solutions, each of which yields the best possible results for a specific purpose, such as manufacturing, warehouse management, finance, or HR management. Each of those best-of-breed, industry-specific applications needs to interact with all the others to bring the entire business up to a high-performance level. Infor ION Connect applies a fresh approach to making multiple disparate software systems work as a unified whole, while also accelerating your end-to-end business processes and reducing risk.

Trust a global source - Infor experts bring decades of highly focused experience to an assortment of industries. We've embedded the critical details of that knowledge in our portfolio of software solutions. Now we've added the most important piece of the puzzle—the ability to integrate bestof-breed, industry specific solutions to address your entire business process in a way that best suits the unique requirements of your business and industry. Our goal in creating Infor ION Connect was to create a uniquely powerful connective framework that makes your software systems work together for maximum speed and efficiency, so you can be an industry leader.

Accelerate your business - Infor ION Connect serves as the engine that drives all the other parts of our innovative ION technology stack. Based on open source technologies, ION Connect takes a unique approach to business software integration that includes enough breadth and flexibility to support integration services, cloud services, mobile services, and advanced reporting services within a single, elegant framework. Rather than trying to bolt multiple applications together with clumsy point-to-point database integrations, Infor ION Connect enables each application to transmit and receive small XML documents, called Business Object Documents (BODs), into the ION Connect framework. Each application can subscribe to the BODs that relate to its task and ignore all others. That way every application gets access to business-critical information without

being slowed down by information that only applies to the work of a different application.

See the results – Infor ION Connect gives you a complete, end-to-end view of your business and combines that view with the tools you need to make more informed decisions and take effective action immediately. It also gives you vastly improved reporting capabilities to help you monitor performance and make better plans and forecasts. In today's volatile market, ION Connect gives you the ability to respond with the speed and flexibility you need to overcome new challenges and take advantage of opportunities as they arise.



infor

About Infor.

Infor is the world's third-largest supplier of enterprise applications and services, helping more than 70,000 large and mid-size companies improve operations and drive growth across numerous industry sectors. To learn more about Infor, please visit www.infor.com.

Disclaimer

This document reflects the direction Infor may take with regard to the specific product(s) described in this document, all of which is subject to change by Infor in its sole discretion, with or without notice to you. This document is not a commitment to you in any way and you should not rely on this document or any of its content in making any decision. Infor is not committing to develop or deliver any specified enhancement, upgrade, product or functionality, even if such is described in this document.

Infor Corporate Headquarters

641 Avenue of the Americas New York, NY 10111 USA

Phone: 1 (800) 260-2640

www.infor.com