



CREATE YOUR CUSTOMIZED TABLEWARE

Stefan van Sprang - Aan de Poel - The Netherlands

STUDIO RAW

YOUR CUSTOMIZED TABLEWARE

Exclusive tableware that seamlessly matches your dishes? This is possible at Studio RAW. Design your signature tableware collection in only three steps.

Studio RAW is an in-house production studio for tailored handmade tableware. It represents craftsmanship and handmade, ground-breaking creativity. Studio RAW is all about freedom to bring your own ideas to life. The studio functions as a creative centre where new innovative concepts, glazes and finishes are being developed under the guidance of Ceramic-Technician and chief designer, Martin Blommaert.

TAILOR-MADE TABLEWARE

Creating a dish goes hand in hand with the right tableware. You can have your own signature line of tableware developed in only three simple steps:

- 1. Choose your shape.
- 2. Choose your glazing option and glazes.
- 3. Place your order.



THE ART OF GLAZING

THE FINE ART OF GLAZING IS MASTERED IN THE STUDIO, MEANING GLAZES ARE ONLY APPLIED BY HAND. WE USE SPECIAL TECHNIQUES SUCH AS CENTRE APPLICATION, HAND BRUSH APPLICATION AND GLAZE MIXING. MANY OF THE SPECIAL GLAZES THAT WE OFFER AT STUDIO RAW CANNOT BE PRODUCED IN BIG INDUSTRIAL KILNS BECAUSE OF THE REQUIRED COMPLEX TEMPERATURE PROGRAMS. THIS MEANS THAT OUR HANDMADE TABLEWARE CANNOT BE REPRODUCED ON A BIG SCALE BY MASS PRODUCTION FACILITIES.

All our products are entirely handmade from the beginning till each and every item its truly own character and soul. We are the end. The beauty of handmade items is to be found in the proud to be able to guarantee that every single item that is imperfections resulting from various factors. This bestows produced in our Studio is handmade and unique!





We master different spraying techniques to achieve thicker or thinner layers.

be done by hand.

The art of glazing



MIXING GLAZES We mix different ingredients to create our own unique glazes.





BRUSH APPLICATION

Some glazes can only be applied with a special brush technique.




CHIPPED EDGES

Chipped edges are glazed and brushed by hand.









CREATE AN OPTIMAL DINING EXPERIENCE BY SERVING A DISH ON A TAILOR-MADE VITRIFIED STONEWARE PLATE. YOU CAN HAVE YOUR OWN SIGNATURE COLLECTION OF TABLEWARE DEVELOPED IN JUST THREE SIMPLE STEPS:

STEP 1

CHOOSE YOUR SHAPE

You can choose from a wide variety of different shapes and sizes. Each page of this brochure is dedicated to a particular shape. Each shape has its own set of glazing options.

CHOOSE YOUR GLAZING OPTION AND GLAZES

Check the 'how to choose your glaze' section in the back of this brochure. Choose a glazing option that is available for your shape. Choose your glazes from the glazing index.




STEP 3

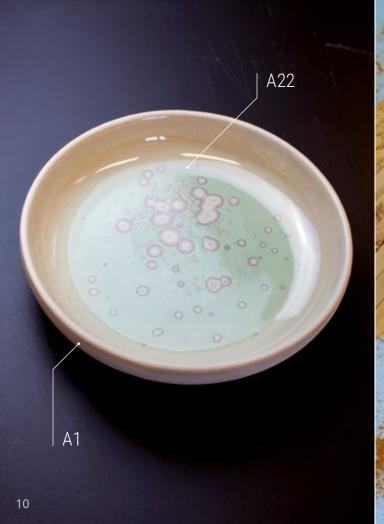
PLACE YOUR ORDER

After you have chosen a shape and glaze you can place your order.



Simon Petutschnig - Fera Palma Restaurant & Bar - Spain









SHAPE: **DEEP PLATE** - ART. NR. **SRH015** - SIZE: **26,5 CM**

Check the 'How to choose your glaze' section in de back of this brochure to choose the right glazing option.

NAME SRH015

OPTION 1	SINGLE COLOUR GLAZING	
	GLAZE A	Number A
OPTION 2	DUAL COLOUR GLAZING	
TOP -	GLAZE A	Number A
	GLAZE B	Number B
воттом –	GLAZE A	Number A
	GLAZE C	Number C
EXTRA	CHIP OPTION (SEE PAGE 59 FOR EXPLANATION)	

D1 + CHIP COLOR [.1 / [.2 / [.3


D2 + CHIP COLOR [.1 / [.2 / [.3

D4 + CHIP COLOR [.1 / [.2 / [.3

D5 + CHIP COLOR .1 / .2 / .3

Terms and conditions

Glaze A21 is not available for this shape. Category B and category C glazes cannot be combined. Minimum order quantity of 28 pieces. Please take into account 10% more or less delivery margin.



D4.2



SRH001

SHAPE: **DEEP PLATE** - ART. NR.: **SRH001** - SIZE: **21 CM**

Check the 'How to choose your glaze' section in de back of this brochure to choose the right glazing option.

NAME SRH001

OPTION 1	SINGLE COLOUR GLAZING		
	GLAZE A	Number A	
OPTION 2	DUAL COLOUR G	LAZING	
TOP -	GLAZE A	Number A	
TOF	GLAZE B	Number B	
воттом –	GLAZE A	Number A	
BOTTOW	GLAZE C	Number C	
EXTRA	CHIP OPTION (SE	E PAGE 59 FOR EXPLANATION)	

D1 + CHIP COLOR [.1 / [.2 / [.3

D2 + CHIP COLOR [.1 / [.2 / [.3

D4 + CHIP COLOR __.1 / __.2 / __.3

D5 + CHIP COLOR .1 / .2 / .3

Glaze A21 is not available for this shape. Category B and category C glazes cannot be combined. Minimum order quantity of 28 pieces. Please take into account 10% more or less delivery margin.







SHAPE: CRACKED BOWL - ART. NR.: SR1011 - SIZE: 21,5 CM

Check the 'How to choose your glaze' section in de back of this brochure to choose the right glazing option.

NAME SR1011

OPTION 1	SINGLE COLOUR GLAZING	
	GLAZE A	Number A
OPTION 2	DUAL COLOUR G	GLAZING
TOP -	GLAZE A	Number A
	GLAZE B	Number B
воттом –	GLAZE A	Number A
	GLAZE C	Number C

Terms and conditions

Glaze A21 is not available for this shape.
Category B and category C glazes cannot be combined.
Minimum order quantity of 28 pieces. Please take into account 10% more or less delivery margin.





SHAPE: STUMP DEEP PLATE - ART. NR: SRH014 - SIZE: 20 CM


Check the 'How to choose your glaze' section in de back of this brochure to choose the right glazing option.

NAME SRH014

OPTION 1	SINGLE COLOUR GLAZING		
	GLAZE A	Number A	
OPTION 2	DUAL COLOUR GLAZING		
TOP -	GLAZE A	Number A	
	GLAZE B	Number B	
воттом –	GLAZE A	Number A	
	GLAZE C	Number C	

Terms and conditions

Glaze A21 is not available for this shape.
Category B and category C glazes cannot be combined.
Minimum order quantity of 28 pieces. Please take into account 10% more or less delivery margin.





SHAPE: **Plate with raised edges low** - Art. Nr.: **Srh011** - Diam.: **23 cm**

Check the 'How to choose your glaze' section in de back of this brochure to choose the right glazing option.

NAME SRH011

OPTION 1	SINGLE COLOUR	SINGLE COLOUR GLAZING	
	GLAZE A	Number A	
OPTION 2	DUAL COLOUR G	LAZING	
TOP -	GLAZE A	Number A	
	GLAZE B	Number B	
воттом -	GLAZE A	Number A	
EXTRA	CHIP OPTION (SEE PAGE 59 FOR EXPLANATION)		

D1 + CHIP COLOR __ .1 / __ .2 / __ .3

D2 + CHIP COLOR [.1 / [.2 / [.3

Terms and conditions

Glaze A2, A3, A4, A8, A17, A21, A27, C1 and C2 are not available for this shape.
Category B and category C glazes cannot be combined.
Minimum order quantity of 28 pieces. Please take into account 10% more or less delivery margin.







SHAPE: PLATE WITH RAISED EDGES - ART. NR.: SRH005 - SIZE: 20 CM

Check the 'How to choose your glaze' section in de back of this brochure to choose the right glazing option.

NAME SRH005

OPTION 1	SINGLE COLOUR GLAZING	
	GLAZE A	Number A
OPTION 2	DUAL COLOUR G	LAZING
TOP -	GLAZE A	Number A
	GLAZE B	Number B
воттом -	GLAZE A	Number A
EXTRA	CHIP OPTION (SE	E PAGE 59 FOR EXPLANATION)
D4 . CLUD COL	0004/00/0	

D1 + CHIP COLOR | .1 / | .2 / | .3

D2 + CHIP COLOR [.1 / [.2 / [.3

D4 + CHIP COLOR [.1 / [.2 / [.3

D5 + CHIP COLOR [.1 / [.2 / [.3

Terms and conditions

Glaze A1, A2, A3, A4, A8, A17, A21, A27 and C1, C2 are not available for this shape. Category B and category C glazes cannot be combined.

Minimum order quantity of 28 pieces. Please take into account 10% more or less delivery margin.







SHAPE: **PLATE WITH RAISED EDGES** - ART. NR.: **SRH004** - SIZE: **15 CM**

Check the 'How to choose your glaze' section in de back of this brochure to choose the right glazing option.

NAME SRH004

OPTION 1	SINGLE COLOUR GLAZING	
	GLAZE A	Number A
OPTION 2	DUAL COLOUR G	LAZING
TOP -	GLAZE A	Number A
107 -	GLAZE B	Number B
воттом -	GLAZE A	Number A
EXTRA	CHIP OPTION (SE	E PAGE 59 FOR EXPLANATION)
D1 + CHIP CO	LOR .1 / .2 /	.3
D2 + CHIP CO	CHIP COLOR □ .1 / □ .2 / □ .3	

D4 + CHIP COLOR .1 / .2 / .3

D5 + CHIP COLOR [.1 / [.2 / [.3


Terms and conditions

Glaze A1, A2, A3, A4, A8, A17, A21, A27 and C1, C2 are not available for this shape. Category B and category C glazes cannot be combined.

Minimum order quantity of 28 pieces. Please take into

Minimum order quantity of 28 pieces. Please take into account 10% more or less delivery margin.









SHAPE: TOWER PLATE - ART. NR.: SRH006 - SIZE: 22 X 2,5 CM

Check the 'How to choose your glaze' section in de back of this brochure to choose the right glazing option.

NAME SRH006


OPTION 1	SINGLE COLOUR GLAZING		
	GLAZE A	Number A	
OPTION 3	CENTRE COLOU	R GLAZING	
	GLAZE A	Number A	
RIM -	GLAZE C	Number C	
CENTRE -	GLAZE A	Number A	
CLIVING	GLAZE B	Number B	

Terms and conditions

All glazes are available for this shape. Category B and category C glazes cannot be combined. Bottom will be glazed with a category A glaze.

Minimum order quantity of 28 pieces. Please take into account 10% more or less delivery margin.







SHAPE: TOWER PLATE - ART. NR.: SRH007 - SIZE: 25 X 2,5 CM

Check the 'How to choose your glaze' section in de back of this brochure to choose the right glazing option.


NAME SRH007

OPTION 1	SINGLE COLOUR GLAZING		
	GLAZE A	Number A	
OPTION 3	CENTRE COLOUR	GLAZING	
RIM -	GLAZE A	Number A	
	GLAZE C	Number C	
CENTRE -	GLAZE A	Number A	
	GLAZE B	Number B	

Terms and conditions

All glazes are available for this shape. Category B and category C glazes cannot be combined. Bottom will be glazed with a category A glaze. Minimum order quantity of 28 pieces. Please take into account 10% more or less delivery margin.







SHAPE: **Double rimmed plate with centre** - Art. Nr.: **Srhoo8** - Size: **27 x 2,5 cm**

Check the 'How to choose your glaze' section in de back of this brochure to choose the right glazing option.

NAME SRH008

OPTION 1	SINGLE COLOUR GLAZING	
	GLAZE A	Number A
	GLAZE B	Number B
OPTION 3	CENTRE COLOUR	GLAZING
	GLAZE A	Number A
RIM -	GLAZE B	Number B
	GLAZE C	Number C
CENTRE -	GLAZE A	Number A
	GLAZE B	Number B

Terms and conditions

All glazes are available for this shape.
Category B and category C glazes cannot be combined.
Bottom will be glazed with a category A glaze.
Minimum order quantity of 28 pieces. Please take into account 10% more or less delivery margin.









SHAPE: OVAL MANTA PLATE - ART. NR.: SRH009 - SIZE: 27 CM

Check the 'How to choose your glaze' section in de back of this brochure to choose the right glazing option.

NAME SRH009

OPTION 1	SINGLE COLOUR GLAZING	
	GLAZE A	Number A
OPTION 2	DUAL COLOUR GL	.AZING
TOP -	GLAZE A	Number A
	GLAZE B	Number B
воттом -	GLAZE A	Number A

Terms and conditions

All glazes are available for this shape.
Category B and category C glazes cannot be combined.
Glaze A21 is not available for this shape.
Minimum order quantity of 28 pieces. Please take into account 10% more or less delivery margin.









SHAPE: COUPE PLATE DEEP - ART. NR.: SRH010 - SIZE: 24 CM

Check the 'How to choose your glaze' section in de back of this brochure to choose the right glazing option.

NAME SRH010

OPTION 1	SINGLE COLOUR GLAZING	
	GLAZE A	Number A
OPTION 2	DUAL COLOUR G	LAZING
	GLAZE A	Number A
TOP -	GLAZE B	Number B
воттом –	GLAZE A	Number A
воттом –	GLAZE C	Number C
EXTRA	CHIP OPTION (SE	E PAGE 59 FOR EXPLANATION)

D1 + CHIP COLOR [.1 / [.2 / [.3

D2 + CHIP COLOR [.1 / [.2 / [.3

D3 + CHIP COLOR [].1 / [].2 / [].3

Terms and conditions

All glazes are available for this shape.
Category B and category C glazes cannot be combined.
Glaze A21 is not available for this shape.
Minimum order quantity of 28 pieces. Please take into account 10% more or less delivery margin.





SHAPE: COUPE PLATE DEEP - ART. NR.: SRH013 - SIZE 20 CM

Check the 'How to choose your glaze' section in de back of this brochure to choose the right glazing option.

NAME SRH013

OPTION 1	SINGLE COLOUR GLAZING		
	GLAZE A	Number A	
OPTION 2	DUAL COLOUR GLAZING		
TOP -	GLAZE A	Number A	
	GLAZE B	Number B	
воттом –	GLAZE A	Number A	
	GLAZE C	Number C	
EXTRA	CHIP OPTION (SEE PAGE 59 FOR EXPLANATION)		


D1 + CHIP COLOR [.1 / [.2 / [.3

D2 + CHIP COLOR [.1 / [.2 / [.3

D3 + CHIP COLOR [.1 / [.2 / [.3

Terms and conditions

Glaze A21 is not available for this shape. Category B and category C glazes cannot be combined. Minimum order quantity of 28 pieces. Please take into account 10% more or less delivery margin.





SHAPE: ROUND PLATE ON FOOT - ART. NR.: SR1001 - SIZE: 28,5 CM

Check the 'How to choose your glaze' section in de back of this brochure to choose the right glazing option.

NAME SR1001

OPTION 1	SINGLE COLOUR GLAZING		
	GLAZE A	Number A	
OPTION 2	DUAL COLOUR G	LAZING	
тор -	GLAZE A	Number A	
воттом -	GLAZE A	Number A	
OPTION 3	CENTRE COLOUR	GLAZING	
RIM ⊢	GLAZE C	Number C	
CENTRE + BOTTOM -	GLAZE A	Number A	
EXTRA	CHIP OPTION (SE	E PAGE 59 FOR EXPLANATION)	
)1 + CHIP COL	OR .1 / .2 / .	.3	
D2 + CHIP COL	_OR1 /2 /	.3	
EXTRA	POSITION CENTR	E APPLICATION	
	If option 3 is chosen, please make your choice		
	☐ APPLICATION	IN CENTRE	

Terms and conditions

Glaze A15, A16, A19, A21 and all category B glazes are not available for this shape.
Centre application is only available with a C glaze in combination with glaze A1, A2, A3, A4, A5, A6.
Minimum order quantity of 28 pieces. Please take into account 10% more or less delivery margin.







SHAPE: ROUND PLATE ON FOOT - ART. NR.: SR1002 - SIZE: 22 CM


Check the 'How to choose your glaze' section in de back of this brochure to choose the right glazing option.

NAME SR1002

	NAME SKIUUZ				
OPTION 1	SINGLE COLOUR GLAZING				
	GLAZE A	Number A			
OPTION 2	DUAL COLOUR GI	LAZING			
TOP -	GLAZE A	Number A			
101	GLAZE B	Number B			
воттом -	GLAZE A	Number A			
OPTION 3	CENTRE COLOUR	GLAZING			
RIM ┤	GLAZE C	Number C			
$_{\rm BOTTOM}^{\rm CENTRE} + \dashv$	GLAZE A	Number A			
EXTRA	CHIP OPTION (SEE	E PAGE 59 FOR EXPL	ANATION)		
D1 + CHIP COL	OR [].1 / [].2 / [].	3			
D2 + CHIP COL	OR 🗆 .1 / 🗆 .2 / 🗀 .	3			
D3 + CHIP COL	OR .1 / .2 /	3			
EXTRA	POSITION CENTR	E APPLICATION			
	If option 3 is chosen, please make your choice				
	☐ APPLICATION I	IN CENTRE	☐ APPLICATION OFF CENTRE ●		

Terms and conditions

Glaze A21 is not available for this shape.
Category B and category C glazes cannot be combined. Centre application is only available with a C glaze in combination with glaze A1, A2, A3, A4, A5, A6.
Minimum order quantity of 28 pieces. Please take into account 10% more or less delivery margin.





SHAPE: **SIDE PLATE ON FOOT** - ART. NR.: **SR1003** - SIZE: **14 CM**

Check the 'How to choose your glaze' section in de back of this brochure to choose the right glazing option.

NAME SR1003

OPTION 1	SINGLE COLOUR GLAZING		
	GLAZE A	Number A	
OPTION 2	DUAL COLOUR GLAZING		
	GLAZE A	Number A	
TOP -	GLAZE B	Number B	
воттом -	GLAZE A	Number A	
EXTRA	CHIP OPTION (SEE	E PAGE 59 FOR EXPLANATION)	

D1 + CHIP COLOR [.1 / [.2 / [.3

D2 + CHIP COLOR [.1 / [.2 / [.3

Terms and conditions

Glaze A21 is not available for this shape. Category B and category C glazes cannot be combined. Minimum order quantity of 28 pieces. Please take into account 10% more or less delivery margin.

ONE OF A KIND STILL A FAMILY



YOU WILL CREATE UNIQUE AND ONE OF A KIND DESIGNS BY USING REACTIVE GLAZES.
RANDOM PATTERNS AND COLOUR DIFFERENCES WILL FORM. HIGLY REACTIVE GLAZES ARE
MARKED WITH A B IN THE GLAZING INDEX.

REACTIVE GLAZES MAKE EVERY ITEM UNIQUE AND ALL UNIQUE ITEMS TOGETHER STILL FORM A FAMILY.




Many of the special glazes developed by our Studio are highly reactive and truly unique. All single items are one of a kind and all together they still form a family. That is the power of Studio RAW!

More info? See page 'Reactive Glazes'.

REACTIVE GLAZES

A FEW EXAMPLES OF HIGHLY REACTIVE GLAZES. EVERY ITEM IS UNIQUE AND TOGETHER THEY STILL FORM A FAMILY. HIGHLY REACTIVE GLAZES ARE MARKED WITH A B IN THE GLAZING INDEX



54

GLAZING INDEX

CHOOSE YOUR GLAZE FROM THE INDEX BELOW. THE GLAZES ARE NUMBERED AND CATEGORISED. DEPENDING ON YOUR CHOICE OF GLAZING, PLEASE CHOOSE A GLAZE FROM CATEGORY A, B OR C AND FILL IN THE GLAZE NUMBER ON THE ORDER FORM.

GLAZES CAT. A **SOLID AND REACTIVE A3** A2 **A4** White White White White Matte Glossy Lapwing Lapwing . Matte Glossy **8**A **A5 A6** Light Black Black Light Matte Glossy Blue Blue Matte Glossy A12 A10 Cobalt Pink Yellow Stone Blue-Matte Matte Blue Glossy Green Glossy A13 A16 A14 Sea Stone Stone Soap Blue-Green-Stone Foam Brown Brown Green Matte Glossy Matte Glossy A18 A21 Blue Metallic Lava Rusty Red Red/ Lustre Glass Craquelé Black A22 A23 A30 A27 Variation Variation Variation Orange Green lvory Gold Matte Misty Coast A31 Sandstone

GLAZES CAT. B CRYSTAL



Crystal Sky Blue



Crystal Night Blue



B3 Crystal Forest Green



B4 Crystal Earth Brown



B5 Crystal Taupe Bronze



B6 Crystal Yellow



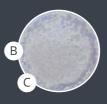
Crystal Snow White



B8 Crystal Blossom



B9 Crystal Green Misty



B10 Crystal Ivory



B11 Crystal Gold



B12 Crystal Orange

GLAZES CAT. C RAW

C1

Rocky

White







Vulcanic Black

WARNING!

The plates have a volcanic glaze. Pliling, bumping or hard pressure of objects can possibly result in the release of volcanic glaze flakes. Always check before use whether the plates are free of flakes. Due to possible health risks, these flakes are not fit for human consumption. Volcanic glazing is purely decorative and is not meant to be eaten from or to cut on its surface. Do not serve meals on the surface on which the volcanic glazing is. Washing and cleaning of these plates should ideally be done in an industrial dish washing machine.

INDEX

General note: The actual colour may deviate from the given example

- A Only available in Single Colour Glazing.
- B Highly reactive glaze. Every item is one of a kind and all unique items together still form a family.
- Only compatible with A1, A3, A5, A7, A9, A10 & A30. Not available on SR1001.
- D Not compatible with A15, A16, A19. Not available on SRH004 and SRH005.

HOW TO CHOOSE YOUR GLAZE

THERE ARE 4 GLAZING OPTIONS YOU CAN CHOOSE FROM TO CREATE YOUR OWN TABLEWARE.
PLEASE FIND THE AVAILABLE GLAZING OPTIONS ON THE ORDER FORM OF EACH SHAPE.
USE THE EXAMPLES BELOW TO MAKE THE RIGHT CHOICE.

OPTION 1 SINGLE COLOUR GLAZING



OPTION 2 **DUAL COLOUR GLAZING**



OPTION 3 CENTRE COLOUR GLAZING

EXTRA CHIPPED EDGES



EXTRA POSITION CENTRE APPLICATION

This extra option is available for the items SR1001 and SR1002.



This extra option is available for the items SR1001, SR1002,

SR1003, SRH001, SRH004, SRH005, SRH010, SRH011, SRH013

The edges will be chipped by hand so all chipped plates are unique and one of a kind. The chipped edges will be treated with a special wax-glazing.

EXTRA POSITION CENTRE APPLICATION



We hand-apply a perfect circle to the plate. You can choose to have the circle placed in the centre or slightly off-centre. Centre application is only available with a C glaze in combination with glaze A1, A2, A3, A4, A5, A6.

A. CHOOSE YOUR CHIP OPTION



Chipped





D3

Carved & chipped - half



U4
Chipped bulldog -



D5 Chipped bulldog -

Full

59

B. CHOOSE YOUR COLOR



.] Even



.∠ Brown



.3 Black

EXAMPLES



Option A (D1) + Option B (.2) =

D1.2



Option A (D2) + Option B (.3) =

D2.3



Option A (D3) + Option B (.1) =

D3.1

	Possibile combinations					
Plate	D1: Chipped	D2: Chipped - parts	D3: Carved & chipped - half	D4: Chipped bulldog - a third	D5: Chipped bulldog - full	
SR1001	Yes	Yes	No	No	No	
SR1002	Yes	Yes	Yes	No	No	
SR1003	Yes	Yes	No	No	No	
SR1011	No	No	No	No	No	
SRH001	Yes	Yes	No	Yes	Yes	
SRH004	Yes	Yes	No	Yes	Yes	
SRH005	Yes	Yes	No	Yes	Yes	
SRH006	No	No	No	No	No	
SRH007	No	No	No	No	No	
SRH008	No	No	No	No	No	
SRH009	No	No	No	No	No	
SRH010	Yes	Yes	No	No	No	
SRH011	Yes	Yes	No	No	No	
SRH013	Yes	Yes	No	No	No	
SRH014	No	No	No	No	No	
SRH015	Yes	Yes	No	Yes	Yes	

58



Bauscher**Hepp**

6612 Fleetwood Drive • Suite 104 • Raleigh, NC 27612 888.840.4333 • info@bauscherhepp.com www.bauscherhepp.com







