

Financial Performance Management (FPM)

Authors: Christian Fuchs and Robert Tischler

Publication: March 29th, 2021

Abstract

Corporate performance management (CPM) refers to processes, methods and tools for planning, steering, controlling and improving an organization's performance and profitability. CPM is therefore one of the central management tasks in the organization at strategic, tactical and operational levels. With regard to the management and monitoring of financial results across the organization, financial performance management (FPM) focuses on streamlining financial management processes.

This BARC Score examines the market for FPM products and portfolios. Based on countless data points from various BARC surveys and many analyst interactions, vendors are rated on a variety of criteria, from portfolio capabilities and architecture to sales and marketing strategy, financial performance and customer feedback.






Table of Contents

Overview
Inclusion Criteria
Evaluation Criteria
Portfolio Capabilities
Market Execution
Score
Score Regions
Evaluated Products 12
Vendor Evaluations 13
Anaplan14
Board International16
IBM
Infor
insightsoftware
Jedox24
LucaNet
OneStream Software
Oracle
Prophix
SAP
Unit4
Wolters Kluwer CCH Tagetik
Workday
Other Vendors
Related Research Documents 45
BARC Score Consulting Services 46

BARCSCORE

Overview

Corporate performance management (CPM) plays a crucial role in increasing the competitiveness of companies and is one of the central management tasks in the organization. The goal of CPM is to align the company's strategy and goals with business processes in order to achieve the highest level of performance at strategic, tactical and operational levels. With regard to the management and monitoring of financial results across an organization, financial performance management (FPM) focuses on streamlining financial management processes.

The results of business processes and the process of service creation are both critical to a high level of performance. Performance management therefore refers to processes, methods and tools for planning, steering, controlling and improving an organization's performance and profitability. The support of corporate and financial management in terms of decision support and coordination with methodology and processes is an inherent element of performance management. Performance management includes management processes that help companies to manage and control their performance, aiming to improve the effectiveness and efficiency of:

- Strategy management
- Planning, budgeting and forecasting
- Governance, risk management and compliance
- Financial consolidation and external reporting
- Reporting and analysis

In recent years, many companies have painfully recognized the importance of transparency in business processes for efficient management. This transparency does not only include looking back into the past ("what has happened") but increasingly requires anticipation and reflection of future developments in an organization's process goals and structures ("what will happen").

Performance management takes place through analytical processes at strategic, tactical and operational levels utilizing processes, methods and tools. Processes determine the sequence of how to manage an organization's performance including the typical management tasks of planning, steering and control. Figure 1 depicts how these processes (typically at a tactical level) relate to each other, but also their connection to process execution (operational level) and strategy management (strategic level). Processes and decisions use methods and include data about the past (e.g., in reporting and analysis), about processes currently running (in activity monitoring) but increasingly also about the future (in planning and forecasting) and have to be aligned with the organization's vision and strategy. The measurement of goal achievement, planning, steering and controlling should be based on an integrated performance indicator framework (metrics) that is aligned with the organization's strategic objectives and the targets of decision-makers. Defining this framework of metrics and aligning it with the organization's goals is one of the key tasks of strategy management.

Finally, an important success factor for performance management is the systematic linking and coordination of the aforementioned processes and tasks. Technology and tools have to support organizations at strategic, tactical and operational levels in profitably combining standardization and flexibility. Integrated data storage and centrally harmonized master data provide a single, common data basis for all processes and tasks to ensure integrated performance management. In particular, the integration of performance management processes in common software platforms is a means of avoiding problems and user dissatisfaction. Best-in-class companies recognize this important relationship and therefore regularly opt for specialized integrated software platforms. Paying attention to the integration of performance management is therefore especially important for companies when selecting software products in order to support the management cycle shown in Figure 1.

BARCSCORE

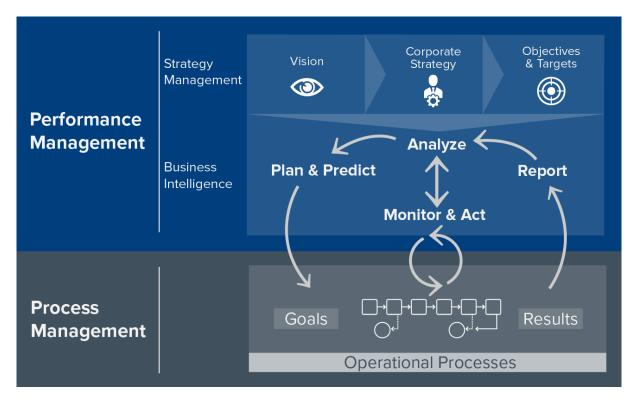


Figure 1: The BARC Decision Support Framework

This BARC Score focuses on the market for FPM products and portfolios, which is highly competitive. Besides a few international software generalists offering their portfolios worldwide, there are many local specialists challenging the big vendors. This report analyzes the strengths and challenges of all the leading vendors as well as many smaller vendors that often have less visibility, but equally offer outstanding value to their customers.

Performance management initiatives always include more than just the front-end products. The technical architecture also includes data warehouses and data marts (e.g., for planning), data integration and data quality components, dictionaries, repositories and many other technologies. Organizations should have a proper analytics and performance management strategy that goes well beyond an architecture blueprint to include non-technical requirements, alignment with corporate strategy, organizational models, outcome-based priority settings and a proper roadmap.

Still, when it comes to kicking off or expanding a FPM program, the initial focus almost always lies on the required toolsets. While this may not be the ideal starting point, at some stage a platform, portfolio or product decision has to be made. This document will help with the selection process by evaluating the market leaders and most commonly used product sets.



Inclusion Criteria

There are two separate categories of inclusion criteria for this BARC Score: the first is associated with a vendor's products and portfolios and the other is linked to the financial results relating to those products.

To be evaluated in this BARC Score, a vendor has to have a strong focus on providing FPM functionality (not only analytics functionality) and supply at least four out of five technologies from the following list in a solution not merely focused on one industry or use case:

- Financial planning
- Financial consolidation
- Operational planning and forecasting
- Reporting
- Analysis

In addition, a vendor has to generate a minimum of 20 million EUR in revenue per year (software revenue) with the evaluated product set in this BARC Score, spread across Europe and at least two additional geographies. Furthermore, the product set must have a significant number of implementations and license or subscription revenues worldwide across different geographies to be considered as global. We consider the following regions as individual geographies:

- Europe, Middle East and Africa
- North America
- Latin America
- Asia-Pacific

There is no differentiation between on-premises offerings and cloud-based product sets.

Evaluation Criteria

Every vendor is evaluated on two dimensions: Portfolio Capabilities and Market Execution. Each represents one axis on the Score. These two dimensions include the following sub-criteria.

Portfolio Capabilities

The Portfolio Capabilities criteria selected to rank the vendors in this Score include the following technologies and their corresponding weightings (see Table 1). In general, Portfolio Capabilities reflect functional and architectural criteria. A special emphasis is placed on ease of use for business users. With regard to the vendor ratings in this Score, the focus is rather on the predefined business content and FPM solutions that the vendors provide and less on flexibility for individual applications that can be built with development environments.

On the Portfolio Capabilities axis, we rate the FPM portfolios in this Score using the following criteria and corresponding weightings.

Please note: Only vendor-distinct functionality is rated in our vendor portfolio ratings, not that of integrated OEM products or partner solutions.



Financial planning

Planning and forecasting are indispensable for managing business in general and corporate performance in particular. By directly comparing actual and planned figures, companies can effectively monitor the progress and impact of their planned actions and adjust their goals accordingly. This is not only true for planning and forecasting financial results but also operational aspects.

Financial planning is a key element in finance control and supports financial management. Besides maximizing profits and increasing shareholder value, one of the most important objectives of financial planning, budgeting and forecasting is to ensure a company's liquidity. Therefore, financial plans have to focus on planning the financial results of an organization (e.g., balance sheet, income statement, cash flow), which may also include a consolidation of the financial plans of individual companies and subgroups if regarded at group level. For this reason, functionality for financial consolidation is often required in financial planning as well.

To comprehensively present the financial view of a company, financial planning must be linked with operational sub-plans. Financial planning is only meaningful if dependencies between the individual sub-plans are taken into account and consistent results from all sub-plans are included in financial planning. The effects of operational planning on the financial results of a company are only directly visible and conclusive when they are completely and automatically integrated. The sequence of detailed planning steps through to financial planning is largely determined by the enterprise's individual driver model.

Financial consolidation

The preparation of consolidated financial statements of all individual legal entities of a group is not only obligatory from a financial and legal point of view, but also serves as orientation for all decisions relevant to the group as well as for planning and controlling of the entire company. In particular, financial planning at group level (consolidated P&L, balance sheet, cash flow) requires a consolidation of the data from individual legal entities in order to be economically correct. Organizations that place a high value on the correct representation of group relationships often aim for an intensive integration of financial planning and financial consolidation with a focus on profit planning.

Portfolio evaluation

Portfolio evaluation includes an assessment of each vendor's overall portfolio from a customer perspective. A state-of-the-art FPM platform must have consistent user interfaces and provide integrated functionality for financial planning; financial consolidation; operational planning and forecasting; reporting and analysis. Consistency and seamless integration are important criteria for the optimal support of FPM processes and the whole management cycle. Having all FPM functionality in one integrated product on one database is certainly preferable to an integration, for example, at database level between different products with the need for ETL processes to transfer data.

Moreover, the product's lifecycle and maturity are assessed. Customers often complain about reliability and stability in early product releases. Early versions are rarely as functionally rich as mature products so they usually do not meet all their customers' functional requirements. And sometimes vendors offer mature products that are no longer being enhanced with innovative, new features. As a consequence they may not fulfill new and emerging requirements.

Infrastructure evaluation

Infrastructure evaluation focuses on the overall architecture of each vendor's product portfolio and includes a broad range of technical criteria. This particularly includes the integration of the various components, from the perspective of the front end and user experience as well as at infrastructure levels, including data access, models and metadata. Furthermore, a modern FPM platform has to be open in the back end to integrate data from different sources but also in the front end to integrate with widely used BI and analytics solutions such as Microsoft Power BI, Qlik and Tableau. Integration with the latter **BARCSCORE**

seems to be increasingly in demand in our experience. In addition, support for different platforms, scalability, performance optimization techniques and security settings are considered in this evaluation.

Ease of use for business users

Ease of use considers the general user-friendliness of a FPM product for business users in areas such as model design, screen generation, content development and administration in business departments. Unified interfaces with a clear and modern design are required to attract business users. Good integration between all components and reliable performance are vital for productivity in content creation – from plans to reports and dashboards and beyond. In business-user-oriented tools, coding must be optional, and navigation must be made easier through the use of wizards. This criterion is included because ease of use for business users is often a very important criterion in software selection processes.

Reporting

Together with analysis, financial and operational reporting forms the backbone of FPM and encompasses all tasks of information provision for internal and external stakeholders. Individual subcategories include formatted reporting, ad hoc query and reporting as well as (management) dashboards.

Formatted standard reports are usually page-oriented reports run on regular schedules or triggered by alerts, users or external requests. These include static reports – which normally appeal to the widest audience in a company or external auditors and authorities – and dynamic reports, which enable users to filter reports based on predefined parameters.

In many cases, business users require greater interactivity than they can get from predefined (standard) reports and dashboards. Ad hoc query and reporting is geared to non-technical report developers from business departments and provides basic filtering and navigation features (e.g., drill down, ranking, conditional formatting, etc.).

Dashboards are also referred to as cockpits, scorecards or analytic applications. They provide graphical views of key performance indicators combined with the ability to drill down to details.

Analysis

Data analysis products differ from basic reporting tools in that they are able to probe much more deeply into financial and operational data and generate new information that can be understood and actioned upon by the business. Further analyses can be carried out using mathematical methods. Traditional online analytical processing (OLAP) provides dimensional data views, which make it easy for users to drill down, drill across and pivot dimensions as well as apply sophisticated calculations without scripting. Certain analysis products also offer methods to support set-based, visual or discovery-oriented data analysis.

Operational planning and forecasting

Software products require flexibility to support all necessary operational planning processes such as sales, production and HR. Since it is no longer sufficient to plan these operational areas in isolation, many companies are striving to better integrate their overall planning. The sequence of the individual operational plans towards the overall planning of financial results in the sense of integrated corporate planning is for the most part predetermined by logical laws.

Integrated corporate planning models consist of planning structures (master data), key figures and planning logic, and combine different operational and financial plans. The coordination of the various planning activities and planners involved is handled by process control functionality (workflow). For plan data entry, specific planning functionality (e.g., data allocation, comments, forecasting and simulation) is provided.



Table 1: Portfolio Capabilities – Weighting of Criteria

Criteria	Weighting
Financial planning	High
Financial consolidation	High
Portfolio evaluation	High
Infrastructure evaluation	Medium
Ease of use for business users	Medium
Reporting	Medium
Analysis	Medium
Operational planning and forecasting	Medium

Market Execution

On the Market Execution axis, we rate the FPM vendors in this Score using the following criteria and corresponding weightings (see Table 2).

Product strategy

This is the most important of all the criteria. Vendors are rated on their product development track record, product roadmap and innovation, as well as the company portfolio's alignment with current market trends and demands.

Customer satisfaction

Here, we include the 'Customer satisfaction' KPIs from BARC's 'The Planning Survey' and 'The BI & Analytics Survey'. These take into account product satisfaction, vendor support and implementer support, recommendation and price-to-value ratings reported by customers. The ratings of vendors that provide more than a single product are combined into a single rating. Vendors not included in 'The Planning Survey' or 'The BI & Analytics Survey' (e.g., due to a limited number of survey responses from their customers) receive an average rating. This average rating stands for "satisfied" and does not negatively affect the score.

Financials

This criterion covers the financial position of a vendor, from market capitalization, cash position and EBITDA to profitability, burn rate and investment rounds. For private companies or vendors that don't break out the numbers for individual product lines, estimated figures are used.

Geographical coverage

Vendors are evaluated on their global presence. We look at the various geographic regions and major countries in which the company conducts business with both a sales and marketing presence as well as development and support functions.



Ecosystem

In this category, we evaluate the extended ecosystem in which the vendor participates. This includes business partner networks; hardware and cloud infrastructure providers; consulting firms and systems integrators; and other technology alliances.

Sales strategy

To rate a vendor's sales strategy, we look at the various channels through which the company goes to market: with both direct and indirect sales teams, through distributors, value-added resellers (VARs), online channels and OEM relationships. We also evaluate the vendor's product pricing and sales models, such as perpetual licensing, support subscription, open source and freemium.

Organizational strength

Vendors are rated on their organizational stability, which is influenced by consistency of corporate strategy, continuity of executive leadership, but also staff turnover, reorganization and layoffs.

Marketing strategy

A vendor's marketing strategy is evaluated by rating its corporate and product messaging, the company's presence in printed media, advertising and social networks, as well as its ability to run events, such as conferences, seminars, roadshows and webinars.

Criteria	Weighting
Product strategy	High
Customer satisfaction	High
Financials	Medium
Geographical coverage	Medium
Ecosystem	Medium
Sales strategy	Medium
Organizational strength	Medium
Marketing strategy	Low

Table 2: Market Execution – Weighting of Criteria

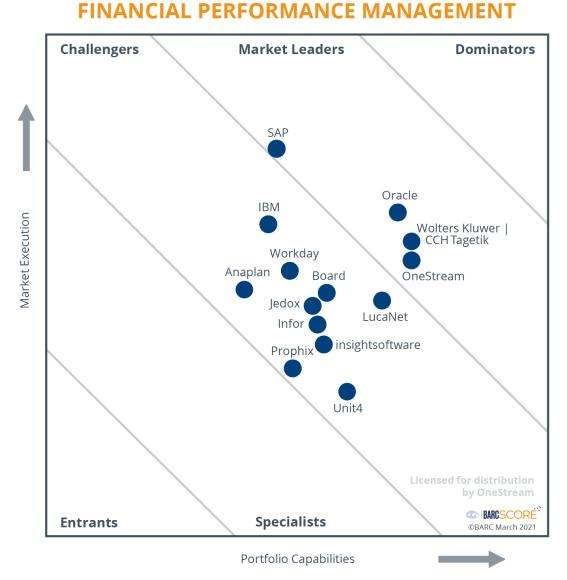


Score

Calculating the individual ratings for all criteria and all vendors produces two scores per company: the Portfolio Capabilities score and the Market Execution score, each being plotted on the corresponding axis and thus resulting in the vendor's dot on the following BARC Score graphic (see Figure 2).

Please note: Only vendor-distinct functionality is rated in our vendor portfolio ratings, not that of integrated OEM products or partner solutions.





Disclaimer: BARC Score is published by BARC GmbH (BARC). This chart is part of a larger research document, which contains explanations of the methodology and criteria behind the chart, and should be viewed in the context of the full document. BARC does not endorse any of the vendors featured in its research documents, and does not advise readers to select only those vendors with the highest ratings. Vendors appearing in the bottom left corner of this chart are market entrants or specialists and should not be interpreted as inferior. Those vendors in the top right area are not necessarily superior, but have strong portfolio capabilities and market execution.

Figure 2: BARC Score Financial Performance Management (FPM)



Score Regions

Vendors can be positioned in one of five regions, depending on their total score on each of the two axes.

Dominators

Dominators are vendors that drive both technology and market adoption in a highly influential manner. They possess both a broad portfolio of market-leading and dominating products with a strong brand as well as a robust commercial prowess through best-in-class sales and marketing programs, an extensive ecosystem of business partners and alliances, and a rock-solid financial position. Dominators are considered a contender in virtually every planned implementation.

Market Leaders

Market Leaders are well established vendors that drive strong market adoption, supported by technology innovation and strategic acquisitions and by leveraging robust account management and a solid track record. Their portfolio enjoys high brand awareness in the market and covers an extensive range of technologies and services with only few gaps. Market Leaders typically have a large market share, making them a viable contender in almost all implementation scenarios.

Challengers

Challengers come in various shapes and sizes. They can be large vendors tapping into a new market by acquisition and pushing their way in with force, small innovative companies with a promising portfolio but limited sales and marketing resources, or vendors that attempt to disrupt a market with a new technology approach or different business model.

Specialists

Specialists are usually smaller vendors with a portfolio focused on a specific market segment. They can be either limited in their technical capabilities by concentrating on certain features and functions, or they may only focus on select geographic regions rather than the global marketplace.

Entrants

Entrants are usually startups with limited reach and visibility in the market. Their product capabilities are incomplete when compared to competitors, and their long-term market potential is still unproven.



Evaluated Products

The latest versions of the following products are evaluated in this BARC Score:

Vendor	Product(s)			
Anaplan	Anaplan			
Board International	Board			
IBM	IBM Planning Analytics powered by TM1 IBM Cognos Controller IBM Cognos Analytics			
Infor	Infor d/EPM Birst			
insightsoftware	Bizview Certent Jet Reports Longview Spreadsheet Server Tidemark			
Jedox	Jedox			
LucaNet	LucaNet			
OneStream Software	OneStream			
Oracle	Oracle Cloud EPM Oracle Hyperion EPM Oracle Analytics Cloud Oracle Analytics Server			
Prophix	Prophix			
SAP	SAP Analytics Cloud SAP Business Planning and Consolidation SAP S/4HANA Finance for Group Reporting SAP BusinessObjects BI			
Unit4	Unit4 FP&A			
Wolters Kluwer CCH Tagetik	CCH Tagetik			
Workday	Workday Adaptive Planning			



Vendor Evaluations

In the following section, we discuss each vendor and highlight their strengths and challenges based on customer surveys and market research by the authors.

Each vendor description includes vendor-related information, products covered in the BARC Score, and strengths and challenges.



Anaplan

San Francisco, CA, USA

www.anaplan.com

Anaplan, Inc. (NYSE:PLAN) is a cloud-native enterprise software-as-a-service (SaaS) vendor headquartered in San Francisco, USA. The company was founded by the people behind Adaytum (ex-IBM Cognos Planning) and currently employs more than 1,600 people worldwide. Several major investors have financed Anaplan's growth and global expansion.

The Anaplan platform began its development in 2006 and was officially released in 2008. The company's name is a combination of analytics and planning. The product represents a new generation of planning products developed with state-of-the-art technologies on a modern software architecture. Anaplan is a purely cloud-based platform using an in-memory database to store data (with patented Hyperblock technology). The goal behind Anaplan's development was to create a new planning platform with the ease of use and flexibility of a spreadsheet and the scalability of an enterprise planning product in the cloud.

Anaplan targets corporate finance and operational business departments to connect financial and operational plans to support multiple use cases across finance, sales and marketing, workforce and supply chain in large enterprises and groups worldwide. The goal is to support customers with a modern, integrated platform by joining people together with plans and data. In addition to horizontal use cases, the platform offers industry-specific solutions across a number of verticals such as consumer goods & retail, banking & insurance, telecoms and life sciences. Anaplan's partner ecosystem, which includes consulting and systems integration organizations, offers a number of such solutions built on the platform. Anaplan features a 'Partner Solutions Showcase' where customers and prospects can explore these solutions.

Anaplan has more than 1,500 customers in over 50 countries worldwide. Implementations range from double-digit to several thousand users per installation. To sell and particularly to implement Anaplan, the vendor has an expansive global partner ecosystem of more than 175 partners including technology partners with supplementary technical capabilities.

Anaplan provides flexible functionality for centralized top-down as well as decentralized bottom-up planning approaches. With its 'connected planning' platform approach, customers can create various planning models on different aggregation levels (strategic and operational planning) for an integrated enterprise planning approach (including financial planning). The vendor's in-memory database supports detailed planning models with data up to transactional level (articles, stores, employees, etc.). In addition to the 'Partner Solutions Showcase', Anaplan offers hundreds of prebuilt apps, solutions, templates and accelerators via the vendor's App Hub site (e.g., for financial planning, sales performance management and demand management).

- Anaplan is technologically a modern cloud-based planning platform for use across financial and various operational business departments, with complementary analytics functionality, which is highly recommended by customers.
- Flexibility for a wide variety of planning approaches (centralized top-down, decentralized bottom-up) and planning topics (operational planning, financial planning, workforce planning, sales planning, etc.) and is industry agnostic.
- Integrated advanced analytics functions and predictive algorithms leveraging machine learning (ML), artificial intelligence (AI) and optimization techniques. Moreover, Anaplan has announced PlanIQ, a new open box intelligence framework to make AI and ML-based forecasting more accessible to business users. With PlanIQ, customers can leverage multiple intelligence techniques such as native predictive capabilities based on internal and external data as well as

integrations with third-party ML engines of choice (e.g., Amazon Forecast) to derive new insights and recommendations.

• Lots of predefined planning models and applications on Anaplan's App Hub site (e.g., for financial planning, sales performance management and demand management).

Challenges

BARCSCORE

- Cloud-only the product is purely cloud-based and not available on-premises. Web access is
 essential to use the product (except for offline planning in the Excel add-in).
- Anaplan provides its own data integration options at multiple levels, while third-party ETL tools are also used to connect to source systems (particularly when predefined data connections are required). Anaplan does offer connectors for industry-leading ETL/ESB tools, such as Informatica, Dell Boomi, SnapLogic and MuleSoft, as well as Informatica Cloud as HyperConnect. However, customer feedback in BARC's 'The Planning Survey' shows that neither Anaplan's predefined data connectivity nor its data integration capabilities entirely satisfy customers. With Anaplan CloudWorks, the vendor has recently launched a new integration framework that facilitates and automates integration with internal and external (cloud-based) data sources (e.g., AWS S3) and services (e.g., PlanIQ). In addition, new transactional APIs provide customers with faster access to granular data.
- Anaplan is essentially a comprehensive planning platform rather than a BI and analytics tool, which is confirmed by BARC's 'The Planning Survey'. However, it does support functionality for OLAP analysis and screen-based, self-service dashboarding. Its native mobile app enables access to insights on the go. Furthermore, this is supplemented by prebuilt third-party analytics integrations with, for example, Tableau, Microsoft Power BI and Workiva to connect Anaplan data and models with specialist BI and analytics tools.
- According to customer feedback in BARC's 'The Planning Survey', Anaplan is relatively expensive compared to its mid-market focused competitors.



Board International

Chiasso, Switzerland

www.board.com

Board was founded in 1994 and employs more than 500 people worldwide. Both its European head office and software development headquarters are located in Chiasso, Switzerland. A second regional US headquarters is located in Boston, Massachusetts. Board has 25 offices worldwide and a global partner network. More than 3,000 customers worldwide use Board to implement CPM and analytics projects. The company currently has a strong focus on internationalization, particularly by building up its presence in the United States. The ownership of the company changed in 2019, when Nordic Capital acquired a majority share in Board International to support the vendor's continued international expansion.

Board aims to provide an all-in-one decision-making platform which unifies BI and analytics with CPM and advanced analytics capabilities. The vendor focuses on providing end-to-end support to key decision-making processes in companies by combining self-service capabilities with enterprise scalability and governance. The goal is to deliver an easy-to-use and coding-free toolkit for business power users to build tailored CPM and analytics applications in a technically homogeneous environment.

Board provides a combined product consisting of a front end and a proprietary multidimensional inmemory data processing technology, which also allows for business-user-friendly data modeling. The product provides a consistent environment for administration, development and utilization. Due to its tightly integrated front and back ends, the proprietary Board data model allows only limited access for third-party front ends. Board is available in the cloud (leveraging Microsoft Azure) and on-premises.

At its core, Board is a flexible web-based development environment for creating dashboarding, reporting, analysis, planning and predictive and advanced analytics applications that can also be used for financial consolidation and strategy management. Particularly for planning, forecasting and simulation use cases, Board offers strong and comprehensive functionality. Users can create and tailor a broad range of applications specifically to their own needs bringing together financial and operational data. Moreover, Board and its partners offer prebuilt business content via the Board Marketplace. Applications such as financial consolidation and lease accounting are available from Board itself. Additionally, Board offers blueprint models for specific topics and industries such as integrated business planning and sales analytics and planning, or for the fashion retail and automotive industries. These can be adapted to customers' individual needs.

Strengths

- Flexible, fully web-based CPM and analytics product with tightly integrated system architecture of proprietary multidimensional in-memory database and front ends.
- Graphical and coding-free development environment for business power users to create tailored CPM and analytics applications.
- Comprehensive planning, budgeting and forecasting functionality for all kinds of planning approaches (top-down, bottom-up or combinations of both). Customers can address various workflow-based planning topics on one common platform with different aggregation levels (e.g., strategic as well as operational planning) for an integrated corporate planning approach (including financial planning).
- The company is strongly focused on growth, internationalization and innovation.

Challenges

• Limited access to the proprietary Board data model for third-party front ends.

 Board still focuses strongly on individually tailored solutions. Compared to the competition, limited prebuilt business content is available from Board itself. However, the vendor's strategy has changed and the first prebuilt applications are now available for financial consolidation and lease accounting with more to follow. Moreover, Board offers blueprint models for specific topics and industries such as integrated business planning and sales analytics and planning, or for the fashion retail and automotive industries. These can be adapted to customers' individual needs.

BARCSCORE

- The product's flexibility can lead to quite complex handling for inexperienced users when implementing and building intricate applications.
- Prices for Board have increased in recent years. According to customer feedback from 'The Planning Survey' and 'The BI & Analytics Survey', many now consider the product to be costly.



IBM

Armonk, NY, USA

www.ibm.com

IBM is one of the world's largest vendors of IT hardware, software and services. The company has a global workforce of more than 350,000 employees and is active in over 170 countries.

IBM offers a comprehensive portfolio of on-premises and cloud analytics, performance management (in particular, planning and financial consolidation) and advanced analytics solutions. The core offerings consist of IBM Cognos Analytics for BI, IBM Planning Analytics powered by TM1 for planning and IBM Cognos Controller for financial consolidation and regulatory reporting.

IBM Planning Analytics powered by TM1 – the vendor's strategic enterprise planning product – is a core element in IBM's performance management portfolio and has been on the market since the 1980s. Due to its rich functionality for planning and OLAP analysis, and its in-memory technology, the product plays a strategic role for IBM. Planning Analytics is available in both classical on-premises (Planning Analytics Local) and cloud (Planning Analytics on Cloud) versions. Essentially, Planning Analytics is a high-performance, multidimensional in-memory database for budgeting, planning and forecasting with Excel and web front ends. The product is targeted at business power users for building all kinds of applications (planning, analytics, strategy management). Therefore it has no dominant focus on any one particular topic (financials, sales, HR, etc.). In the latest version of Planning Analytics, the web client user experience has been improved, charting options and visualizations have been added, and workflow and predictive functions have been strengthened. The new workflow capabilities support the creation of guided planning scenarios. Planning tasks can be assigned to individual planners and their status can be tracked in a status monitoring overview. Furthermore, some Al-based predictive functions have been introduced to Planning Analytics, based on historical time-series data and a series of predefined algorithms.

IBM's enterprise BI and analytics solution – Cognos Analytics (formerly Cognos BI) – provides functionality for dashboards, reporting, analysis and data modeling in a web-based, integrated user experience. Cognos Analytics combines ease of use with elaborate governance features in an end-to-end platform. The solution offers search-oriented analysis (NLQ) with encapsulated cognitive capabilities aimed at business users. IBM is continuing to invest in AI capabilities across data modeling, dashboards, data exploration and AI-learning of user preferences. Moreover, it has extended Cognos Analytics in the area of advanced analytics. The product is typically used in larger scenarios supporting the needs of many concurrent users as well as large data volumes.

IBM Cognos Controller is a cloud-based solution designed to support the close, consolidation and reporting process. The tool offers functionality for legal consolidation as well as management consolidation. IBM Cognos Controller supports generally accepted accounting standards such as IAS, IFRS, US GAAP, local GAAPs and other regulatory requirements.

- IBM Planning Analytics offers comprehensive flexibility for business power users to create budgeting, planning and forecasting as well as analytics applications based on a high-performance in-memory database.
- Comprehensive Excel-based functionality for preparing individual applications in IBM Planning Analytics (modeling, custom planning forms, etc.) and publishing them to the web.
- With Cognos Analytics, IBM offers a tightly integrated, web-based end-to-end platform for governed analytics for business users that spans data preparation and modeling to analysis, reports and dashboards.
- Well established and expansive partner community with global product support and knowledge.



Challenges

- Compared to market leading vendors, IBM's financial performance management capabilities are offered across several products (e.g., IBM Planning Analytics for planning, IBM Cognos Controller for financial consolidation and regulatory reporting, IBM Cognos Analytics for BI) but not in an integrated and homogeneous suite.
- Planning Analytics is essentially a development environment for budgeting, planning and forecasting as well as analytics. Compared to competitors, only limited prebuilt business content is currently available with Planning Analytics. However, predefined business content is available from partners and IBM now offers business content with its IBM Accelerator Catalog.
- Planning Analytics itself offers limited reporting capabilities compared to market leading CPM products (e.g., formatting and layouting for page-based print reporting). However, an integration that uses IBM's enterprise BI suite for advanced reporting with Cognos Analytics is in place.
- The integration between the Planning Analytics, Cognos Controller and Cognos Analytics products has improved but is incomplete. However, dashboards from Cognos Analytics can be embedded in the Planning Analytics Workspace for example.
- Comparatively expensive planning and analytics products, although the cloud versions of Cognos Analytics and Planning Analytics offer alternatives for cost savings and faster time to value.



Infor

New York, NY, USA

www.infor.com

Infor is a global US-based vendor of industry-focused business software solutions. The company was founded in 2002, has 140 locations worldwide and supports over 67,000 customers in around 180 countries. Infor is privately held by Koch Industries.

Infor's CPM, BI and analytics portfolio comprises two main solutions: Infor Dynamic Enterprise Performance Management (d/EPM) and Infor Birst. Infor d/EPM is the vendor's original analytics and CPM product and was initially developed by MIS long before 2002. Infor d/EPM includes components for dashboards, reporting, OLAP analysis, planning and financial consolidation. Since the acquisition of Birst in 2017, Infor has changed its go-to-market and product positioning strategy significantly, splitting its portfolio into CPM and analytics products, which are integrated with each other. Infor d/EPM is now positioned to serve CPM usage scenarios (including planning and financial consolidation) and Birst to serve analytics use cases. Infor d/EPM and Birst are marketed to mid-sized companies and large corporations in all industry sectors. Both products can generally be used with Infor's existing ERP, CRM and SCM applications via predefined connectors but also standalone with third-party data sources (e.g., SAP, Salesforce, etc.). However, when selling the products, Infor has a strong focus on its own customer base and upselling analytics in addition to operational applications.

Infor d/EPM is a flexible CPM product combined with prebuilt business content. The platform provides a multifaceted development environment for tech-savvy business power users to build custom CPM and analytics applications. Predefined CPM applications are available for various business functions and industries, including strategy management, budgeting, planning, financial consolidation, workforce planning and budgeting and others. Recently, the vendor introduced a new version of Infor d/EPM with a completely rebuilt architecture using a state-of-the-art services architecture across all components and modernization improvements as well as several newly developed components such as Excel integration, business modeling, relational modeling and d/EPM administration.

Birst is Infor's cloud-based flagship BI and analytics platform and plays a significant role in its unified cloud strategy. Birst connects to Infor's business applications such as ERP and CRM, to Infor d/EPM's underlying OLAP database, as well as to non-Infor systems. For selected Infor applications (e.g., Cloud-Suite Analytics, Lawson Analytics), Infor provides an analytic-ready data warehouse with semantic layer, predefined KPIs, reports and dashboards. In addition to providing formatted and ad hoc reporting, dashboarding, self-service data discovery and advanced analysis, Birst offers a full-stack solution that includes ETL and data preparation, data warehousing, mobile access and machine learning integration.

- Infor d/EPM as an integrated application suite for dashboards, reporting, analysis, planning and forecasting as well as financial consolidation with proprietary multidimensional data storage.
- Multifaceted development environment for tech-savvy business power users to build tailored CPM and analytics applications (Infor d/EPM). Predefined CPM applications for various business functions and industries are available.
- Strong functionality for ad hoc analysis and planning integrated in Infor d/EPM's Microsoft Excel add-in.
- Birst as a cloud-based enterprise analytics platform with a modern, flexible semantic layer concept to provide both governance and consistency as well as data discovery to support agile development for business users.



Challenges

- Unlike most of its competitors, Infor splits its portfolio into CPM (Infor d/EPM) and analytics products (Birst) however, d/EPM also has its own analytics functionality. Integration between on-premises versions takes place at data level with the capability to display visualizations from both systems in a single view dashboard in either system or on the Infor Ming.le collaboration platform. In the cloud, d/EPM and Birst use the same data source Data Lake, including drill-through capabilities for both directions. There are no additional integration tasks required.
- Infor d/EPM is essentially a flexible development environment. Creating content with the product requires tech-savvy business power users and flexibility can lead to complex handling when implementing/building intricate applications. In recent years, Infor has invested in d/EPM's UI and UX and has replaced a number of the technical development modules with user-friendly features in areas such as data modeling, data integration and administration.
- Infor d/EPM is generally available on-premises and in the cloud (leveraging Amazon Web Services). However, some services such as Infor Coleman AI are available in the cloud version only as they leverage cloud-based services like Amazon building blocks for AI. However, for on-premises customers, AI and ML alternatives such as the integration of R libraries are available.
- According to BARC's 'The Planning Survey' and 'The BI & Analytics Survey', many customers
 express negative feedback, particularly regarding legacy versions of Infor d/EPM and especially
 in relation to the business value Infor d/EPM provides, customer satisfaction with vendor support, lack of functionality and poor sales experience. For new customers using Infor d/EPM's
 current version with its rebuilt architecture and features, the vendor expects improved customer
 feedback for product functionality and experience in the future.



insightsoftware

Raleigh, NC, USA

www.insightsoftware.com

insightsoftware is a US-based global provider of solutions for the office of the CFO backed by private equity investors TA Associates and Genstar Capital. The company employs more than 900 people and serves over 25,000 customers with 400,000 active users worldwide. insightsoftware was formed in 2018 out of a merger of Hubble by insightsoftware.com and Global Software, Inc. The vendor's rapid growth in recent years has been largely inorganic and driven by the acquisition of vendors such as Excel4apps, CXO Software, BizNet Software, Jet Global, Bizview Systems, Longview Solutions, Mekko Graphics, Event 1 Software, Viareport, IDL Group and Certent. This strategy has resulted in a broad portfolio of finance software solutions.

insightsoftware's product portfolio includes solutions for the key processes of today's finance organizations: financial reporting and dashboards (e.g., Spreadsheet Server, GL Wand, Jet Reports, CXO, Certent), budgeting and planning (e.g., Bizview, Tidemark), financial consolidation and close management (e.g., Longview, IDL, Viareport), tax provisioning and transfer pricing (Longview). These solutions can be used independently or in combination and are offered based on customer requirements and strategic directions (e.g., global or local orientation of an organization, company size, connectivity to source systems, etc.).

insightsoftware's goal is to connect its product portfolio to form solution stacks for capital management, controllership and financial planning and analysis (FP&A). With a common branding and UI, insightsoftware is working towards creating a comprehensive platform sharing key data and connectivity to source systems.

Strengths

- Comprehensive solution portfolio for the key processes of finance organizations including financial reporting and dashboards, budgeting and planning, financial consolidation and close management, tax provisioning and transfer pricing.
- Strong individual solutions with comprehensive functionality for supporting finance processes that can be used independently or in combination, processing data from various source systems.
- Depending on customer requirements and strategic directions of companies, insightsoftware's portfolio offers apposite solutions for individual finance use cases in different industries.

Challenges

- Significant functional overlaps in insightsoftware's product portfolio (especially for reporting, planning and budgeting, and financial consolidation) with the challenge to reasonably position these products for potential customers.
- The breadth of the product portfolio means continuous further development, integration and unification of the different portfolio components towards a comprehensive platform is a major challenge.
- While many of insightsoftware's products have a long history and existing customer base, the vendor is relatively new to the market, only launching in 2018. Today, insightsoftware and its products are a long way from achieving the same market presence and global visibility of rival finance software solutions vendors.



• A number of solutions in the portfolio currently have a rather local market spread and customer base. Enterprise customers with global implementation requirements should evaluate similar references for the use of insightsoftware's products.



Jedox

Freiburg, Germany

www.jedox.com

Established in 2002, Jedox has grown into a team of 250 employees. The vendor serves 2,500 clients in 140 countries worldwide through its headquarters in Freiburg, Germany, its seven international offices, and a network of 250 partners and global alliances. Besides implementers, the vendor has extended its technology partner network to include Salesforce (including Tableau), Microsoft (Azure, Office, Power BI, Dynamics) and Qlik. In January 2021, Jedox announced a \$100+ million investment from global venture capital and private equity firm Insight Partners alongside existing investors Iris Capital, eCAPITAL and Wecken & Cie, to accelerate customer growth and increase its global footprint while enhancing its CPM platform.

The company's flagship product is Jedox, a flexible CPM and analytics platform with planning, budgeting and forecasting, reporting, analysis and financial consolidation capabilities. The solution offers both an Excel client and web interface as front ends. The Excel add-in is a classic spreadsheet interface combining well-known Excel functions with additional Jedox features. The web client has a browser-based spreadsheet interface – a type of Excel on the web – with additional functions. The underlying philosophy of Jedox is to extend the familiar Excel environment with specific analytics functionality. The software is available in the cloud (leveraging Microsoft Azure or other cloud infrastructure providers), on-premises, and also in private cloud environments.

The product is aimed at business power users who create individual planning and analytics applications. With the product's own in-memory database, users have the advantage of a flexible multidimensional experience while staying in their familiar spreadsheet environment. However, tasks such as integrating data into Jedox OLAP Server using the vendor's web-based Jedox Integrator product may require IT support. Trained business users can later take on responsibility for the administration and further development of Jedox applications. These applications can be published to large groups of users through Jedox Web and Jedox Mobile. Both centralized top-down and decentralized bottom-up planning scenarios can be implemented with Jedox. Furthermore, Jedox provides prebuilt content for different topics and industries created itself or by partners (e.g., for financial planning and management, financial consolidation and close, sales, HR, predictive forecasting and workflow management). This content is built on best practices and is available in Jedox's own marketplace, which is integrated in the product.

Besides CPM functionality, Jedox offers good ad hoc reporting and OLAP analysis capabilities for business users. Reporting generally takes place in Excel using Excel's own functionality, or in Jedox Web, which offers additional options for dynamic reporting and report distribution. Users can create reports, analyses and dashboards on the web from a spreadsheet interface closely resembling the functionality, look and feel of Excel. Both clients offer standard Excel charts for visualizing information as well as IBCS-compliant charts. Since Jedox is an open CPM platform, it also integrates with existing BI and analytics infrastructures and ecosystems. BI and analytics front ends such as Microsoft Power BI, Tableau, Qlik Sense and QlikView can connect to Jedox, leveraging prebuilt connectors, or can be extended with the planning, budgeting and forecasting capabilities of Jedox.

Artificial intelligence (AI) and predictive analytics are strategic initiatives for Jedox. With its recent releases, the vendor has introduced further automated AI features for data preparation, time series and driver-based predictions and scenarios (Alsissted[™] Planning). Alsissted[™] Planning is a web service that is integrated in Jedox to support planners with tasks such as predictive forecasting and pattern recognition (e.g., for clustering, classification). Jedox's strategy is to create wizards and predefined models around the aforementioned technology stack to support business users with AI-enabled and ML features for increased agility and augmented planning and forecasting.



Strengths

- Flexible and user-friendly CPM and analytics platform for planning, budgeting and forecasting, reporting, analysis and financial consolidation designed for business users, available in the cloud (public and private) and on-premises.
- Uses native Excel interface and spreadsheet-like web client as user interfaces with good integration between Excel, web clients and mobile access to Jedox content.
- Development environment for creating custom planning and analytics models, primarily via Excel formulas, with supplementary marketplace for predefined but flexibly adaptable solutions.
- Web-based modeling of Jedox's in-memory OLAP database and data integration processes.
- BARC's 'The Planning Survey' revealed a high level of customer satisfaction with the business value Jedox provides as well as its data integration, planning and reporting/analysis functionality, flexibility and ease of use.

Challenges

- Jedox's flexibility as a development environment for CPM and analytics can lead to complex handling when implementing/building intricate applications.
- Flexibly applicable functional building blocks can be combined to create workflows in Jedox. Custom workflows can either be built using the freely available wizard-based building blocks in Jedox's marketplace or as a consulting service and part of the implementation project. Besides, many Jedox marketplace models already include predefined "end-to-end" workflow processes (leveraging predefined building blocks such as approval processes and status monitoring).
- Limited functionality for formatted print-oriented reporting within the Excel client and web client.
- Targets departmental or small and midsize scenarios. However, implementation projects have been growing in terms of numbers of users and data volumes in recent years. Enterprise customers should evaluate similar references.



LucaNet

Berlin, Germany

www.lucanet.com

Founded in 1999, LucaNet is a German vendor with a focus on financial performance management (FPM). The company is headquartered in Berlin with additional offices in Germany, Europe, Asia and the United States. LucaNet has over 3,000 customers worldwide.

LucaNet's software portfolio comprises solutions for financial consolidation and close, financial planning and budgeting, financial reporting and additional financial management topics, which can be used in any combination. All products are targeted at business users and are based on a proprietary multidimensional, in-memory database (LucaNet.Financial OLAP Server). The database provides a predefined data model with intertwined business rules for establishing an integrated financial planning model and creating consolidated financial statements. Using the same logic, it is possible to compare planned versus actual data dynamically and also at group level. LucaNet.Importer provides a variety of predefined connectors to common ERP and financial accounting systems. It is also possible to collect and validate data via a web interface, including an intercompany reconciliation.

LucaNet software is based on Java and offers both cloud (leveraging Amazon Web Services) and onpremises options. The cloud services are ISO 27001 certified.

In addition to LucaNet's core capabilities, an integrated development environment provides functionality to design individual forms, calculation rules and applications. Using this development environment, LucaNet provides apps for financial solutions (e.g., IFRS 16) as well as several operational planning scenarios that can be used to feed the vendor's inherent financial planning model. However, operational planning is not the focus of the solution. Apps can be adapted to customer-specific needs and requirements. For predictive planning and forecasting (e.g., within financial planning), a dedicated app is available, which delivers data-based forecasts based on actual figures and is a simple means to validate manual plans.

For reporting and analysis, LucaNet offers an Excel add-in as a front end, but offerings from other thirdparty vendors such as Microsoft Power BI, Qlik and Tableau may also be used. Dashboards based on Microsoft Power BI can be implemented by LucaNet consultants. LucaNet's open architecture allows these front ends to access the LucaNet.Financial OLAP Server and/or LucaNet Financial Warehouse including the hierarchies, structures and values.

For requirements in disclosure management and ESEF reporting (European Single Electronic Format), LucaNet has a reseller agreement with AMANA Consulting. Under this agreement, LucaNet distributes and implements the AMANA products SmartNotes and XBRL-Tagger independently.

- LucaNet is a business-user-oriented and certified (IDW PS 880) FPM platform for integrated financial management of individual subsidiaries or at group level based on a proprietary multidimensional database.
- Integrated financial management capabilities with extensive predefined business rules. The
 product is essentially a FPM tool (particularly consolidation) with complementary and tightly
 integrated planning functionality. Its planning functionality is geared towards LucaNet's consolidation logic.
- Supplementing prebuilt but adaptable apps for financial solutions (e.g., IFRS 16) and industry solutions.
- In BARC's 'The Planning Survey', LucaNet achieved excellent customer feedback for performance satisfaction, project length and predefined data connectivity. The vendor offers a strong



collection of 200+ (partially certified) connectors to operational systems with semantic support including drill-down functionality (e.g., SAP ERP, SAP S/4HANA, Microsoft, Diamant, proAL-PHA, DATEV, Sage, etc.).

Challenges

- Creation of complex individual apps with LucaNet's integrated development environment is more technical and may require consulting support from implementation partners.
- Limited functionality for individual reporting and analysis. However, proprietary OLAP cubes can be accessed by third-party analytics front ends using XMLA or can be replicated in a standard database management system.
- According to customer feedback in BARC's 'The Planning Survey', LucaNet is often used in departmental or rather small-scale scenarios. Enterprise customers with larger scenarios should evaluate similar references.



OneStream Software

Rochester, MI, USA

www.onestreamsoftware.com

OneStream Software is an independent US-based CPM software company backed by the private equity investor KKR. The vendor was founded by the people who also created Oracle Hyperion Financial Management and UpStream Software, now known as Oracle Hyperion Financial Data Quality Management (FDM). Currently, OneStream has ten offices in the US, Europe and APAC regions with more than 700 employees globally.

OneStream was first released in 2011 with the intention of creating a single platform which allowed for a unified approach to support all the various CPM processes and information streams in organizations. The platform integrates financial consolidation and close, planning, budgeting and forecasting, reporting, analysis and financial data quality management in one single application. In addition to the platform's standard functionality, the OneStream MarketPlace provides more than 50 productivity and business solutions that allow customers to extend the platform with additional capabilities, such as predictive analytics, account reconciliations, transaction matching and specialty planning solutions. All OneStream-developed MarketPlace solutions are fully supported and available free of charge to active customers. OneStream is available for deployment in the Microsoft Azure cloud.

OneStream targets mostly finance and business users in mid-sized and large global organizations across all industries. The vendor employs a direct sales model alongside a comprehensive partner network to support customers with implementation services. According to the vendor, more than 650 customers currently use OneStream.

OneStream is a financial consolidation and planning platform with built-in financial data quality functionality that focuses on supporting the full range of financial performance management. The product provides a proprietary in-memory financial analytic engine with built-in financial intelligence (e.g., supporting complex financial consolidations) that uses ROLAP storage in Microsoft SQL Server. Company-wide consolidated financial results statements and plans at subsidiary or group level can be created using OneStream. In addition, OneStream invented Extensible Dimensionality[®], which provides the ability to extend the account and other dimension structures to support both corporate and line-of-business financial and operational planning and reporting in one single solution. Moreover, OneStream provides fully supported operational planning solutions in its MarketPlace that feed into the financial model including workforce, capex, cash and sales planning. For predictive planning and forecasting, OneStream's Predictive Analytics 123 solution offers built-in predictive models and forecast methods that can be leveraged within financial and operational planning and forecasting scenarios.

In addition to its financial consolidation and planning capabilities, OneStream also integrates functionality for BI and analytics. For individual, flexible (ad hoc) reporting and analysis, the product includes a spreadsheet interface or Excel add-in. Interactive dashboards can bring key financial and operational metrics together by combining tables, charts, graphs and other visualizations. Furthermore, OneStream offers Analytic Blend, including a new relational column store engine that blends detailed operational data with financial data. Financial analytics, detailed operational analysis or a "blended" view of both can be presented within the same dashboard.

- Integrated CPM platform for financial consolidation and close, planning, budgeting and forecasting, reporting and analytics with built-in financial intelligence and financial data quality capabilities, available in the Microsoft Azure cloud.
- Integrated BI and analytics functionality for (print-oriented) production reporting, financial reporting (disclosure management) with self-service dashboards and visualizations, and ad hoc analysis via Microsoft Excel add-in.

- MarketPlace with more than 50 predefined business and productivity solutions. OneStream has a development team and roadmap specifically dedicated to the MarketPlace. All OneStreamdeveloped MarketPlace solutions are fully supported and available free of charge to active customers.
- Excellent customer feedback for many important KPIs in BARC's 'The Planning Survey' including project success, price-to-value, vendor support, product satisfaction, ease of use and performance satisfaction. Many companies benefit from using the product and recommend using it to other organizations.

Challenges

BARCSCORE

- OneStream is a rich internet application initially developed using Microsoft Silverlight technologies (now discontinued by Microsoft). OneStream's strategy is to leverage its own OneStream App for Windows to eliminate browser compatibility issues. The native Windows application is the recommended client solution, which provides access to all functionality.
- According to user and use case demographics in BARC's 'The Planning Survey', based on customer requirements, OneStream implementations are often large and complex, which can lead to longer implementations than average to complete. Implementation times will vary based on customer use cases and unique requirements.
- Lacks the market presence and global visibility of its main competitors Oracle, IBM and SAP today. However, OneStream is a fast growing vendor globally and is constantly improving its market visibility. When organizations do decide to evaluate OneStream, the vendor has a high competitive win rate against its rivals.



Oracle

Redwood Shores, CA, USA

www.oracle.com

Oracle is a global provider of software and hardware with headquarters in Austin, Texas, USA. The company employs more than 135,000 people and serves 430,000 customers in 175 countries.

Oracle has been pursuing a "cloud first" strategy since 2014. Today the company has a major strategic focus on enhancing its cloud-based portfolio for enterprise cloud computing, offering software as a service, platform as a service, infrastructure as a service and data as a service capabilities.

Oracle's portfolio includes a comprehensive stack of cloud applications, platform services and engineered systems. The vendor's cloud enterprise performance management (EPM) and analytics portfolio contains various offerings, which are packaged as Oracle Cloud EPM and Oracle Analytics Cloud. However, the company's widely used on-premises solutions (e.g., the well-known Oracle Hyperion EPM portfolio) continue to be developed and fully supported. A variety of other cloud and on-premises offerings and applications complete Oracle's broad product portfolio.

Oracle's comprehensive EPM portfolio includes various products and applications covering all relevant EPM processes (planning and budgeting, profitability and cost management, financial consolidation and close, account reconciliation, tax reporting, narrative reporting and enterprise data management). The vendor's entire EPM portfolio is available in the cloud. All Oracle Cloud EPM solutions are based on a consistent technical architecture and can be deployed in a modular fashion according to customer needs and priority. For customers who prefer to manage EPM applications on-premises, Oracle's Hyperion EPM portfolio is still available (e.g., Oracle Hyperion Planning for planning and budgeting and Oracle Hyperion Financial Management for financial consolidation and close).

Oracle's flagship product for analytics, Oracle Analytics Cloud incorporates business-user-oriented capabilities for data preparation, data visualization, enterprise BI and scenario management. It offers modules for developing and deploying dashboards, formatted reporting, ad hoc reporting and self-service discovery/analysis. Oracle Analytics Server, the on-premises version of Oracle Analytics Cloud, brings all the capabilities of the cloud platform to organizations requiring on-premises deployment options.

Complementing the portfolio, machine learning (ML) algorithms are embedded out of the box with Oracle Analytics Cloud. R and Python scripts can be embedded in Oracle Analytics Cloud for custom advanced analytic capabilities. Additionally, ML algorithms embedded in the Oracle database can also be used for ML applications. In 2018, Oracle acquired the ML platform datascience.com, relaunched in CY1Q20 as OCI Data Science, which can be leveraged for ML-related use cases. On the EPM side, Oracle has been investing significantly in embedded AI/ML and automation capabilities through two initiatives: Intelligent Performance Management (IPM) and Intelligent Process Automation (IPA).

- Comprehensive portfolio for EPM and analytics, available in the cloud and on-premises.
- Oracle's Cloud EPM portfolio includes various products and configurable applications covering all relevant EPM processes. All products are based on a consistent technical architecture and can be deployed in a modular fashion.
- Oracle Cloud EPM Planning offers a good range of capabilities for enterprise-wide planning and budgeting processes, forecasting and simulation. Broad functionality is available for web-based, integrated corporate planning – including operational, financial, scenario modeling and strategic planning – in top-down and bottom-up planning scenarios. Prebuilt modules and frameworks expand the reach of Oracle's planning solution beyond finance into sales operations (Sales Planning), human resources (Strategic Workforce Planning), IT (IT Financial Management) and supply chain (Integrated Business Planning & Execution).

• Cloud and web-based product portfolio for BI and analytics including formatted and ad hoc reporting, analysis, visualization, data preparation and dashboarding in one suite.

Challenges

BARCSCORE

- The integration between product lines such as Oracle Cloud EPM and Oracle Analytics Cloud is at data level leveraging data models and structures but not at report/visualization level. In contrast to most other vendors, Oracle's strategy sees EPM and analytics as separate product lines.
- Oracle's on-premises planning product, Hyperion Planning, is not well suited to a self-service approach in business departments. Due to its comprehensive functionality and setting options, the back end requires tech-savvy power users for administration tasks and to set up individual planning applications. In contrast, back end complexity is much reduced with Oracle Cloud EPM as the vendor takes care of the technical operation of the system. Furthermore, packaged application content based on best practices and wizard-based configuration enables faster deployment in the cloud.
- Oracle's cloud-first strategy for its EPM and analytics portfolios leads to transient functional disparity between cloud and on-premises offerings.
- The pricing of Oracle's EPM and analytics products is transparent but comparatively expensive. The cloud versions offer alternatives for cost shifting to future periods and faster time to value. Also, Oracle's suite-based Cloud EPM pricing offers cost advantages for customers implementing across multiple application areas (such as planning, financial close and account reconciliations).



Prophix

Mississauga, Ontario, Canada

www.prophix.com

Founded in Canada in 1987, Prophix began as a software distributor implementing financial applications. In the year 2000, Prophix released its own CPM software, also called Prophix, recognizing the market's need for innovative planning and reporting systems. Today, the vendor has more than 280 employees worldwide and over 1,600 active customers in more than 100 countries, mainly in North America, covering all company sizes and industries. In January 2021, Prophix announced a significant investment from Hg, a leading global software investor, to accelerate and scale the vendor's growth and fund further development of its product capabilities.

Prophix is a unified CPM solution that delivers insights into and automates finance, operations and business performance processes with a focus on business user experience and ease of use to streamline model and process management. The product is focused on planning, budgeting and forecasting, reporting, analysis and financial consolidation and close. Data and metadata in Prophix is stored in Microsoft SQL Server as well as in Analysis Services, the database's multidimensional component.

The vendor has a strong focus on business departments (e.g., finance) in midsize companies across all industries with typically 50-100 users per implementation. However, there are some much larger implementations as well. Prophix is available in the cloud leveraging Amazon Web Services (AWS).

The software is a flexible development environment which does not confine itself to any one single planning topic (financials, sales, HR etc.). The product can be used to create individual planning applications with capabilities for top-down and bottom-up planning including workflow functions to control planning processes. It contains little predefined business content (e.g., for specific industry verticals). However, partners do offer prebuilt content for certain topics and industries.

Besides planning, Prophix also provides capabilities for BI and analytics. Standard reporting in a formatted and (if required) print-oriented way is supported, as are ad hoc queries based on OLAP methodologies (drill functionality, slice and dice, pivoting, etc.). For visualizing data (e.g., in management cockpits or dashboards), standard business graphics as well as more advanced chart types are available.

Planning templates, like reports, are created in a user-friendly, Excel-like environment in Prophix. An HTML5 web client and Excel add-ins are available as front ends to enter plan data or to work with reports, analyses and dashboards. Reports, plans, budgets and forecasts can also be pushed to PDF through a scheduled process or on demand. Prophix offers the ability to embed the software within PowerPoint allowing analysis of live data in presentations. With recent product enhancements such as a virtual financial assistant, Prophix continues to simplify and automate the use of its solution for business users by leveraging artificial intelligence, machine learning and natural language processing techniques.

- Integrated, flexible and business-user-oriented CPM solution with a focus on mid-sized companies based on Microsoft technologies and available in the Amazon cloud (AWS).
- Comprehensive planning, budgeting and forecasting functions for top-down and bottom-up planning with strong workflow capabilities for controlling planning processes. Prophix can be used to create individual planning applications on different aggregation levels (strategic and operational planning) for an integrated enterprise planning approach (including financial planning).

- Supplementary integrated functions for standard reporting (also formatted and print-oriented, if required), ad hoc query, OLAP analyses (drill operations, slice and dice, pivoting, etc.), dash-boarding and financial consolidation and close.
- BARC's 'The Planning Survey' reveals a high level of satisfaction with Prophix and its product, particularly with the business benefits it provides, its planning and reporting/analysis capabilities as well as the vendor's support services. Overall, Prophix is highly recommended by customers.

Challenges

BARCSCORE

- Sales of Prophix's on-premises version stopped at the end of 2020 (support is continued until 2023). For new customers, the product is available in the cloud only.
- 74 percent of the Prophix users who responded to BARC's 'The Planning Survey 20' were planning users – well above the survey average of 65 percent – reflecting the fact that Prophix is essentially an integrated planning and CPM tool rather than a BI and analytics tool.
- Prophix is a development environment for CPM and, compared to its competition, only little predefined business content is currently available from the vendor itself. However, Prophix has developed a prebuilt model for construction WIP reporting and has plans to build more in 2021. Moreover, partners do offer prebuilt content for specific topics and industries.
- Canada-based Prophix is predominantly used in North America. Globally speaking, the product is seldom considered for purchase in software evaluations and is typically used in departmental or small and medium-scale scenarios. However, implementation projects have been growing in terms of numbers of users and data volumes in recent years. Enterprise customers and companies with a planned global roll-out should evaluate similar references.



SAP

Walldorf, Germany

www.sap.com

SAP was founded in 1972 as a business applications company. Today, the vendor has a turnover of €27.34 billion, employs 102,430 people, and is one of the largest business software vendors in the world.

SAP's analytics portfolio encompasses cloud and on-premises solutions for BI, analytics and enterprise planning. From a strategy perspective, SAP is investing heavily in innovation in the cloud while still supporting and developing its on-premises solutions. SAP's analytics and EPM solutions are spread across different product lines. For planning and budgeting, SAP Analytics Cloud (SAC) and the on-premises solution SAP Business Planning and Consolidation (BPC) are the core offerings. Both are supplemented by SAP S/4HANA Finance for Group Reporting for financial consolidation and close. Together with SAP BusinessObjects BI (on-premises), SAP Analytics Cloud also plays a central role in the company's BI and analytics portfolio. Advanced analytics functionality is also available in SAP Analytics Cloud.

SAP Analytics Cloud, SAP's strategic cloud offering and web-based analytics platform, brings together capabilities such as BI and data visualization, planning and augmented analytics for different user roles into one integrated product and user experience. With a large and growing development team, SAP Analytics Cloud is becoming richer in features such as application design, planning and predictive functionality as well as prebuilt business content (e.g., solutions for finance, sales and marketing, HR and various industries). The product offers functionality for all individual planning activities including strategic, operational, functional and financial planning and integrates with all major SAP enterprise applications (e.g., SAP S/4HANA, SAP HANA Cloud Services and SAP DataWarehouse Cloud). In addition to using it with its own data models, SAP Analytics Cloud can also be used as a front end for other SAP data sources in hybrid cloud scenarios (e.g., with SAP HANA, SAP BW/4HANA, etc.) without moving, caching or persisting the data into the cloud.

SAP BPC is SAP's recommended product for those requiring an integrated on-premises planning and financial consolidation solution. As an additional front-end option, SAP BPC customers can combine SAP Analytics Cloud with the product's planning engine. SAP Analytics Cloud can access SAP BPC's planning model (data and structures) using a 'BPC Live Connection' without replicating data, thus providing write-back options for planning data directly into SAP BPC's planning model in BW through write-back enabled queries.

For financial consolidation and close, SAP S/4HANA Finance for Group Reporting is embedded in SAP S/4HANA and available in the cloud as well as on-premises. For customers requiring a standalone onpremises deployment within BW/4HANA, SAP BPC is the recommended solution. Furthermore, SAP offers additional solutions for reporting, disclosure and account reconciliation/substantiation (the latter together with SAP's Solution Extension partner BlackLine).

Complementing the portfolio, organizations can access and manage both on-premises and cloud content from SAP and third parties with SAP Analytics Hub, which, like SAP Digital Boardroom for monitoring business performance, is an application built on SAP Analytics Cloud.

- Integrated business-user-friendly functionality for analytics and planning with embedded workflows for augmented analytics such as predictive planning and application design in SAP Analytics Cloud. Comprehensive capabilities for implementing custom planning applications with supporting workflow and collaboration functionality.
- Highly scalable on-premises planning and financial consolidation capabilities for web and workflow-based scenarios in SAP BPC based on SAP BW/4HANA.

- On-premises capabilities for formatted and ad hoc reporting, analysis, dashboarding and custom application design, suitable for medium and large deployments in SAP BusinessObjects BI.
- Exclusive connectivity (e.g., live access and direct write-back) and prebuilt content available for SAP's own data sources and applications (e.g., SAP Analytics Cloud with SAP S/4HANA, SAP BPC with SAP BW/4HANA).
- Well established and expansive partner community with worldwide support and expertise.

Challenges

BARCSCORE

- Strong focus on cloud products such as SAP Analytics Cloud is leading to less innovation and fewer updates for the rest of the analytics and planning product portfolio (e.g., SAP BusinessObjects BI and SAP BPC).
- Besides using SAP Analytics Cloud with its own data models in the cloud, it can also be used as a front end for other SAP data sources ('live data connection'). However, for live access only, a limited set of functionality is available (e.g., not all 'smart' functions).
- SAP Analytics Cloud is essentially a planning and analytics product with comprehensive visualizations. Today, there is limited support for enterprise reporting scenarios as, for example, extensive formatting options are missing. However, there have been a number of formatted reporting enhancements in the areas of pagination, table features and precise formatting/positioning in recent releases.
- Customer feedback in BARC's 'The Planning Survey' and 'The BI & Analytics Survey' as well as BARC's experience from customer projects confirms that SAP Analytics Cloud is still young compared to market-leading products (e.g., lacking detailed features) but it is evolving rapidly.



Unit4

Utrecht, The Netherlands

www.unit4.com

Unit4 is a global provider of cloud-based enterprise software for ERP, HCM and FP&A. To strengthen its offerings for CPM and analytics, Unit4 acquired the German vendor Prevero in 2016. Prevero originally delivered CPM software to support planning, budgeting, forecasting, analytics and reporting processes and has now been fully integrated into Unit4's ERP application ecosystem to provide Financial Planning & Analysis (FP&A) solutions. While Unit4 FP&A historically attracted a strong customer base in the DACH and EMEA region, its appeal has subsequently broadened to mid-market and enterprise-level customers worldwide, particularly in North America.

Unit4 FP&A solutions focus on people-centric industries, namely professional services, the public sector, not-for-profit organizations and higher education, but they also have a strong customer base in the utilities, manufacturing and retail industries. These sectors are supported with prebuilt business applications for financial planning, sales & operations planning, people planning & analytics, reporting & analytics, financial consolidation as well as IFRS 16. Unit4 FP&A solutions are available as both standalone applications and integrated into Unit4's People Experience Suite. They deliver CPM technology with native integration to Unit4's enterprise solutions.

Built on a highly flexible platform, Unit4 FP&A applications are adaptable to various CPM and analytics use cases. The solutions give business users the platform and tools they need to configure their planning, analytics and reporting applications to meet individual requirements, without having to have a technical background. For data storage and navigation, Unit4 FP&A uses a ROLAP approach and offers typical OLAP navigation capabilities in its clients.

For planning, budgeting and forecasting, Unit4 FP&A provides comprehensive capabilities to support top-down, bottom-up and mixed planning processes. The product's flexible development environment allows customers to address various planning topics on one common platform, with different aggregation levels (e.g., strategic as well as operational planning) for an integrated corporate planning approach (including financial planning). Planners can enter budget data in the rich client, HTML5 web client or Excel add-in. Besides its traditional planning capabilities, the platform uses artificial intelligence to help build forecasts and detect deviations and anomalies in data entries. In addition to Unit4 FP&A's planning functionality, it also offers complementary analytics functionality (e.g., reporting and report creation with a tabular grid that closely resembles Excel in the full client).

For consolidation purposes, Unit4 FP&A offers a prebuilt application that includes legal consolidation covering several consolidation standards as well as reporting capabilities and predefined disclosure statements.

- Integrated and feature-rich CPM and analytics platform for planning, reporting, analysis, dashboarding and financial consolidation available on-premises and in the Microsoft Azure cloud.
- Flexible, coding-free development environment aimed at business power users for building tailored CPM and analytics applications, created in an Excel-like tabular grid in the rich client.
- Comprehensive planning and forecasting functionality for all kinds of planning approaches (topdown, bottom-up or combinations of both), planning topics and aggregation levels (e.g., strategic as well as operational planning including financial planning).
- Predefined business applications and content with dedicated support and release management (topical and industry-focused applications) allow for quick project implementation.



Challenges

- Predominantly a business power user-focused product, and not a typical ad hoc tool. Comparatively limited functionality for tool-based ad hoc reporting for business users. Currently only available in Unit4 FP&A rich client (with restricted capabilities in the web client).
- Currently, the functionality of the HTML5 web client is limited compared to the rich client (e.g., no administration, no modeling).
- Limited functionality for advanced analysis and predictive analytics. Besides incorporated Al functionality, there is no support for open libraries such as R or Python to leverage existing advanced analysis models created by data scientists.
- According to BARC's 'The Planning Survey', performance is an issue for some customers. In environments with large amounts of data and concurrent users, organizations should evaluate Unit4 FP&A's performance.



Wolters Kluwer | CCH Tagetik

Alphen aan den Rijn, the Netherlands

www.tagetik.com

Wolters Kluwer offers enterprise-scale financial performance management (FPM) software solutions for the office of the CFO through its CCH® Tagetik solutions. Wolters Kluwer (WKL) is a global leader in professional information, software solutions and services for the following sectors: healthcare; finance, tax and accounting; governance, risk and compliance; and legal and regulatory. Wolters Kluwer helps customers make decisions by providing expert solutions that combine domain knowledge with specialized technologies and services. Wolters Kluwer reported 2019 annual revenues of €4.6 billion.

The CCH Tagetik expert solution provides a unified web-based platform for financial corporate management (financial consolidation and close; budgeting, planning and forecasting; profitability analysis; cash flow management; financial reporting and analytics), compliance regulatory reporting and disclosure management. Used by organizations of all sizes, CCH Tagetik is particularly appealing to mid-sized and large companies (or groups of affiliated companies) with many users involved in corporate planning and/or financial consolidation processes. The comprehensive platform also extends into areas such as IFRS 16/17, ASC 842, solvency II, account reconciliation and iXBRL. In addition, the CCH Tagetik application marketplace includes predefined starter kits, pre-packages and tech solutions developed by partners as well as CCH Tagetik itself. These include the out-of-box Smart NOW cloud planning apps for capital expenses planning, risk adjusted planning and workforce planning.

From a planning perspective, CCH Tagetik is focused on integrated corporate planning and budgeting, with top-down, bottom-up and mixed approaches all supported. CCH Tagetik contains a predefined model for integrated financial planning (balance sheet, P&L, cash flow) that can be used by individual subsidiaries or at group level. Consolidation of plans is possible thanks to CCH Tagetik's integrated functionality for financial consolidation and close. Comprehensive workflow and governance functionality (especially for bottom-up approaches) is available to control planning and consolidation processes involving lots of users. The CCH Tagetik Finance Transformation Platform, powered by the Analytic Information Hub, was built with an open architecture based on a relational data model that supports implementations in Microsoft SQL Server, Oracle, PostgreSQL and SAP HANA.

Additionally, the Analytic Information Hub connects granular financial and operational data with more flexible and scalable possibilities in the context of open data modeling, FPM (e.g., regulatory reporting), operational planning and analytics. Customers leverage the Analytic Information Hub today in many different ways (e.g., for driver-based planning, detailed profitability analysis and integrated business planning and reporting). From a technical perspective, the Analytic Information Hub is – like CCH Tagetik's financial core – based on a relational data model (e.g., in Microsoft SQL Server or SAP HANA), which can be administered in business departments using a single user interface and modeling tools. CCH Tagetik also offers out-of-box or customized, embedded predictive models and trainable machine learning capabilities based on Python that can be leveraged to predict future outcomes and identify key variables.

In terms of analytics and reporting, CCH Tagetik pursues a two-fold strategy. The product's integrated functionality is geared to end-user self-service with on-screen display of reports and dashboards. Furthermore, CCH Tagetik's new web-based tool SmartInsight, which is embedded in the Finance Transformation Platform, enables dynamic self-service ad hoc reporting and analytics. These capabilities can be supplemented by third-party analytics products (OEM) such as Microsoft, SAP and Qlik using CCH Tagetik as the central data source to allow customers to use their BI and analytics tool of choice.



Strengths

- Integrated web-based platform for financial corporate management (financial consolidation and close; budgeting, planning and forecasting; profitability analysis; cash flow management; financial reporting and analytics), compliance regulatory reporting and disclosure management that can be used by individual subsidiaries or at group level.
- Comprehensive, workflow-based planning and forecasting capabilities supplemented by additional CPM functionality (financial consolidation, reporting and analytics) targeted at mid-sized and large companies. The offering is expanded by the Analytic Information Hub, making the processing of mass financial and operational data available at a granular level.
- Comprehensive predefined set of business rules for financial corporate management (financial planning and financial consolidation) and selected operational plans.
- Option to leverage SAP HANA as a platform and use built-in HANA connectivity for data access (e.g., via table ACDOCA).

Challenges

- Data in individual operational plans in Analytic Information Hub has to be mapped and transferred into CCH Tagetik's financial model in the Finance Transformation Platform (condensation for data aggregation and detailing for drill down / drill through operations). CCH Tagetik allows integrated planning with detailed operational planning in the same solution as summary level planning.
- For BI and analytics, CCH Tagetik itself offers on-screen-based reporting and dashboarding, ad hoc reporting and analysis in SmartInsight, Microsoft Word add-in-based disclosure management and a Microsoft PowerPoint add-in. This is supplemented by third-party analytics products (OEM) such as SAP, Microsoft and Qlik using CCH Tagetik as the central data source to allow customers to use their BI tool of choice, taking advantage of their open architecture and APIs.
- CCH Tagetik's architecture has more extensive hardware requirements than other tools to ensure performance. In complex environments with large amounts of data and concurrent users, organizations should evaluate the most appropriate configuration to meet their performance needs. Amongst other choices, CCH Tagetik is certified to run natively on SAP's in-memory database HANA, providing a powerful option for complex implementations.



Workday

Pleasanton, CA, USA

www.adaptiveplanning.com

Workday is a cloud-based enterprise software and ERP vendor with a particular focus on human capital management, financial management and enterprise planning. The company has a turnover of \$3.63 billion and employs 13,000 people worldwide. In 2018, Workday acquired Adaptive Insights, a planning and CPM software vendor headquartered in Palo Alto, California, to extend its performance management offerings. Workday Adaptive Planning is used by more than 5,400 customers of various sizes from a wide range of industries in over 50 countries worldwide.

Workday Adaptive Planning is a business-user-oriented CPM platform with functionality for various performance management processes. As a flexible and scalable solution, it supports planning, budgeting and forecasting processes including modeling, scenario planning, monitoring, reporting and analysis. In addition, financial consolidation and close are also supported. The creation of models is business-userfriendly and mainly done by drag-and-drop or point-and-click so does not require technical coding. The flexible and scalable planning platform enables continuous, active planning across the organization – from enterprise-wide financial planning and analysis to detailed planning for specific functions such as sales, marketing and operations. Workday Adaptive Planning offers built-in financial intelligence with a native understanding of account types such as assets, liabilities, revenues and expenses.

Workday Adaptive Planning can be used together with the Workday suite of applications or with non-Workday solutions. Workday's marketing and sales strategy focuses on positioning it as a standalone product as well as offering it as a part of the suite to Workday HCM, Workday Financial Management and Workday Prism Analytics customers. In particular, positioning the product within its existing customer base is a strategic future direction for Workday. Customers who deploy Workday Adaptive Planning with Workday HCM and/or Workday Financial Management leverage unified security and user experience, as well as native data management with the ability to drill back to data and master data in the ERP system or publish plans back to Workday core transactional systems.

Workday Adaptive Planning is a purely cloud-based CPM platform that can leverage Amazon Web Services (AWS) or Microsoft Azure as its hosting provider. The product is used via a fully web-based application (HTML5), which is compatible with popular browsers and can also be run on browsers on mobile devices. Supplementary Microsoft Office add-ins are also available. Workday Adaptive Planning is based on a patent-pending multidimensional in-memory engine (Elastic Hypercube Technology). All calculations and aggregations are performed in-memory. Workday Adaptive Planning's Elastic Hypercube Technology includes a machine learning (ML) module, which provides advanced metalearning, optimization and simulation algorithms. The ML module surfaces insights to non-technical users that are incorporated in the planning process. Generally available capabilities include anomaly detection and outlier reporting and limited availability (i.e., beta) capabilities include demand forecasting and sales territory recommendation. Data integration capabilities are available within Workday Adaptive Planning. Alternatively, third-party solutions such as Dell Boomi and Informatica can be used.

- Cloud-based, business-user-oriented CPM solution with integrated functionality for planning, reporting, dashboarding, analysis and financial consolidation.
- Flexibility for a wide variety of planning approaches (centralized top-down, decentralized bottom-up) and planning topics (including operational planning and financial planning) aimed at companies of all sizes and industries.
- Built-in financial intelligence with a native understanding of account types such as assets, liabilities, revenues and expenses. Integrated financial consolidation capabilities are also available.

- The acquisition by Workday enables access to larger organizations and greater international reach (Workday has locations in all important geographies worldwide).
- According to feedback in BARC's 'The Planning Survey', customers are very satisfied with the business value Workday Adaptive Planning creates for companies, as well as its planning and forecasting functionality. The product comes highly recommended by customers.

Challenges

BARCSCORE

- Cloud-only Workday Adaptive Planning is purely cloud-based and not available on-premises. Web access is essential to use the product (except for offline planning using Excel templates).
- Focused on on-screen reporting and dashboarding. No automated report distribution (scheduling). However, a link to any report or dashboard can be sent manually by email. Users can also schedule the sending of a link to a dashboard snapshot for recurring delivery.
- Compared to competition, Workday Adaptive Planning has limited capabilities for advanced and predictive analytics. However, with recent product releases, native functionality for ML-driven planning (e.g., anomaly detection) and time series forecasts has been enhanced with more to come in future versions.
- Most of Workday Adaptive Planning's business is in the United States. International customer count and revenues are at just 20-25 percent of the total. Prospects outside North America should evaluate the vendor's and partners' local consulting and support capabilities.



Other Vendors

There are many other established software vendors that provide mature and very useful technology, which may be ideal for organizations looking for a FPM solution. However, due to the inclusion criteria applied in this report, those vendors are not evaluated in detail. To complete the market overview, here is a selection of those providers (this does not claim to be a complete list).

Centage

Natick, MA USA

www.centage.com

Cloud-native planning and analytics platform with capabilities for budgeting, forecasting, reporting and analysis focused on small and midsize businesses.

CoPlanner

Graz, Austria

www.coplanner.com

Flexible CPM development environment for creating individual planning applications based on Microsoft SQL Server with integrated functionality for reporting, analysis and financial consolidation.

Corporate Planning

Hamburg, Germany

www.corporate-planning.com

Integrated, business-user-oriented suite for operational management, integrated financial controlling, financial consolidation and risk management. Available on-premises and in the Microsoft Azure cloud.

evidanza

Salching, Germany

www.evidanza.de

Product portfolio that includes tools for BI and analytics, planning and middleware solutions. The core product – evidanza – is a flexible platform with capabilities for building individual planning and analytics applications.

IDL, an insightsoftware company

Schmitten, Germany and Raleigh, NC, USA

www.idl.eu

Comprehensive, integrated FPM platform and portfolio for financial consolidation and close; planning; budgeting and forecasting; management and regulatory reporting; and analysis that can run on-premises, as cloud services (Microsoft Azure) or in hybrid scenarios.

macs Software

Zimmern, Germany

www.macscontrolling.com

Modular software product family for accounting and controlling with integrated planning functionality. Flexible combination of different software modules is possible.



Kepion

Seattle, WA, USA

www.kepion.com

Integrated planning and analytics platform based on Microsoft technologies that supports both financial and operational planning processes, providing dashboards as well as reporting and analytics.

Planful

Redwood City, CA, USA

www.planful.com

Cloud-based platform that supports planning and budgeting; dashboarding; analysis; financial reporting and collaboration; and financial close management.

Serviceware

Bad Camberg, Germany

www.serviceware-se.com

Serviceware Performance PM provides an integrated platform for CPM, analytics, project portfolio management and strategy implementation with an Excel-like user interface and web functionality. Suitable for business users.

Solver

Los Angeles, CA, USA

www.solverglobal.com

CPM suite based on the Microsoft platform that supports planning, reporting, dashboards, analysis and data warehousing. It can be deployed either in the cloud or on-premises.

Syntellis (formerly Kaufman Hall Software)

Skokie, IL, USA

www.syntellis.com

Cloud-based solution that supports budgeting and forecasting; financial and capital planning; and reporting and analytics with a dedicated focus on the healthcare, financial and higher education sectors.

Thinking Networks

Aachen, Germany

www.thinking-networks.de

Flexible planning software for creating tailored applications focused on sophisticated planning requirements. A cloud-based product is also available for decentralized operational planning.

Valsight

Potsdam, Germany

www.valsight.com

Innovative platform for interactive, driver-based simulation and corporate management based on operational and strategic drivers. Scenario simulation of action alternatives and measures considering uncertainties and risk simulations (Monte-Carlo).



Vena Solutions

Toronto, Canada

www.venasolutions.com

Cloud-based solution that supports planning and budgeting; forecasting; reporting and analytics based on Microsoft Excel (desktop and Office 365) as its user interface.



Related Research Documents

The following BARC documents complement this BARC Score report:

BARC Access

http://barc-research.com/research/business-intelligence/

Access to BARC's complete research portfolio, including product reviews with detailed insights into more than 40 BI and analytics solutions, covering all the major players in the market.

BARC Scores

http://barc-research.com/barc-score/

BARC Score Integrated Planning & Analytics: This BARC Score focuses on the market for integrated planning and analytics (IP&A) products and portfolios.

BARC Score Enterprise BI & Analytics Platforms: This BARC Score provides a clear overview of the international BI and analytics products market based on a combination of detailed end-user feedback and thorough analysis of products and vendors.

BARC Score Analytics for Business Users: The lowdown on the global market for governed selfservice analytics platforms. We evaluate business user support for the entire analytical cycle: from data and its preparation to presentation and collaborative content editing.

BARC Software Surveys

https://bi-survey.com/

The Planning Survey: The Planning Survey offers an in-depth comparison of up-to-date planning solutions to decision-makers looking for new planning software. Based on feedback from more than 1,400 users, the latest edition evaluates over twenty leading planning products.

The BI & Analytics Survey: BARC's major annual report on the global BI and analytics software market. It is based on the world's largest survey of BI users, with a sample of 2,500 survey responses – that is why so many companies trust the results of The BI & Analytics Survey and base their software purchasing decisions upon it.

The Data Management Survey: The voice of the data management community: The Data Management Survey is BARC's annual report on the data management software market. This BARC survey examines data management products in terms of their functionality, application areas and usability.

Other BARC Research

Free to download at: http://barc-research.com/research/bi-trend-monitor/

BARC Data, BI & Analytics Trend Monitor: BARC's Data, BI & Analytics Trend Monitor study gives practitioners a platform to have their say on the trends currently shaping the BI, analytics and data management market, supplemented by additional commentary and analysis from BARC analysts.



BARC Score Consulting Services

BARC has many years of experience in helping organizations to choose the right BI, analytics and CPM software to meet their business requirements. Hire us to support your tool selection project and guide you through each step of the process.

What's included	BARC Score Inquiry	BARC Score Workshop	BARC Score Short list
	990 EUR	4,900 EUR	11,900 EUR
 BARC Score Paper Score methodology Score graphic Vendor and product summary with Vendor and product description 	√	✓	✓
 Strengths and challenges Analyst inquiry time (connect directly with BARC analysts) 	One hour	During the workshop	During the workshop
Explanation of the BARC Score concept		\checkmark	\checkmark
 Overviews of the software vendors rated in BARC Score as well as other interesting players 		\checkmark	\checkmark
Requirements discussion and weighting		During the workshop	Dedicated re- quirements analysis workshop
Verbal tool recommendation		\checkmark	\checkmark
 Presentation of short list (including filters, exclusion criteria and explanation per excluded vendor) 			\checkmark

Copyright © BARC GmbH 2021. All rights reserved.

Business Application Research Center – BARC GmbH



Germany BARC GmbH Berliner Platz 7 D-97080 Würzburg +49 931 880651-0 www.barc.de

Austria

BARC GmbH Hirschstettner Straße 19 / I / IS314 A-1200 Wien +43 660 6366870

Switzerland

BARC Schweiz GmbH Täfernstr. 22a CH-5405 Baden-Dättwil +41 76 3403516

Rest of the World

+44 1536 772-451 www.barc-research.com