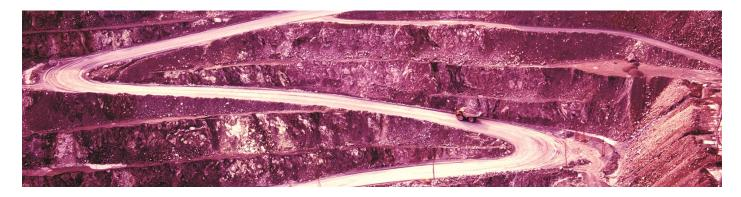
# NewGold ETF

## Minimum Disclosure Document - 28 February 2021





# Portfolio objectives

Absa CIB's NewGold Exchange Traded Fund (NewGold) is one of the simplest and cost-efficient methods for investors to invest directly in actual gold. NewGold continuously tracks the gold spot price and enables investors to invest in a listed instrument (structured as a debenture) in which each security is equivalent to approximately 1/100th ounces of gold and is fully backed by holdings of gold bullion with the NewGold Custodian, ICBC Standard Bank.

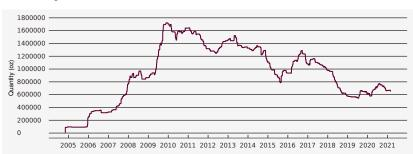
NewGold is the first product in South Africa through which institutional and retail investors can securely invest directly in gold bullion. NewGold ETF complies with Shariah

### Performance and statistics

### Portfolio net asset value chart



## Quantity in ounces chart



Source: Absa CIB.

### Returns table<sup>2</sup>

Period	ETF (%)
3 Months	-4.01
YTD	-5.98
1 Year (Ann.)	0.69
3 Years (Ann.)	17.28
5 Years (Ann.)	5.40
Full Period (Ann.)	14.65

## Risk statistics

Statistic	ETF (%)
Risk (Ann.)	20.44
Max. Drawdown	-28.58
Best Month	22.61
Worst Month	-15.36
Best Annual Return	68.89
Worst Annual Return	-17.82

## Portfolio details

Manager	NewGold Managers (Pty) Ltd
Issuer	NewGold Issuer Ltd
Primary Market Maker	Absa Capital Securities (Pty) Ltd
Exchange	JSE
Exchange Code	GLD
ISIN	ZAE000060067
Benchmark Index	Gold Spot
Listing Date	01 November 2004
Total Securities Issued	69 777 939
Local Securities Issued	64 003 160
Total Net Asset Value (ZAR)	17 030 292 124
Local Net Asset Value (ZAR)	15 620 875 699
NAV per share (ZAR)	244.06
Annual Management Fee <sup>3</sup>	0.30%
Quantity of Commodity Held (tons)	18.75
Quantity of Commodity	600 026

Held (oz)

- Notes
  1. Scrip Lending The portfolio does not engage in scrip lending at this stage.
- Annualised return is the weighted average compound growth rate over the period measured. Performance is calculated using the NAV of the Portfolio and represents only past performance. An individual's performance may differ to that of the portfolio as a result of initial fees, brokerage and actual investment date.
- 3. The Annual Management Fee is expressed as a percentage of the daily NAV per annum.

## Investor benefits

Direct Investment: Investors can obtain direct exposure in actual gold.

Liquidity: Absa Capital Securities (Pty) Ltd act as primary market maker and provide daily liquidity on the ETF.

Transparency: The Portfolio holdings, investment methodology, constituent details and net asset value information is available to investors daily.

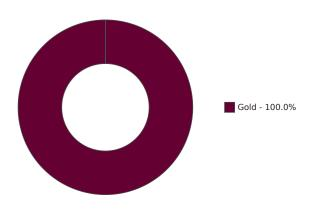
Lower cost: ETFs have a lower fee structure.

Investor protection: ETFs are fully backed by the underlying securities held by the Portfolio.

Traded like a share: ETFs are Unit Trust Portfolios which trade on the exchange like ordinary shares.

## Exposure

## Portfolio asset allocation



#### Contact us

Absa NewFunds Index & Structured Solutions Tel: 0861 345 223

Email: etpmanagers@absa.africa Website: aiss.absa.africa

Absa Stockbrokers & Portfolio Management Tel: 0860 050 403

Email: equities@absa.co.za

Website: www.absastockbrokers.co.za

Absa Online & AIMS Investment Plan Tel: 0860 000 005 Email: aimsenguiries@absa.co.za

## Glossary of terms

Annualised Return - The weighted average compound growth rate over the period being measured.

Annualised Risk - A measure of how much the investment return varies from its average over time.

Drawdown - A measure of the deterioration of the portfolio from its historical peak (highest level of the fund), measured since the relevant reference point.

Exchange Traded Funds (ETF) - A listed instrument listed on the exchange whereby the investor essentially owns a proportionate share of the underlying investments held by the Portfolio.

Liquidity - The ease of buying and selling a financial instrument for cash.

Market Maker - The market maker attempts to maintain a high degree of liquidity through continuously offering to buy and sell participatory interests at prices around the NAV, thereby ensuring tight buy and sell spreads.

Net Asset Value (NAV) - The NAV is the total assets of the portfolio less the liabilities.

Portfolio Risk - A measure of the risk inherent in a portfolio incorporating individual stock volatility as well as the covariance structure of stocks in the portfolio.

Scrip Lending - The lending of securities from one party (being the holder of the securities) to another party (the borrower). The borrower provides collateral for the securities borrowed.

Total Expense Ratio (TER) - This is the total costs associated with managing and operating an investment (excluding financial planning). These costs consists primarily of management fees and other operational expenses such as audit and custody fees. A higher TER does not necessarily imply a poor return, nor does a low TER imply a good return. The current TER cannot be regarded as an indication of future TERs.

Volatility - Measures the dispersion of price returns around the average over a specific period of time.

Egal disclaimer

This document/material/report/communication/commentary ("this commentary") has been prepared by the corporate and investment banking division of Absa Bank Limited a registered bank in the Republic of South Africa with company registration number: 1986/004794/06 and with its registered office at: Absa Towers East, and Floor, 170 Main Street, Absa Towers West, 15 Troye Street, Johannesburg 2001, Republic of South Africa ("Absa"). Absa is regulated by the South Africa Reserved Bank. Absa has issued this commentary for information purposes only and you must not regard this as a prospectus for any security or financial product or transaction. Absa does not expressly, factly or by implication represent, recommend or propose that the securities and/or financial or investment products or services ("the products") referred to in this commentary are appropriate and/or suitable for your particular investment objectives or financial situation or needs. This commentary is not, nor is it intended to be, advice as defined and/or contemplated in Financial advisory and Intended and/or contemplated in Financial and Advisory and Intended and/or sort the products and any contemplating or the products and any contemplating or the products and any contemplating or the products and diamage or losses that you may suffer from using or relying on the information contained herein even if indiend of the possibility of such damage or losses that you may suffer from using or relying on the information contained herein even if indiend the products and any risks and significant issues related to or associated with them. The products a more and any risks and significant issues related to or associated with them. The products and any risks and significant issues related to or associated with them. The products are not disclosed and therefore, prior to investing or transactions, go with a formation and products are not disclosed and therefore, prior to investing or subarates and any risks and significant issues related to or ass